

Hawai'i Convention Center 1801 Kalākaua Avenue, Honolulu, Hawai'i 96815 kelepona tel 808 973 2255 kelepa'i fax 808 973 2253

kelepa'i fax 808 973 2253 kahua pa'a web hawaiitourismauthority.org David Y. Ige Governor

John De Fries

President and Chief Executive Officer

#### KA HĀLĀWAI KŪMAU O NĀ KŌMIKE MOʻOHELU KĀLĀ, ʻOIHANA KĀLĀ, A ME KA HALE ʻAHA KEʻENA KULEANA HOʻOKIPA O HAWAIʻI

#### BUDGET, FINANCE, AND CONVENTION CENTER STANDING COMMITTEE MEETING HAWAI'I TOURISM AUTHORITY

Po'alua, 28 o lune, 2022, 9:30 kak. Tuesday, June 28, 2022 at 9:30 a.m.

> HĀLĀWAI KIKOHO'E VIRTUAL MEETING

Hiki i ka lehulehu ke hālāwai pū ma o ka ZOOM. Webinar will be live streaming via ZOOM.

E kāinoa mua no kēia hālāwai: Register in advance for this webinar:

https://bit.ly/June2022BFCCMeeting

Ma hope o ke kāinoa 'ana, e ho'ouna 'ia ka leka uila hō'oia iā 'oe me ka 'ikepili ho'oku'i hālāwai. After registering, you will receive a confirmation email containing information about joining the webinar.

#### Papa Kumumanaʻo AGENDA

- 1. Ho'omaka A Pule
  Call to Order and Opening Protocol
- 2. E Mālama 'la Ana Ke Kikolā I Hiki Ke Ho'olauna 'la Nā Lālā Papa Luna Ho'okele A Me Nā Kānaka 'Ē A'e E Komo Pū Ana Ma Ka Hālāwai
  Roll Call to Announce Name of Participating Board Members and to Identify Who Else is Present with Board Member if Location is Nonpublic
- 3. 'Āpono I Ka Mo'o'ōlelo Hālāwai Mai Ka Hālāwai Kōmike o Mei 24, 2022
  Approval of the Minutes of the May 24, 2022 Committee Meeting



Hawai'i Convention Center 1801 Kalākaua Avenue, Honolulu, Hawai'i 96815 kelepona tel 808 973 2255 kelepa'i fax 808 973 2253

kahua pa'a web hawaiitourismauthority.org

David Y. Ige Governor

John De Fries

President and Chief Executive Officer

4. Ka Hō'ike'ike, Ke Kūkākūkā, A Me Ka Hana Ma Ka Palapala Hō'ike Waiwai A Ke Kikowaena Hālāwai o Hawai'i No Mei A Me Ka Nū Hou Ma Kā Ke Kikowaena Hālāwai o Hawai'i Papahana CIP He 6-Makahiki Ka Lō'ihi Presentation, Discussion, and Action on the Hawai'i Convention Center's May Financial Report and Update on the Hawai'i Convention Center's 6-Year CIP Plan

- 5. Ke Kūkākūkā A Me Ka Hana Pili I Ka Hoʻokumu ʻAna I Hui Hoʻokoloko Moʻohelu Kālā I ʻĀpono ʻla Me Ka Manaʻo E Hoʻomōhala ʻla Ka Moʻohelu Kālā No Ka Makahiki ʻAuhau 2023 No HTA
  - Presentation and Discussion on Recommended Changes to the HTA Fiscal Year 2023 Draft Budget
- Ka Hō'ike, Ke Kūkākūkā, A Me Ka Hana Ma Kā Ke Kikowaena Hālāwai Mo'ohelu Kālā No Ka Makahiki 'Auhau 2023
   Presentation, Discussion, and Action on the Convention Center's Fiscal Year 2023
   Budget
- 7. *Hoʻokuʻu* Adjournment

Kono 'ia ka lehulehu e nānā mai i ka hālāwai a ho'ouna mai i ka 'ōlelo hō'ike kākau 'ia no kēlā me kēia kumuhana i helu 'ia ma ka papa kumumana'o. Hiki ke ho'ouna mai i nā 'ōlelo hō'ike kākau 'ia ma mua o ka hālāwai iā carole@gohta.net. Inā pono ke kōkua ma muli o kekahi kīnānā, e ho'omaopopo aku iā Carole Hagihara-Loo (973-2289 a i 'ole carole@gohta.net), he 'ekolu lā ma mua o ka hālāwai ka lohi loa.

Members of the public are invited to view the public meeting and provide written testimony on any agenda item. Written testimony may be submitted prior to the meeting to the HTA by email to <a href="mailto:carole@gohta.net">carole@gohta.net</a> or by postal mail to the Hawai'i Tourism Authority, 1801 Kalākaua Avenue, Honolulu, HI 96815 - Attn: Carole Hagihara-Loo. Any person requiring an auxiliary aid/service or other accommodation due to a disability, please contact Carole Hagihara-Loo (808-973-2289 or <a href="mailto:carole@gohta.net">carole@gohta.net</a>) no later than 3 days prior to the meeting so arrangements can be made.

E like nō me ka 'ōlelo a ke Kānāwai 220, e mālama ana ke Ke'ena Kuleana Ho'okipa o Hawai'i i kekahi wahi e hiki ai ka po'e o ka lehulehu ke noho a komo pū ma nā hālāwai ma o ka ho'ohana 'ana i ka 'enehana pāpaho (ICT). Aia ana kēia 'enehana pāpaho ma ka papahele mua o ka lumi ho'okipa i mua o ke Ke'ena Kuleana Ho'okipa o Hawai'i ma ka Hale 'Aha. 'O 1801 Kalakaua Avenue, Honolulu, Hawaii, 96815 ka helu wahi.

In accordance with Act 220, the Hawaii Tourism Authority will establish a remote viewing area for members of the public and board members to view and participate in meetings held using interactive conference technology (ICT). The ICT audiovisual connection will be located on the 1st Floor in the Lobby area fronting the Hawaii Tourism Authority at the Hawaii Convention Center at 1801 Kalakaua Avenue, Honolulu, Hawaii, 96815.

#### Approval of Minutes of the May 24, 2022 Budget, Finance, and Convention Center Standing Committee Meeting



Hawai'i Convention Center 1801 Kalākaua Avenue, Honolulu, Hawai'i 96815

**kelepona** tel 808 973 2255 **kelepa'i** fax 808 973 2253

kahua pa'a web hawaiitourismauthority.org

David Y. Ige Governor

**John De Fries** 

President and Chief Executive Officer

## BUDGET, FINANCE, AND CONVENTION CENTER STANDING COMMITTEE MEETING HAWAI'I TOURISM AUTHORITY Tuesday, May 24, 2022, at 9:00 a.m.

#### **Virtual Meeting**

#### MINUTES OF THE BUDGET, FINANCE & CONVENTION CENTER STANDING COMMITTEE MEETING

MEMBERS PRESENT:	Micah Alameda, David Arakawa, Kyoko Kimura
MEMBER NOT PRESENT:	Kimi Yuen
HTA STAFF PRESENT:	John De Fries, Keith Regan, Kalani Kaʻanāʻanā, Marc Togashi, Maka Casson- Fisher
GUESTS:	Representative Richard Onishi, Teri Orton, Mari Tait
LEGAL COUNSEL:	Gregg Kinkley

#### 1. Call to Order and Opening Protocol

Mr. Casson-Fisher did the opening protocol. Chair Rafter called the meeting to order at 9:04 a.m.

2. Roll Call to Announce Name of Participating Board Members and to Identify Who Else is Present with Board Member if Location is Nonpublic

Mr. Regan did the roll call. Everyone confirmed attendance and that they were alone, except for Mr. Alameda, who had his sister and son in the house, and Ms. Kimura, who had Mr. Glenn Yamasaki Kimura in the house.

#### 3. Approval of the Minutes of the April 26, 2022, Committee Meeting

Chair Rafter asked for a motion to approve the minutes. Mr. Alameda made a motion and Ms. Kimura seconded. Mr. Regan did the roll call, and the motion passed unanimously. Mr. Regan said nine voting Board members were in attendance and moved them over to the panelist side as per Chair Rafter's request. Mr. Ching and Mr. Kam joined on the panelist side. Chair Rafter recognized that Rep. Onishi was on the call.

#### 4. Presentation, Discussion, and Action on the Hawai'i Tourism Authority's April Financial Report

Mr. Togashi presented the April 2022 Financials. He said the financial packets have details of HTA's financial position and related transactions covered across multiple documents, including balance sheets, statements of revenue and expenditures, budget statement summary, budget detail, budget reallocations, and an executive summary capturing all, as of April 2022.

Mr. Togashi reported on the budget statement summary on page 48 of the meeting packet. There are four main funds, represented by the four quadrants. They anticipate the release of \$60 million in ARPA funds, of which \$44.2 million has already been released by BNF for availability and reported onto the financials. Over a series of meetings, the Board approved the fiscal year 2022 (FY2022) budget of \$48,850,000 through April, of which \$37.2 million has been encumbered. Approximately \$11.2 million of the budget has not been approved yet, including \$10.7 million that has been deferred and \$450,000 that is to be reprogrammed.

In April 2022, the primary activity is reporting encumbrances related to \$1 million for the rebranding of the Hawaiian Islands, \$250,000 for a creative agency, and almost \$100,000 for branding memberships and use \$75,000 for planning tools and assessments. In April 2022, BNF approved the re-classification of HTA's ARPA federal reporting categories, from negative economic impacts to revenue loss and replacement. There were no budget reallocations in April 2022. Budget reallocations for the year to date, as well as for the month, are included in the meeting packets under the budget reallocation summary on page 43.

Mr. Togashi spoke about the FY2022 activity for the Tourism Special Fund (TSF). Although the TSF sunset on January 1, 2022, the summary showed revenue receipts that came in before sunset. That may continue to see revenue such as interest and refunds until all prior encumbrances have been paid out. Through April 2022, HTA recorded \$293,000 in

miscellaneous revenue for this fund. He said for the ARPA Convention Center Federal Fund, a total of \$11 million had been released for BNF for the Convention Centers availability and approved by the Board for expenditure. This \$11 million will primarily be used toward funding significant repair and maintenance projects since there are already encumbered funds for the HCC FY2022 operations using FS 2021 TAT restart funds. They are currently working on drafting that contract to encumber those \$11 million of ARPA funds.

Mr. Togashi noted that in March 2022, the Board approved \$490,000 reallocation to fund necessary property insurance premiums for the HCC. As previously reported at the last Board meeting, they sought and received approval from BNF to extend the performance period for the use of \$11 million in ARPA funds, to June 2023. That was always the understanding with BNF that maintenance projects are longer in duration, take planning and procurement effort, and require more time.

Mr. Togashi reported that they received approval to provide ASM with the additional necessary time. He said for CCESF activity, for April 2022, they received the full \$11 million in CCESF TAT allocation and \$4.2 million in HCC and other revenue. At the March 2022 BFCC meeting, he recalled a slide he presented that showed the HCC's current sources of funding, the vehicles for expending those funds, the resulting types of expenditures, and its tie-in to the importance of the recently approved legislative request, which they are grateful for. For the financial position as of April 30, 2022, they have access to \$37.4 million in the Tourism Federal Fund, which represents a decrease of \$2.5 million from March 2022 due to disbursements related to operational and program expenditures. A summary of the funds released by BNF, compared with the amount of waterproof budget and related encumbrances, is in the meeting packet.

Item 3 of the Executive Summary provides a chronology of the budget's approval over six Board meetings. He spoke about the Tourism Special Fund (TSF). As of April 2022, they had \$38.5 million in cash investments, which represents an \$8 million decrease from March 2022. That was due to disbursements related to program expenses, including \$6.4 million in community program expenditures that include payments to support CEP and DMAP programs. He spoke about Mr. Arakawa mentioning earlier that they need to continue to show efforts in community programs. He pointed out that it is evident in the \$6 million payments he outlined. Mr. Togashi showed a slide with their downward trend of cash balance. He said it is consistent with the previous fiscal year, except they do not anticipate receiving an influx of funds as they did the last FY with the temporary activation of TAT distribution that came in June 2021. Of the \$38.5 million in cash, \$5 million is reserved as emergency funds, \$29.6 million is encumbered to contracts, and \$3.9 million is unencumbered. They anticipate that \$3.9 million of unencumbered funds will increase as they continue to see savings from certain encumbered

contracts, which are realized throughout the year. The TSF sunset on January 1, 2022, pursuant to Act 1 of the 2021 legislative special session, and left \$3.9 million available to return to the state's general fund, and the \$5 million in an emergency fund will remain as HTA's reserve. The \$3.9 that will be returned to the state general fund represents an almost \$1 million increase reported in the prior month. He highlighted that and said that \$900,000 of that increase related to encumbrances that they had disencumbered from Hawai'i Tourism Japan's 2021 contract, which were not spent. He said they had been asked to consider reducing market activity and have had numerous policy level discussions at the Board level on the amount they should be spending in the markets during the pandemic. The disencumbering of the \$900,000 is an example of staff and contractors working together to continuously monitor for appropriate investment levels, using discretion based on their understanding of the market, and adjusting spending as necessary to exercise prudence over their funds. Mr. Togashi said they are not just spending to spend.

\$11 million is available and budgeted for the ARPA Convention Center Federal Fund, primarily for maintenance and repair projects. CCESF has \$50.3 million in cash, representing a \$630,000 decrease from March 2022, primarily due to \$1.7 million in disbursements for Convention Center operations, which was partially offset by \$1.1 million in revenue receipts. Of that \$50 million, \$34.2 million is encumbered for contracts, which were initially encumbered at \$35.1 million. That represents funds they encumbered using FY2021 TAT restart funds and the CCESF reserves. The remaining \$16.1 million of unencumbered funds in the CCESF, including the \$11 million in TAT they received earlier in the year, includes the continued deposit of the HCC revenue and will primarily be stored as a recurring maintenance reserve for future deployment.

Mr. Togashi thanked the legislature for allowing them to deploy those much-needed funds for a similarly much-needed backlog of repair and maintenance projects they have at the Center.

At the beginning of the FY, the CCESF had reserves of \$870,000. They anticipate that balance to increase to approximately \$16.4 million by the end of the FY. That balance is currently \$16.1 million. The increase is due to a deposit of the HCC revenue and receiving the \$11 million in TAT. Of the \$16.4 million, approximately \$14 million is earmarked to support the 6-year repair maintenance plan.

Chair Rafter asked if there were any questions.

Mr. Atkins asked about the Center for Music and Dance, where they accrued \$6 million. He asked where that is accounted for.

Mr. Togashi said it is in item 19, in the footnote, mentioned that it was encumbered at the end of the FY2021 into the AEG ASM contract to help fund the Center for Music and Dance.

Ms. Kimura asked if the \$3.9 million going back to the general fund is going back at the end of June or December 2022.

Mr. Togashi said there is no specific timetable currently. Those funds will need to be called, but the funds are available when called. The number continues to grow as they realize savings and earn investment interest.

Chair Rafter asked how much of the \$3.9 million is of the HTJ savings. Mr. Togashi confirmed it was \$900,000.

There were no questions from the public or testimony.

Chair Rafter asked for a motion to recommend approval. Ms. Kimura made a motion and Mr. Alameda seconded. Mr. Regan did the roll call and the motion passed unanimously.

#### 5. Presentation, Discussion, and Action on the Hawai'i Convention Center's April Financial Report and Update on the Hawai'i Convention Center's 6-Year CIP Plan

Ms. Orton did the presentation. She said it was a busy month for the HCC. She budgeted for 11 events which materialized into 21. There was a significant increase in the attendees to the building. They had budgeted for 13,000 attendees, but actualized just over 40,000 attendees. One notable event was Kawaii Kon. They budgeted for 4,000 attendees, but 18,000 attendees showed up. There was a line outside the building for people to get in and to be checked for vaccination cards.

In April 2022, there were two sporting events - volleyball & basketball, and they were expecting a little over 2,300 attendees, but 11,000 attendees materialized. Kawaii Kon was budgeted to generate \$24,000 in revenue, and it came in seven times over \$170,000 plus or minus. There were record sales and concessions. Lots of people showed up and wanted to eat and drink. The event organizer was happy with the turnout.

The sporting events generated \$72,000. They were unsure of the attendance before it happened, but it was a great turnout. Since the fiscal year began in July 2022, they experienced 37 cancelations, about \$2.2 million in lost revenue, but are busy closing that gap. The forecast for the remainder of the year is looking up, \$638,800 better than they budgeted. The definite city-wides they have serviced in May 2022 have generated tax revenue for the state - about \$3,7 million, and visitors spent about \$32 million for the first three events they serviced in the fiscal year. On average, the total revenue is roughly \$41.4 million, and with the expenses added to that, the ROI is approximately \$3 for every dollar spent at the HCC to date.

She spoke about the recent events: MRS Spring Meeting 2022 (May 6-13) with 4,000 forecast attendees and the Hawai'i Baptist Academy Commencement (June 4) with 2,000 attendees. For May, around 7 to 9 commencements took place at the HCC back-to-back. Monet Exhibit, The Immersive Experience, is coming up on June 13 to July 31, estimating 100,000 attendees. The attendance forecast is doubling or tripling in some cases. Also upcoming are the Joy of Sake (June 24) and Hawai'i Active Senior Expo 2022 (June 25 to 26).

She listed the definite city-wide bookings for the remainder of the year. They just finished MRS Spring Meeting 2022 with 4,000 attendees. She showed the numbers that the events bring in. For May 2022, there were 18 events. She showed the slide for June 2022 with 17 events. For July 2022, they have 13 events. The next three months coming up are very busy. Staff has been working 15 days straight, with little time off.

She spoke about tentative local bookings for the next three months that they are trying to make definite. Most of the list is now definite bookings. She highlighted some advertisement drops and pick-ups, letting everyone know that the HCC is open.

Ms. Orton asked if there were any questions.

Chair Rafter asked where the attendees for Kawaii Kon came from. She said she could get the breakdown, but it was primarily locals, mainly from the island of O'ahu. There were some visitors from neighbor islands. When Asia opens up, they will get Japanese visitors.

Ms. Kimura asked how they handled the parking with all the attendance. Ms. Orton said Ala Moana shopping center had hired someone to manage parking for offsite events to use the parking space. They have an app that can be downloaded to arrange parking. Six hundred stalls were stanchioned off on the lower parking of the garage. They give out flyers with scanning codes for the app. There is hourly, half-day, and full-day rates available. This partnership works well for them as it is right across the street from the HCC.

Ms. Orton turned the floor to Ms. Tait for an update on the repair and maintenance at the HCC.

Ms. Tait said they issued an RFQ RFP for PM and construction management services for construction projects at the HCC. They are new projects. They want to be transparent in the companies they will be using. They are busy with the bidding process to open up for other companies to bid on. They will be issuing the RFP for the kitchen hood control panel and the fire suppression project in the next few weeks. They are targeting the ARPA projects moving through the 6-year plan. They are finishing up the RFP for the chiller replacement and have hired a consultant to provide guidelines for the new system to address. The chill water pipe is also in the pipeline. She highlighted the ARPA-funded projects. She said some of the items on

the list would be assigned to the new project management company - the parapet roof repairs and the stairwell 5 & 6 repairs, which will be included in the temporary rooftop repair. She spoke about the HCC-managed projects - wallpaper replacement and the airwall repairs.

She showed a list of completed projectsz: leak repairs, and chiller repairs. She spoke about the trellis project with the challenges due to COVID. Many of the challenges were also related to ship-in materials from the mainland, but she said the trellis project is complete. They are fine-tuning the controls of the louvers and the lighting. They had a demo a few weeks back, and she shared some pictures. The louvers are located on three floors - the third-floor meeting room, the fourth floor rooftop and the parking level. With varied degrees, the louvers can go from full closure to full opening. The lighting has a range of colors. They selected 14 different colors. There will also be custom colors and designs based on what the event may need. With each color, they are working on varying degrees of dimming. This is all controlled by an app. Event managers will be using their cellphones to control these settings as needed. The first event where they will be using the colors on the rooftop is on Saturday, for the Nā Kūpuna Nights event.

There were no questions or testimony from the audience.

Chair Rafter asked for a motion to recommend approval to the full Board. Ms. Kimura made a motion, and Mr. Arakawa seconded. Mr. Regan did the roll call, and the motion passed unanimously.

#### 6. Presentation, Discussion, and Action on Proposal to Reallocate \$225,000 from BLI 702 (Community Product Capacity Building) to BLI 014 (Pono Travel Tips)

Mr. Ka'anā'anā said they have been trying to reach visitors, and a significant touch point they identified is the airports. He said two pieces are important. First, HVCB has the current campaign running in the airports, launched April 18, and runs until the end of June 2022, when the HVCB contract ends. From June 2022, HTA will pick up the contracts with the two airport advertisement companies. There is one for all the neighbor island airports and one for Honolulu. The budget reallocation request would allow HTA to run those airport messages on the digital and fabric displays from June 2022 through June 2023. The vendors will present the locations at the Board Meeting. In preparation for the presentation and approval for the total budget of \$400,000 for airport advertising, it is to place all the messaging at the airports.

There were no questions or testimony from the public.

Chair Rafter asked for a motion. Ms. Kimura made a motion, and Mr. Atkins seconded. Mr. Regan did the roll call, and the motion passed unanimously.

#### 7. Presentation, Discussion, and Action on Proposal to Reallocate \$106,000 from BLI 702 (Community Product Capacity Building) to BLI 102 (Hawai'i Tourism Summit)

Mr. Ka'anā'anā said they hosted several updates and events to keep the communication and outreach with the community and other stakeholders in the past. They are planning for an inperson HTA conference, the Fall Tourism update. The attention is on November 1 and November 2, 2022, and they will host the HTA conference in the fall of 2022 at the HCC. When they budgeted for this line item initially, they were not sure if they would be able to return to in-person. The cost has increased, so the reallocation request supports the return of these inperson events. He noted that the week before the public session is also the internal GMT meeting when all the GMTs come in person and meet with everyone.

Chair Rafter said the events are well attended by all industry members.

Ms. Kimura asked what the original budget was. Mr. Ka'anā'anā said it was \$125,000.

There were no questions or testimony from the attendees. Mr. Arakawa made a motion to recommend the approval of the reallocation, and Mr. Alameda seconded. Mr. Regan did the roll call, and the motion passed unanimously.

#### 8. Presentation, Discussion, and Action on the Revised Fiscal Year Budget Process

Mr. Regan said they have a new process HTA needs to follow, which involves a lot of communication with the legislature regarding HTA's budget. They looked at the schedule to see how they could align with the legislative process to ensure the budget that is put forth is formally adopted and approved by the Board through a process. Included in the meeting packet is a revision of the Budget Process. He showed the slide with the process that starts in April 2022 and ends in July 2023. He recognized that they are in the process where they are working with the Board to go through what has been approved by the legislature and to incorporate it into HTA's official fiscal year budget. It will be the FY2023 budget they will be working on. He said the process the team worked on, is lining up well with the overall legislative process. He asked for the chair to adopt the process to have it as a formal path forward as it relates to HTA's development of the fiscal year budgets.

Chair Rafter asked if they had to approve the new budget by July 1, 2022. Mr. Regan confirmed that as correct. He said HTA would get the budget instructions from the governor's office or budget and finance and/or DBEDT around October or November 2022. He said they want their version approved by the Board in August or September 2022, understanding that it is a preliminary draft as they might have to make adjustments.

Ms. Kimura asked if they must recommend approval to the Board, or if the BFCC committee can adopt the process. Mr. Regan said it would be great if the Board could adopt the process, which is the recommendation.

Ms. Kimura made a motion to recommend to the Board the approval of the Budget Process. Mr. Alameda seconded. Mr. Regan did the roll call, and the motion passed unanimously.

#### 9. Presentation and Discussion on the HTA's Fiscal Year 2023 Draft Budget

Mr. Regan said the team worked hard to get the proposal for the fiscal year 2023 (FY2023) budget. Everyone received a copy. He said the intention is to accept it as being introduced to the committee, and requests the Board accepts the introduction, not approval of the budget, with the intent that it will go back to the BFCC in June 2022, with questions about the draft. The Board will make the final approval of the FY2023 in the June 2022 meeting.

Mr. Kinkley said there is no action to be taken, but it is important that in the BOD, there is an agenda item that says the Board is ready to accept the introduction.

Chair Rafter said Board members would be meeting in groups of two to go through the budget.

Mr. Arakawa asked if they recommend initiating the Budget Process, starting with the document based on the draft proposal that has been submitted. Mr. Arakawa made a motion to initiate the Budget Process for 2023, starting with introducing the proposed budget as described by Mr. Regan. Mr. Atkins seconded. Mr. Regan did the roll call and the motion passed unanimously.

10. Economic Development Administration FY 2021 American Rescue Plan Act Travel, Tourism, and Outdoor Recreation Grant Assigned to the Hawai'i Tourism Authority by Governor Ige

Mr. Regan said that in August 2021, the Economic Development Administration (EDA) had a grant opportunity for the state of Hawai'i that related to tourism and outdoor recreation. HTA felt it was a great opportunity for them to consider getting involved. Gov. Ige assigned the project to HTA and communicated that with the EDA. Moving forward, there were discussions between all the departments, so it took some time to put the pieces together with the funding opportunity. They were informed that since it involves outdoor recreation, the DLNR will participate in the process, and a portion of the funding would be to support projects and programs that align with the funding opportunity. The HTA will be working closely with the EDA. Mr. Regan, Ms. Anderson, and Mr. Togashi have been working directly with EDA and the HTA team, including Mr. Ka'anā'anā and Mr. Masuda, first deputy director from DLNR. The meeting is the grant administration plan that they have all been putting together. They are asking that the BFCC approve the grant administration plan as presented so that it can be transmitted to the EDA, and then move forward with the projects included in the process. Mr. Regan spoke about the slide showing the grant information.

Total funding for the grant is a little more than \$14 million. There are specific requirements on how the funding can be used. Projects that would support the economic recovery of the travel, tourism, and outdoor recreation sectors include tourism marketing and promotion campaigns, workforce training, economic development planning, and coordination, technical assistance projects to assist regional economies to recover, upgrades/retrofits to existing travel, tourism, and outdoor recreation, infrastructure, infrastructure projects that lead to long-term increases in tourist activity, and their uses to support the travel, tourism, and outdoor recreation industries.

Mr. Regan noted that the other uses category requires an extensive amount of work and communication with the EDA to ensure what is outside the specific uses, is acceptable to the EDA. What is presented in the grant administration plan does not involve other uses to support travel, tourism and outdoor recreation. He felt it best to align the HTA with the specific eligible uses that were included in the NOFO.

Mr. Regan spoke about HTA's side of the grant. HTA is requesting to allocate a significant portion of the funds towards the Tourism Recovery Branding and Education Campaign. He asked if Mr. Ka'anā'anā wanted to share insights on how the funds will be utilized to support the activity approved through the EDA grant.

Mr. Ka'anā'anā reiterated that there were requirements and measures of success that the EDA outlined. He said the best course of action and recommendation to the committee is that the \$4 million should be allocated to HTA's Branding campaigns, \$3,250,000 would be for paid media campaigns, and \$750,000 would be for co-op programs and various wholesalers. He

noted that in the FY2023 budget, they proposed that the allocation for markets is there, which can help bolster and support those amounts.

Mr. Arakawa asked Mr. Ka'anā'anā if the Branding Committee had spoken about the program before. Mr. Ka'anā'anā said it is the first step and the first committee.

Mr. Regan spoke about another project, the Urban Trail. This is a trail where people can go from one historical site to another in downtown Honolulu. They felt this would be a great opportunity for visitors and residents to have an experience learning about the history of Honolulu and Hawai'i and interact and engage with businesses along the route. There is an opportunity to learn, support local businesses, and get exercise on the trail. With technology, people could incorporate augmented reality into the experience. HTA would intend to contract a vendor that would be able to build this, and they are asking \$750,000 to support the design implementation rollout of the trail experience.

Mr. Atkins asked if it would need to go out to RFP and Mr. Regan confirmed that as correct. He said there are innovative people in their community that could help. Mr. Regan said there could also be physical aspects to the project, like trail markers placed in different areas with QR codes. Although everyone does not have a cell phone, they may still be able to read a sign describing the part of the trail. It will also encourage businesses to be open for visitors along the trail.

Ms. Kimura asked how much was available in total. Mr. Regan confirmed that there is \$14 million. \$7 million is going to DLNR, and the balance is going to HTA projects.

Ms. Anderson spoke about the Community Tourism Collaborative project for the EDA. The purpose is to provide capacity-building technical assistance to communities interested in stewardship, destination management, or tourism project development. The second area is tourism product development, working with communities seeking to steward lands, provide them training and resources, or work with communities to develop strategies to shape the type of tourism they want for their communities. An example is Agriculture tourism. It provides building skills, provides for better resident visitor interaction, and creates new products for the destination.

Mr. Regan spoke about the DLNR projects that align with the DMAPs. He said every one of the proposals ties into one or multiple actions or sub-actions within the DMAP. He spoke about an exciting proposal that dealt with the development and restoration of the Waikīkī snorkel trail. In addition, managing the grant will require resources that HTA generally does not have, so part of the grant includes utilizing the funds to bring those resources on board. This is so that HTA complies with the EDA's requirements for using the federal funds. There is a lot of reporting

involved in the projects. He said there is sufficient time to complete the projects, and they need to be completed by May 2027. HTA's goal is to get the projects completed as quickly as possible. The monies will only be available until December 2026.

Mr. Atkins said two projects in Kaua'i stood out to him. He asked if they could expedite some of the trails they are busy with because the areas that are not improved are dangerous. Mr. Regan said the goal is to work closely with DLNR to get projects done soonest. He agreed that some need to move quicker than others. Once there is approval and acceptance by the committee and the Board, they can submit it formally to EDA and get through everything soonest. Mr. Atkins said it would be helpful to get updates every six months so that the community can be aware of the progress. Mr. Atkins commended everyone on their hard work. Mr. Regan praised the team for their work and thanked Mr. Atkins for his comment. He said Ms. Anderson has played a significant role in the EDA grant. He said his intent is to keep the Board updated. He said they will show the EDA that HTA are capable to make this a success.

Mr. Atkins said it also bodes well as why they came up with the four pillars, which will fit into their five-year plan. Chair Rafter left the call, and acting Chair Atkins took over.

Ms. Kimura asked if each proposed program goes out for the RFP and Mr. Regan said the partnerships HTA has with state agencies, through procurement laws, there is an exemption for that, so they will not have to procure, e.g., the DLNR relationships that they have, but for the others, the intent is to procure through 103D. That is something he had to inform the EDA of during the initial phases of the process.

Mr. Arakawa asked if there would be a committee monitoring the funds, programs, and progress. Mr. Regan said he would like to keep the updates in the BFCC because it is approving the grant administration plan so that they can provide updates to the other committees, as per his recommendation.

Acting Chair Atkins said they should have presentations on the progress going forward. Acting Chair Atkins asked for a motion to recommend approval. Mr. Arakawa motioned to recommend approval of the grant administration plan as presented. Mr. Alameda seconded. There were no questions from the community. Mr. Regan did the roll call, and the motion passed unanimously.

#### 11. Adjournment

Mr. Alameda made a motion to adjourn, and acting Chair Atkins seconded. The motion passed unanimously. Mr. Regan concluded the meeting. Acting Chair Atkins adjourned the meeting at 10:38 a.m.

Respectfully submitted,

Sheillane Reyes

Recorder

Presentation, Discussion and Action on the Hawai'i Convention Center's May Financial Report and Update on the Hawai'i Convention Center's 6-Year CIP Plan

#### Hawai'i Convention Center



Update for May 2022

For (June 28, 2022 meeting)

## **Financial Update**

	May FYTD Actual	FY 2022 Reforecast	FY 2022 Budget	Variance	CY 2019 Actual
Contracted Room Nights	17,577	17,577	31,181*	(13,604)	132,104
Facility Occupancy	28%	28%	20%	8%	32%
Facility Number of Events	195	213	100	113	238
Facility Gross Revenue	\$6,289,800	\$7,012,600	\$7,701,500	(\$688,900)	\$16,866,900
Facility Gross Expenses	\$10,376,500	\$11,825,200	\$13,218,900	\$1,393,700	\$17,649,200
Facility Net Loss	(\$4,086,700)	(\$4,812,600)	(\$5,517,400)	\$704,800	(\$782,300)
Local S&M Gross Expenses	(\$441,100)	(\$510,400)	(\$533,000)	\$22,600	(\$5,315,000)
HCC Net Loss	(\$4,527,800)	(\$5,323,000)	(\$6,050,400)	\$727,400	(\$6,097,300)

## **Definite Citywides May 2022 FYTD**

Start Date	End Date	Event Name	Actual Attendance	EEI Value	Tax Generation
01/06/22	01/08/22	2022 IDQ Expo (C)	1,450	\$13,429,710	\$1,571,276
1/15/22		TransPacific Volleyball Championships 2022	9,567	\$9,219,415	\$1,078,671
03/22/22		Association for Asian Studies (AAS) Annual Convention 2022	2,200	\$9,541,778	\$1,116,388
05/06/22	05/13/22	MRS Spring Meeting 2022	4,378	\$26,579,965	\$3,109,856
		Total	17,217	\$58,770,868	\$6,876,191

#### **ROI-May 2022-FYTD**

HCC Revenue + State Revenue + Tax Revenue = \$65.9M

HCC Expense + HVCB MCI Expense = \$15.7M

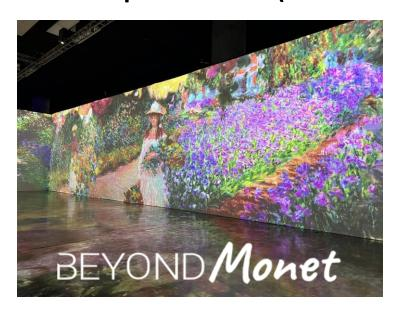
ROI = For every dollar spent,

\$4.19 returned to the State

#### Recent Events @ Hawai'i Convention Center

- Monet: The Immersive Experience (June 13-July 31), 100,000 forecast attendees (ongoing)
- The Joy of Sake (June 24), 1,000 attendees
- Hawaii's Active Senior Expo 2022 (June 25-26), 11,000 attendees







## **Upcoming Local/Citywide Events**

- Pacific Rim Championship 2022, (July 1-3), 1,600 attendees (CW/Sports)
- Goldschmidt Conference 2022, (July 10-15), 2,500 attendees
   (CW)



Tournament & Poly Fest (July 21-23), 6,000

GOLDSCHMIDT®
Hawai'i 2022



#### **Definite Citywide Bookings for Remainder CY2022**

Start Date	End Date	Event Name	Forecast Attendance	EEI Value	Tax Generation
07/01/22	07/03/22	Pacific Rim Championship 2022 (Jam on It)	1,600	\$5,048,727	\$590,701
07/10/22		Goldschmidt Conference 2022	2,500		\$2,154,234
10/19/22		2022 Applied Superconductivity  Conference	1,800	\$11,960,948	\$1,399,435
11/07/22	11/16/22	2022 AMA Interim Meeting of the House of Delegates (C)	3,500	\$23,728,741	\$2,776,263
		Total	9,400	\$53,867,598	\$6,920,633

## **Definite Local Bookings for next 3 months**

			June 2022	
	Start Date	End Date	Description	Forecast Attendance
1	06/02/22	06/02/22	"Growing Up Local" Filming	15
2	06/04/22	06/04/22	Hawaii Baptist Academy Commencement	2,000
3	06/04/22	06/05/22	Punahou School Project Grad	400
4	06/04/22	06/04/22	WSB Trainer's Academy	450
5	06/06/22	06/10/22	SOH DOT Hawaiian Cultural Training	350
6	06/11/22	06/11/22	World Wide Dreambuilders Regional Rally	1,300
7	06/11/22	06/11/22	HMSA Kaimana Awards & Scholarship Luncheon	85
8	06/13/22	07/31/22	Monet: The Immersive Experience	100,000
9	06/14/22	06/15/22	AVID 2022	1,000
10	06/17/22	06/17/22	Honolulu Board of REALTORS General Membership Meeting	700
11	06/18/22	06/18/22	Jacinta and Jewel's Wedding	250
12	06/23/22	06/23/22	TKC 3RD STAGE AWARD TRIP	430
13	06/23/22	06/23/22	Dr. Richard Kelley - Celebration of Life	300
14	06/24/22	06/24/22	The Joy of Sake	1,000
15	06/24/22	06/25/22	Papa 'Ahu'ula	20
16	06/25/22	06/26/22	Hawaii's Active Senior Expo 2022	11,000
17	06/26/22	06/26/22	Na Kupuna Nights	400
18	06/28/22	06/30/22	2022 EWC International Media and EWC/EWCA International Conference	400

#### Cont...

#### Definite Local Bookings for next 3 months

			July 2022	
	Start Date	End Date	Description	Forecast Attendance
1	07/09/22	07/09/22	PFA Hawaii	425
2	07/09/22	07/09/22	Celebration of Life - Aunty Betty Jenkins	300
3	07/09/22	07/09/22	Leaders Forum	0
4	07/17/22	07/25/22	Hawaii Youth Symphony's Pacific Music Institute	250
5	07/19/22	07/19/22	2022 Educational Leadership Institute Conference	1,200
6	07/20/22	07/20/22	Tsuruda Organizational Open	350
7	07/20/22	07/20/22	Yadao Organizational Open	250
8	07/21/22	07/23/22	5-0 Volleyball Tournament & Poly Fest	6,000
9	07/21/22	07/24/22	American Youth Soccer Organization Section 7 Expo	200
10	07/23/22	07/23/22	Ma'ohi Nui - 20th Anniversary	2,500
11	07/25/22	07/26/22	Driver Education Classes	200
12	07/26/22	07/27/22	Hawaii State Judiciary Bar Exams	250
13	07/28/22	07/28/22	Merrill Lynch - Beyond Monet Reception	100
14	07/28/22	07/28/22	Hawaii Innovation Cloud Summit	200
15	07/30/22	07/30/22	Mrs. Philippines World	300
16	07/31/22	07/31/22	Na Kupuna Nights	400

#### Cont...

#### Definite Local Bookings for next 3 months

			August 2022	
	Start Date	<b>End Date</b>	Description	Forecast Attendance
1	08/03/22	08/03/22	Self Mastery – Playing to Win with Matt De La Cruz	450
2	08/04/22	08/05/22	Indo-Pacific Maritime Security Exchange	300
3	08/06/22	08/06/22	USAV Member Management Meeting	60
4	08/06/22	08/06/22	Tonga High School 75th Anniversary Ball	500
5	08/08/22	04/14/23	Conservation and Resources Enforcement Academy Program	50
6	08/10/22	08/10/22	Second Look Meeting	1,400
7	08/12/22	08/12/22	Lopez/Lee Wedding	150
8	08/12/22	08/13/22	Office on Language Access - Basic Orientation Workshop	100
9	08/13/22	08/13/22	Hawaii Home Buyers & Remodeling Expo 2022	1,000
10	08/13/22	08/13/22	HPH Summer Student Research Program - Scientific Presentation	100
11	08/17/22	08/17/22	2022 RNDC USA Holiday Tradeshow	900
12	08/19/22	08/20/22	2022 HSTA Summer Leadership Conference	400
13	08/20/22	08/20/22	Hawaii Stars Presents - After the Point	1,500
14	08/20/22	08/20/22	2nd Annual Hawaii Elite Basketball Showcase	500
15	08/25/22	08/26/22	Storm Water Quality Workshops	400
16	08/26/22	08/27/22	Collegiate Volleyball Tournament	500
17	08/27/22	09/01/22	International Society of Neurochemistry-APSN 2022 Meeting	400
18	08/27/22	08/27/22	NALC Branch 860 Retirement Party	220
19	08/31/22	09/15/22	US National Sake Appraisal	50

# Repair and Maintenance Projects Update

#### Theatre #310 – New Carpet

**BEFORE**: Original carpet worn, backing separating from fibers, caused folds on surface and created safety hazard.




**AFTER**: Installed new carpet tiles on main level, provides flexibility in replacement and maintenance.



## Theatre #310 – New Carpet




#### Theatre #310 – New Carpet






## Rooftop Terrace Planter Upgrade





## Rooftop Terrace Planter Upgrade







## Tentative Local Bookings for Next 3 Months

Start Date	End Date	Event Name	Forecast Attendance
08/03/22	08/07/22	ANG Regional Yellow Ribbon Event	400
08/22/22	09/02/22	NAVFAC Pacific Meeting	160
08/27/22	08/27/22	Na Kupuna Nights	400
08/27/22	08/27/22	Destiny MMA	1,000
09/25/22	09/25/22	Na Kupuna Nights	400

## **Financial Update**

	May FYTD Actual	FY 2022 Reforecast	FY 2022 Budget	Variance	CY 2019 Actual
Contracted Room Nights	17,577	17,577	31,181*	(13,604)	132,104
Facility Occupancy	28%	28%	20%	8%	32%
Facility Number of Events	195	213	100	113	238
Facility Gross Revenue	\$6,289,800	\$7,012,600	\$7,701,500	(\$688,900)	\$16,866,900
Facility Gross Expenses	\$10,376,500	\$11,825,200	\$13,218,900	\$1,393,700	\$17,649,200
Facility Net Loss	(\$4,086,700)	(\$4,812,600)	(\$5,517,400)	\$704,800	(\$782,300)
Local S&M Gross Expenses	(\$441,100)	(\$510,400)	(\$533,000)	\$22,600	(\$5,315,000)
HCC Net Loss	(\$4,527,800)	(\$5,323,000)	(\$6,050,400)	\$727,400	(\$6,097,300)
<b>HVCB MCI Expenses**</b>	(\$4,904,200)	(\$5,350,500)	(\$5,350,500)	\$0	\$0
<b>HCC Net Loss + HVCB MCI</b>	(\$9,432,000)	(\$10,673,500)	(\$11,400,900)	\$727,400	(\$6,097,300)

### Hawai'i Convention Center

- Impact to HCC in FY22, cancellations and lost revenue impact
  - 2 associations \$238k in lost revenue, 30,806 lost room nights
  - 3 city-wide corporate event \$373k in lost revenue, 3,830 lost room nights (Best Western moved to 2023, 7,110 room nights)
  - 32 local events \$1.65M in lost revenue
- Positive note, business on the books in remainder of FY22 (thru June 30, 2022)
  - 35 Definite events
  - 1 First Option event

As of March 25<sup>th</sup>, all restrictions lifted (staff mask mandate in place until April 1<sup>st</sup>)

# Presentation, Discussion and Action on Changes to the HTA Fiscal Year 2023 Draft Budget

Program Code	Budget Category	Program Title	FY2	DRIGINAL 2023 - Draft Budget		CHANGE	CURRENT FY2023 - Draft Budget	Comments
717	Perpetuating Hawaiian Culture	Monthly Music Series	\$	-	\$	150,000.00	\$150,000	Feedback from staff's discussons with Board members included a desire to bring back funding for this program.  Sourced from funds that became available by reducing amounts previously budgeted for HTA staff fringe benefits.
Subtotal	Hawaiian Culture				\$	150,000.00		
731	Community	Community-Based Tourism - Oahu	\$	250,000	\$	60,000.00	\$310,000	Moved \$40,000 from CBT Oahu to CBT Maui County to fund
732	Community	Community-Based Tourism - Maui County	\$	250,000	\$	140,000.00	\$390,000	additional appropriate NASIA Is in DAADA Alas in agreed from disc
733	Community	Community-Based Tourism - Hawaii Island	\$	150,000	\$	100,000.00	\$250,000	additional support for Molokai DMAPs. Also increased funding
734	Community	Community-Based Tourism - Kauai	\$	150,000	\$	100,000.00	\$250,000	for all CBT programs. See above explanation regarding sourcing funds from amounts previously budgeted for fringe.
Subtotal	Community				\$	400,000.00		
322	Branding	Canada	\$	750,000	\$	50,000.00	\$800,000	Staff recommends reducing the proposed budget for the China
324	Branding	Korea	\$	500,000	\$	130,000.00	\$630,000	MMA and increasing funding for Canada, Korea and Oceania
325	Branding	Oceania	\$	750,000	\$	200,000.00	\$950,000	-
329	Branding	China	\$	500,000	\$	(380,000.00)	\$120,000	MMAs.
Subtotal	Branding				\$	-		
603	Safety and Security	Lifeguard Program	\$	-	\$	200,000.00	\$200,000	Staff recommends restoring funding for this program as a result of discussions in our meetings with Board members. See above explanation regarding sourcing funds from amounts previously budgeted for fringe.
Subtotal	Safety and				\$	200,000.00		
101	Administrative	Community-Industry Outreach & Public Relations Services	\$	200,000	\$	150,000.00	\$350,000	Staff recommends increasing funds to support messaging and other communications program needs. See above explanation regarding sourcing funds from amounts previously budgeted for fringe.
Subtotal	Administrative				\$	150,000.00		
931	Payroll	State Employees Fringe	\$	1,010,340	\$ (	(1,010,340.00)	\$0	Based on our discussions with B&F, we do not need to budget for fringe.
TBD-5	·	State Employee Salaries - All	\$	2,523,577	\$	110,340.00	\$2,633,917	Additional funds required for payroll. See above explanation regarding sourcing funds from amounts previously budgeted for fringe.
	Payroll				\$	(900,000.00)		
Total						\$0		

(June 22 2022 400pm)

Program Code	Budget Category	Program Title	FY2022 Budget (a/o May 31, 2022; see Note 2)	FY2023 - Draft Budget	Strat Plan Pillar	HRS Reference	DMAP Impl Initiative	Description	Past Performance & Data	Expected Future Benefits	Notes (includes examples of projects)	Staff Lead
201	Perpetuating Hawaiian Culture	Kūkulu Ola: Living Hawaiian Cultural Program	\$1,750,000	\$1,500,000	2	§201B-3(20) §201B- 7(b)(5)(C)	YES	Support for community initiated projects that preserve the Native Hawaiian culture into the future. Funding will be awarded through an RFP process to support community projects that align with the HTA Strategic Plan to support long term cultural preservation efforts that enhance, strengthen, and perpetuate Hawaiian culture.	Total Amount Requested: \$5,243,465.75 Total Funds Available: \$1,575,000.00 Hawai'i County: 4 funded; \$267,000.00	Support of community initiated programs identified in the DMAPs as well as those programmatic actions called for in the HTA strategic plan. These programs should support the perpetuation of Hawaiian cultural knowledge, assets and world view. These programs should also work to bridge Hawaiian community with the visitor industry.	Hawai'i Community Foundation (HCF) to Administer 2021 Kūkulu Ola (KO) & Aloha 'Āina (AA) Programs start (6/22/21) and end (6/30/2023) date of existing contract Options info (four (4) one-year options to extend, with a possible end date of May 31, 2026 Original method of procurement: Sole Source as board of FY23 HCF to continue to administer	Maka Casson- Fisher
202	Perpetuating Hawaiian Culture	Hawaiian Culture Initiative	\$1,302,620	\$475,000	2	§201B-3(22) §201B- 7(b)(5)(A) §201B- 7(b)(5)(C)	YES	unique cultural heritage. Programs supported under this area will provide structural change in the Industry to increase the authenticity and frequency of Hawaiian culture in the visitor industry. These programs will also help to bridge the visitor industry and the Hawaiian	FY22 NaHHA's 2021-22 work plan (\$1,849,530.00) is organized into the following buckets: Training & Education, Product & Business Development, Conferences & Convenings, and Misc Support Service (including but not limited to Translation, support for tourism updates/conferences, fielding general inquiries related to the NH tourism industry. Final Report due to HTA 6/30/22 FY21 (\$450,000) From July1, 2020 to June 30, 2021 NaHHA has placed our various training curriculums in front of 4,219 participants, triple previous year's numbers for the entire Fiscal Year (1,222 participants in FY2019/2020) and our largest number of participants to date.	will have a direct impact in bridging the Hawaiian community and the visitor	Contractor: Native Hawaiian Hospitality Association (NaHHA) original start (6/07/18) and end (6/30/2022) date of existing S3 contract Options info (four (4) one-year options to extend, with a possible end date of 6/30/2023  Original method of procurement: Sole Source  FY23: Exercise Option 4 To continue & complete Professional Congress Organizer, buildout of Hawaiian music & media microsite w/in gohawaii.com to extend our reach,	Maka Casson- Fisher
203	Perpetuating Hawaiian Culture	Ma'ema'e Program	\$50,000	\$50,000	2	§201B- 7(b)(5)(A)	YES	Use of modern technology and engaging tools to uphold the cultural elements of HTA's brand management (marketing) activities. Inclusive of the toolkit, consulting support and ongoing improvement strategies, this area assures that HTA is promoting Hawai'i in a way that is consistent with our brand identity. It includes educational programs for HTA contractors, media and travel trade in all markets to assure that Hawai'i is being represented and shared in a way that is authentic, approrpriate, and consistent with our Hawaiian Islands brand.	Toolkit continues to be shared by our partners like NaHHA and GMT.  The pageviews and unique pageviews are still low at 78	technology to update the toolkit and its	One example considered is using ISSU - an online magazine platform that companies like Olukai and Hawaiian Airlines uses for their cataloging. This platform allows for embedding video files and hyperlinks within the digital flip-through magazine which would give us an opportunity to leverage our community partners and experts for topics highlighted in each section.	Maka Casson- Fisher

			FY2022 Budget									
Program Code	Budget Category	Program Title	(a/o May 31, 2022; see Note 2)	FY2023 - Draft Budget	Strat Plan Pillar	HRS Reference	DMAP Impl Initiative	Description	Past Performance & Data	Expected Future Benefits	Notes (includes examples of projects)	Staff Lead
204	Perpetuating Hawaiian Culture	Market Support	\$50,000	\$50,000	2	§201B- 7(b)(5)(A)		Providing for cultural representation in the markets for trade shows, missions, promotional events and other activities that showcase Hawai'i's unique people, place and culture. This is a key pillar to our strategy to incorporate Hawaiian culture in all we do.	No in market activations have occurred in this calendar year. Several events are planned in Q3/Q4 2022.	Authentic representation of Hawai'i in international markets. Entertainers/musicians and practitioners representing Hawai'i, carrying the brand message in these developing markets. Develop lasting relationships with the Hawaiian Islands and loyalty with the destination  * Include formalized process/form/checklist for MMAs	The cultural practitioners for these in market activations are coordinate and organized by NaHHA on our behalf as part of their existing scope and contract.	Maka Casson- Fisher
206	Perpetuating Hawaiian Culture	Kāhea Program - Harbors	\$110,000	\$0	2	§201B- 7(b)(5)(A)	YES	Continue to create a sense of place through programs that highlight the host culture at Hawai'i cruise ship piers. This is accomplished through incorporation of the Hawaiian language, Hawaiian cultural content, greeting programs that share Hawaiian music and hula at the entry and exit points to the State, and other educational programs to enhance the arrival experience for visitors. Also to execute improvements to the entertainment area and upgrading of signage and decor, as well as pursuance of harbor access cards for volunteers and entertainers, all with which is to enhance the arrival experience of Hawai'i's visitors to the harbors.	FY2019/2020 and the largest number of participants to date.	Increase visitor satisfaction maintain/increase # of entertainers supported through this program  Decrease paper maps/pamphlets	Original procurement method for this current contract was a procurement exemption.  Kona - 6/25/21 - 3/31/23 (3 options) Hilo - 6/25/21 - 3/31/23 (3 options) Nāwiliwili (MOA) - 6/29/21 - 12/31/22 (3 options)  FY23 See Hoʻokipa Malihini Initiative	Irina De La Torre
207	Perpetuating Hawaiian Culture	Kāhea Program - Airport	\$534,828	\$0	2	§201B- 7(b)(5)(A)	YES	Continue to create a sense of place through programs that highlight the host culture at Hawai'i airports. This is accomplished through incorporation of the Hawaiian language, Hawaiian cultural content, greeting programs that share Hawaiian music and hula at the entry and exit points to the State, and other educational programs to enhance the preand post-arrival experience for visitors. Continued work on providing Hawaiian language greeting, signage, arrival information, and increased safety information. Also support for a pilot program of enhanced VIP ambassadors	FY21 (as of April 2022):  HNL: 6 performances/week + 1 Anniversary event OGG: 4 performances/week KOA: 3 performances/week LIH: 2 performances/week ITO: 2 performances/week, with strategic timing of performances during Merrie Monarch FY20 performance data is not available (COVID-19)  FY19 Hawaiian music and hula at all major airports. Honolulu: 312 performances (6 per week). Hilo: 104 performances (2 per week). Kona: 104 performances (2 per week). Lihue: 104 performances (2 per week). Support for inaugural flights and new routes. New Program: Airports (HNL, KOA, LIH, OGG) Ocean Safety PSAs starting on July 1, 2018	Updated overhead announcements to also include 'ōlelo Hawai'i Updated landscaping to add to the	Original procurement method for this current contract was a procurement exemption. Moving forward it will be a sole source to HIDOT-Airports. The program is administered by the VIP Program of HIDOT-Airports.  Airports (MOA) - 7/1/21 - 9/30/22 (4 options)  FY23 See Ho'okipa Malihini Initiative	Irina De La Torre

Program Code	Budget Category	Program Title	FY2022 Budget (a/o May 31, 2022; see Note 2)	FY2023 - Draft Budget	Strat Plan Pillar	HRS Reference	DMAP Impl Initiative	Description	Past Performance & Data	Expected Future Benefits	Notes (includes examples of projects)	Staff Lead
208	Perpetuating Hawaiian Culture	Center for Hawaiian Music & Dance	\$5,948,568	\$0	2	§201B- 3(a)(20) §201B- 7(a)(3) §201B- 7(b)(5)(C) §237D- 6.5(b)3(B)(i)	YES	Budget reduced due to pandemic. The CHMD allocation is to explore the development of a virtual concept that would make Hawaiian music, dance, related histories and cultural storytelling available to the world on-line. Essentially, this approach takes HMDC into the digital world and would complement a "bricks and mortar" concept – as envisioned, originally (location and final concept: TBD).	No past performance data is available. No expenditures have been made to this program since 2016.	A virtual Center for Hawaiian Music and Dance (CHMD) to create mixed space, contribute to cultural preservation and enhance resident/visitor experiences.	Encumbered \$5.948M in ASM's contract with FY21 funds.	ʻlwalani Kūaliʻi Kahoʻohano hano
214	Perpetuating Hawaiian Culture	HTA Legacy Program	\$25,000	\$50,000	2	§201B- 7(b)(5)(C)	YES	Awards program held at the annual HTA Global Tourism Summit to recognize individuals, organizations and businesses who demonstrate a long term commitment towards the perpetuation of Hawaiian culture for the long term.	FY22: Not available due to program being held in November 2022  FY21: Not held due to COVID-19 pandemic  Previous Year HTA hosted the Legacy awards luncheon with over 2,000 guests at the Hawai'i Convention Center. The award is a resounding success year over year and highlights the accomplishments of those individuals and organizations which showcase best practices of cultural preservation.	Qualified recognized individual(s)  # of local vendors at the event, including decorrations  # of participants (relative to COVID-19 pandemic restrictions)	This program in CY22 will be administered by the vendor to be selected via IFB which is in process. The event will be a part of the schedule of the Hawai'i Tourism Conference tentatively scheduled for November 2022.	ʻlwalani Kūaliʻi Kahoʻohano hano
215	Perpetuating Hawaiian Culture	Hawaiian Culture Opportunity Fund	\$1,384,995	\$100,000	2	§201B- 3(a)(20) §201B- 7(b)(5)	YES	Development of a digital content platform and ongoing content to feature local made products, performances, and information/content that is a compliment to the GoHawaii platform.	FY22: CON 21026, CNHA Pop Up Mākeke Season 3 Estimated dollar value of marketing program including any media coverage: \$138,000.00 Hours of event coverage: 12 hours TV; 12 hours streaming Number of Orders: 4,503 Number of Units sold: 38,266 Number of visits to Popupmakeke.com: 465,668 (412,689 unique visitors) Customer Base Breakdown: Hawai'i: 78.2% Continent: 20.9% International: 0.4%  FY22: CON18200S3 (in collaboration w/ DBEDT/CID/BDSD) 1) JPN Stream Brdcast - NaHHA partnered with (HARA) to sponsor Hōkū Nights. 2)Variety & Billboard/Artist Den This 4 episode series will iair nationally. 3) HITI Concert Production in June 2022 4) HITI Concert Broadcast in later 2022.	Strengthen the Hawaii product and provide a medium to showcase its depth.	PO, RFP/Various	Kalani Kaanaana

3

Drogram Codo	Program	FY2022 Budget	FY2023 - Draft Budget	Strat Plan	HRS	DMAP Impl Initiative	Description	Doct Deviewance 9 Date	Expected Future Benefits	Notes (includes examples of projects)	Staff Lead
Program Code	Budget Category Title	(a/o May 31, 2022; see Note 2)	F12023 - Draft Budget	Pillar	Reference	DIVIAP Impl Initiative	Description	Past Performance & Data	expected Future Benefits	Notes (includes examples of projects)	Starr Lead
216	Perpetuating Hawaiian Culture 'Ōlelo Hawai'i	\$600,000	\$700,000	2	§201B- 7(b)(5)(B)	YES	Programs that work towards revitalizing and normalizing Hawaiian Language as a foundation of the Hawaiian culture which educates and invites visitors to Hawai'i as well as encourage appropriate use of the language.	FY22: He Aupuni Palapala data: End of Phase I _ Total number of pages inventoried 56,760  'Ōiwi TV helped to produce (through NaHHA contract) five (5) videos for us to post to our Social Media channels for Mahina 'Ōlelo Hawai'i that highlight our efforts and support for 'ōlelo Hawai'i, including an intro of our staff who speak it. Below are the videos and views for each:  FY21: CONs executed to support the continued perpetuation of Hawaiian Language was put on hold. We have programs that are ready to go and are awaiting the green light to execute them.	Completed # of scanned/updated pages on Papakilo database # of Hawaiian words added to Ulukau.org	Examples of programs are the Native Hawaiian Hospitality Association, Hawaiian Language projects, support for various community and other state agency projects that support the continued integration of Hawaiian culture/language and the visitor industry and other similar programs. Examples of programs that are being explored by staff include Awaiāulu, He Aupuni Palapala Phase 2, 'ŌiwiTV and 'Aha Pūnana Leo.	Maka Casson- Fisher
217	Perpetuating Hawaiian Culture FestPAC	\$250,000	\$250,000	2	\$201B- 3(a)(20) \$201B- 7(a)(3) \$201B- 7(b)(5)(C)	YES	Funding to support costs associated with the planning for the FestPAC. This is inclusive of website domain costs, server and other costs (planning, meetings, etc).	FY22 No past performance data is available as no funds were expended.	Economic Impact Media Value Exposure Highlight Host Culture Community Integration	Note: State provided \$1.5m in general funds. Work covered by NaHHA Scope of Work - 3A.1 - Provide logistical support to HTA for FestPAC Commission mtgs; to include planning, execution, and meeting management & support  Contractor: Native Hawaiian Hospitality Association (NaHHA)  CON18200 original start (6/07/18) and end (6/30/2022) date of existing S3 contract  Options info (four (4) one-year options to extend, with a possible end date of 6/30/2023  Original method of procurement: Sole Source  FY23: Exercise Option 4  To continue & complete Professional Congress Organizer, buildout of Hawaiian music & media microsite w/in gohawaii.com to extend our reach, and FestPAC support	Maka Casson- Fisher
297	Perpetuating Hawaiian Culture  Memberships and Dues - Hawaiian Culture	\$500	\$1,000	2	N/A	YES	Funds for membership to organizations that amplify our learning and community outreach efforts in the Hawaiian and native communities.	Dues for AIANTA membership were paid.	Membership in these organizations allows HTA to foster deeper understanding of current issues, trends and other opportunities. This helps us better administer our programs.	Funds for CY2023 AIANTA & Native Hawiian Chambers of Commerce	Todd Toguchi
298	Perpetuating Travel - Hawaiian Hawaiian Culture Culture	\$15,000	\$19,000	2	N/A	YES	Funds to support staff travel as needed and necessary to support our community work and contractors.	Due to the COVID-19 pandemic, staff did not travel during fiscal year 2021.	N/A	N/A	Kalani Kaanaana

		<del>                                     </del>			Г		FY 2023		T		1
Program Code	Budget Category	Program Title	FY2022 Budget (a/o May 31, 2022; see Note 2)	FY2023 - Draft Budget	Strat Plan HRS Pillar Refere	I DMAP Impl Initiative	Description	Past Performance & Data	Expected Future Benefits	Notes (includes examples of projects)	Staff Lead
717	Perpetuating Hawaiian Culture	Monthly Music Series	\$250,000	\$150,000	\$201 3(a)(2 \$201 7(a)(( \$201 7(b)(5)	O)	May Day and Mele Mei in the month of	FY21 performance data is not available.  FY19: 12 concerts were held and conducted with leading Hawaiian musicians and local venues throughout the island of Oahu include Waimea Valley, Sea Life Park, Windward Mall, Iolani Palace, Ward Center, Kakaako and others.	Bringing attention to Hawaiian music year round to maintain cultural integrity, provide awareness of high quality Hawaiian music performances and raise the demand for Hawaiian Music. Supports Convention Center and other venues. Increase the # of: performances.	This program will be restarted in FY23	Maka Casson- Fisher
718		Resort Area Hawaiian Culture Initiative	\$400,000	\$0	§201B-3 2 §201 7(b)(5)	- YES	The purpose of these programs is to enhance the visitor experience and resident-visitor interaction. This includes cultural programs and entertainment in various resort and visitor areas state wide that support Hawaiian programs and cultural practitioners, craftsmen, musicians, linguists and/or other artists to help preserve and perpetuate Hawaiian culture in a way that is respectful and accurate, inviting and educational.	FY21 performance data is not available since the program was eliminated due to budget contraints arising from COVID-19 and the Governor's Sixth Emergency Proclimation in April 2020.	Kona, Lahaina, Pōʻipū. Enhances visitor experience and resident-visitor	FY23 See Hoʻokipa Malihini Initiative	Irina De La Torre
932		Salaries - Hawaiian Culture	\$13,471	\$0	2 §201E	-2 N/A	Salaries and wages.	N/A	T T T T T T T T T T T T T T T T T T T	Salaries for programl staff are included in the Payroll area in FY23.	N/A
TBD-1	Perpetuating Hawaiian Culture	Ho'okipa Malihini Initiative	\$0	\$1,625,000	§201B-3 2 §201 7(b)(5)	YES	The purpose of these programs are to enhance the visitor experience and resident-visitor interaction. This includes cultural programs and entertainment in various resort and visitor areas state wide that support Hawaiian programs and cultural practitioners, craftsmen, musicians, linguists and/or other artists to help preserve and perpetuate Hawaiian culture in a way that is respectful and accurate, inviting and educational.	New program, no past performance data is available. (see RAHCI and Kāhea Greetings Program - Harbors and Airports)	crartsmen, musicians, linguists and/or other artists and other activities statewide in resort areas like Waikīkī, Hilo, Kona, Lahaina, Pō'ipū. Enhances visitor experience and resident-visitor interaction. We also ensure representation on all islands. Increase the	FY23 RFP  For this program, we're hoping to group togetherprograms that provide a Hawaiian sense of place to our visitors in visitor locations/areas across the islands, this would include programs like Kāhea Greetings Program - Harbors and Airport, the original RAHCI program, etc.	Irina De La Torre
TBD-2	Perpetuating Hawaiian Culture	Hawaiian Culture Festivals & Events	\$0	\$780,000	\$201B-3 \$201 7(b)(5) 2 \$201E (a)(2) \$201B-7 (3)	A) YES	Support for larger Hawaiian Cultural Festivals & Events	N/A For Exmaple Past Performance/Data, see previous festivals & events (including, but not limited to): - Merrie Monarch - Aloha Festivals - Prince Kuhio Festival - Prince Lot Hula Festival	Economic Impact Media Value Exposure Highlight Hawaiian Culture Community Integration	New RFP for FY23	Maka Casson- Fisher
Subtotal	Perpetuating Hawaiian Culture		\$12,684,982	\$5,750,000							

5

	_	, , , , , , , , , , , , , , , , , , , ,				-		FY 2023				
Program Code	Budget Category	Program Title	FY2022 Budget (a/o May 31, 2022; see Note 2)	FY2023 - Draft Budget		HRS ference	MAP Impl Initiative	Description	Past Performance & Data	Expected Future Benefits	Notes (includes examples of projects)	Staff Lead
402	Natural Resources	Aloha Aina (formerly NR and Leg Prov NR)	\$1,750,000	\$1,500,000	1 1	201B- L(c)(2)	Yes	Support for community initiated programs to manage, improve and protect Hawai'i's natural environment. Funding will be awarded through an RFP process to support community projects that align with the HTA Strategic Plan and island DMAP actions to address impacts on natural resources.	# of Paviowars:13	that help towards the long term survival of our destination's environment into the future. A key factor in visitor's decision to visit. Also identified as an action by the community DMAP.  increased # of community programs supported increased # of visitor participation	NOTE: Hawai'i Community Foundation (HCF) to Administer 2021 Kūkulu Ola (KO) & Aloha 'Āina (AA) Programs start (6/22/21) and end (6/30/2023) date of existing contract Options info (four (4) one-year options to extend, with a possible end date of May 31, 2026 Original method of procurement: Sole Source	Maka Casson- Fisher
406	Natural Resources	Visitor Impact Program	\$1,886,910	\$285,000	1 1	201B- L(c)(2)	Yes	To support/partner with other state agencies and organizations to implement programs and projects, that mitigate visitor (footprint) impact on the Hawai'i environment.	FY22 In 2022, HTA plans to fund Hawaii Green Business Program through a sole source contract. Additonally, HTA plans to release an RFP for a Sustainable Toursim Forum. FY21 FY20 FY19	projects, and solutions that mitigate visitor impacts. This forum would promote visitor industry alignment with the Aloha+	FY23: Sole Source - Hawai'i Green Business Program - Government Entity HRS procurement exemption FY23: RFP for a Sustainable Toursim Forum	Irina De La Torre
407	Natural Resources	Sustainable Tourism Association of Hawai'i (Hawaii Ecotouism Association)	\$100,000	\$50,000	1 1	201B- L(c)(2)	Yes	Support for Sustainable Tourism certification for attractions and other visitor industry products that have an environmental impact on Hawai'i.	FY 22 STAH will been focusing on three areas: 1) Sustainable Tour Operator Certification Program, 2) Tour Operator/Tour Guide Training Program, and 3) Educational Outreach/Partnership Development. STAH continues to re-certify 35 companies as they certify five new companies and transition training to a new online platform called Travelife. This platform is robust and ties into the UN Sustainable Development Goals (SDGs) network. Lastly, STAH is also still working on a 10- step program to begin engagement for new companies to create easier access to starting the certification process for 2022-2023.	Continue and expand HEA's Sustainable Tourism Associaiton of Hawaii's (STAH): 1) Sustainable Tour Operator Certification Program; 2) Tour Operator/Tour Guide Training Program; 3) Educational Outreach/Partnership Development	This program is different from TBD-3	Irina De La Torre

6

	1	T	1			1	1	FY 2023				
		Program	FY2022 Budget		Strat Plan	HRS						
Program Code	Budget Category	Title	(a/o May 31, 2022; see Note 2)	FY2023 - Draft Budget	Pillar	Reference	DMAP Impl Initiative	Description	Past Performance & Data	Expected Future Benefits	Notes (includes examples of projects)	Staff Lead
416	Natural Resources	Wahi Pana Series	\$250,000	\$0	1	§201B-7 §201B-14	Yes	A continuation of Kulāiwi Seires - a seven- part video seires that will feature a local company/community program that we support on each island as a means to connect travelers to place through compelling storytelling about those who are from here - providing an authentic experience that entices viewers to support local through a call to action toward an e-commerce site. Each chapter will follow a host in their hometown and while at work as they lead our viewers through the importance of becoming a part of the community.  Outputs: - 5-7 minute pieces - Social Media cutdowns - Photos * Other (3-5 minute intro video the series and push for ecommerse site)  Platforms: - Airline IFEs - Social Media - GoHawaii Website - community program sites/platforms		positive/increased economic impact toward regenerative tourism  Highlight host and local culture through authentic experience and bridge visitors to kama'āina  Increased resident sentiment and trust toward tourism industry  Collaboration with other state entities, including	This program was cancelled due to lack of staff capacity. It will not be moved forward in FY23.	ʻlwalani Kūaliʻi Kahoʻohano hano
498	Natural Resources	Travel - Natural Resources	\$15,000	\$15,000	1	N/A	Vac	To support projects or organizations that work to mitigate and regenerate areas that have a significant visitor (footprint) impact on the environment.	Due to the COVID-19 pandemic, staff did not travel during fiscal year 2021.	N/A	N/A	Kalani Kaanaana
936	Natural Resources	State Employee Salaries - Natural Resources	\$5,000	\$0	1	§201B-2	N/A	Salaries and wages.	N/A	Efficiently and effectively executing on programs.	Salaries for programl staff are included in the Payroll area in FY23.	N/A
TBD-3	Natural Resources	Tour Guide Certification/Licensur e Program	\$0	\$150,000	1	§201B-3 (a)(20) §201B-7 (a) (3)	Yes	Building on the findings/recommendations from the Landscape Analysis conducted by UH TIM	New program, no past performance data (Data will be available after close out in FY22 with current study, etc.)	Centralized certification/licensure program for the State of Hawai'i	N/A	Maka Casson- Fisher
Subtotal	Natural Resources		\$4,006,910	\$2,000,000								
700	Community	Signature Events	\$500,000	\$1,700,000	3	§201B-3 (a)(20); §201B-7 (a) (3)	No	These are typically world-class events, larger in scale than those in the CEP and serve the purpose of attracting attendees and participants from outside of the state of Hawai'i through the use of extensive national and international marketing and media exposure.		N/A	FY21 Community Enrichment budget: \$1,950,000 FY21 Signature Events budget: \$1,000,000 CONTRACTOR: Hawai'i Visitors & Convention Bureau (HVCB) to Administer CY 2022 Community Enrichement Program (CEP) (CON 21038) Contract Expiration date: 5/31/23 with option to extend	Irina De La Torre

	1	Т						FY 2023	T	T		
Program Code	Budget Category	Program Title	FY2022 Budget (a/o May 31, 2022; see Note 2)	FY2023 - Draft Budget	Strat Plan Pillar	HRS Reference	DMAP Impl Initiative	Description	Past Performance & Data	Expected Future Benefits	Notes (includes examples of projects)	Staff Lead
701	Community	Community Enrichment Program	\$2,000,000	\$1,700,000	3	§201B-3 (a)(20); §201B-7 (a) (3)	Molokai (B3, D1, D2, D4, D5, D6), Lanai (I1 and I2), and Hawaii	Program to support the development of projects and events in CY 2023 in the following areas: Agritourism, cultural tourism, nature tourism, edutourism, community sports, health and wellness, and voluntourism. Development of a database to connect community organizations/projects with travel and tourism companies.	FY22: No funds were issued for this program. CY22 programs were funded from FY21 funds.  FY21: Funded 86 projects that were awarded \$2,913,305 for CY22 projects. The Community Enrichment Program and Signature Events program were merged into a single program for CY22. HVCB administered this program via CON 21038.  FY20: Funded 92 projects prior to COVID -19. During COVID-19, contractors were asked to stop and submit receipts so they could get reimbursed for their expenses. In the end, only 12 projects and events were fully funded.	New and enhanced projects in the area of agritourism, cultural tourism, edutourism, nature tourism, health and wellness, community sports, and voluntourism on each island for increased resident/visitor interaction and growth of economic activity; development of community-led tourism efforts, and an active database to be used by tourism activity suppliers (target audience community and nonprofit) and buyers (wholesalers, tour operators, receptive).	FY21 Community Enrichment budget: \$1,950,000 FY21 Signature Events budget: \$1,000,000 FY23 CEP & Signature Events to be separate programs.  CONTRACTOR: Hawai'i Visitors & Convention Bureau (HVCB) to Administer CY 2022 Community Enrichement Program (CEP) CON 21038 (procurment exemption) Start date: 6/30/21 End date: 5/31/23 Contract options: 2 15month options to extend	Dede Howa
702	Community	Community Capacity Building	\$169,000	\$300,000	3	§201B-3 (a)(20); §201B-7 (a) (3)	Oʻahu: G.4 Kaua'i: G.1, I.1 Maui: E.1, G.2 Hawaiʻi Island: D.4,D.8,G.1,G.3,H.1 Molokai: B.2,B.3,D.1 Lanai:I.2	_	FY21: In 2022 HTA funded the 'Growing Success' IFEA Webinar series. IFEA held a week long webinars with 130 registrations. FY20 In 2020, HTA funded the Agritourism Summer Webinar Series whereby over 300 people across the state attended. HTA funded 2 webinars with Hawai'i Alliance for Nonprofit Organizations in the areas of fundraising and nonprofit financial management over 250 people attended these webinars.	Investing in Hawai'i's tourism product for new and enhanced projects with a focus on agritourism and voluntourism products, capacity building and training. Addresses action items for DMAPS and will be complemented by the Local Business Support program for Branding.	FY17,18,19,21 IFEA Wokrshops 'Growing Success Series' In-person and Virtual. FY 21 Universtiy of Hawai'i - Hawai'i AgTourism Initiative. Others include Volunteer Product Development, EDA impact/collab, etc. FY23 RFP for Capacity Workshops	Irina De La Torre
731	Community	Community-Based Tourism - Oahu	\$1,693,796	\$310,000	3	\$201B-3 (a)(14); \$201B-3 (a)(20); \$201B-3 (a)(21); \$201B-7 (9) (a) (2)		Implementation of Oahu's Destination Management Action Plan (DMAP) - specifically govt/community collaboration on managing and stewarding sites through a pilot project(s) - action C.	Funds used to move Oʻahu DMAP actions, including Destination Manager position. Oʻahu Phase 1 report: https://www.hawaiitourismauthority.org/media/9286/oahu-dmap-progress_winter-2022_ada-checked.pdf	Implemented projects which address the DMAP subactions in Phase 2.	See past Performance/Data for examples of projects. Funds for DMAP implmenetation with the Island Chapters goes through May 31, 2023. Some of HTA's other programs (i.e. Community Enrichment, Kūkulu Ola, Aloha 'āina, Ho'okipa Malihini) are also moving DMAP actions forward.  RFP or HRS Govermental entity exemption	Caroline Anderson
732	Community	Community-Based Tourism - Maui County	\$1,070,000	\$390,000	3	\$201B-3 (a)(14); \$201B-3 (a)(20); \$201B-3 (a)(21); \$201B-7 (9) (a) (2)	YES	action a, resource guide for event organizers to Molokai; Molokaí	Funds used to move Maui Nui DMAP actions, including Destination Manager position.  Maui Phase 1 report: https://www.hawaiitourismauthority.org/media/9285/maui-dmap-updates_winter-2022_ada-checked.pdf  Lāna'i Phase 1 report: https://www.hawaiitourismauthority.org/media/9283/lanai-dmap-updates_winter-2022_ada-checked.pdf  Molokai Phase 1 report: https://www.hawaiitourismauthority.org/media/9284/molokai-dmap-updates_winter-2022_ada-checked.pdf	Implemented projects which address the DMAP subactions in Phase 2 and partial	See past Performance/Data for examples of projects. Funds for DMAP implmenetation with the Island Chapters goes through May 31, 2023. Some of HTA's other programs (i.e. Community Enrichment, Kūkulu Ola, Aloha 'āina, Ho'okipa Malihini) are also moving DMAP actions forward.  RFP or HRS Govermental entity exemption	Caroline Anderson

8

	1		1				F Y 2023	T	I		
Program Code	Budget Category	Program Title	FY2022 Budget (a/o May 31, 2022; see Note 2)	FY2023 - Draft Budget	Strat Plan HRS Pillar Reference	DMAP Impl Initiative	Description	Past Performance & Data	Expected Future Benefits	Notes (includes examples of projects)	Staff Lead
733	Community	Community-Based Tourism - Hawaii Island	\$846,204	\$250,000	\$201B-3 (a)(14); \$201B-3 (a)(20); \$201B-3 (a)(21); \$201B-7 (9) (a) (2)	YES	Implementation of Hawai'i Island's Destination Management Action Plan (DMAP), specifically development and implementation of a community communications campaign - action E, and development of program to encourae visitor industry to buy local action g.	Funds used to move Hawai'i Island DMAP actions, including Destination Manager position. Hawai'i Island Phase 1 report: https://www.hawaiitourismauthority.org/media/9282/hawaii-island-dmap-updates_winter-2022_ada-checked.pdf	Implemented projects which address the DMAP subactions in Phase 2 and partial Phase 3.	See past Performance/Data for examples of projects. Funds for DMAP implmenetation with the Island Chapters goes through May 2023. Some of HTA's other programs (i.e. Community Enrichment, Kūkulu Ola, Aloha 'āina, Ho'okipa Malihini) are also moving DMAP actions forward.  RFP or HRS Govermental entity exemption	Caroline Anderson
734	Community	Community-Based Tourism - Kauai	\$840,000	\$250,000	\$201B-3 (a)(14); \$201B-3 (a)(20); \$201B-3 (a)(21); \$201B-7 (9) (a) (2)	YES	Implementation of Kauai's Destination Management Action Plan (DMAP), support for project to manage movement of visitors arond the island - action d, specifically developing a community communications plan- action f, and supporting buy local - action H.	Funds used to move Kauai DMAP, including Destination Manager position. Kaua'i Phase 1 Report: https://www.hawaiitourismauthority.org/media/9281/ka uai-dmap-updates_winter-2022_ada-checked.pdf	Implemented projects which address the DMAP subactions in Phase 2 and partial Phase 3.	See past Performance/Data for examples of projects. Funds for DMAP implmenetation with the Island Chapters goes through May 31, 2023. Some of HTA's other programs (i.e. Community Enrichment, Kūkulu Ola, Aloha 'āina, Ho'okipa Malihini) are also moving DMAP actions forward.  RFP or HRS Govermental entity exemption	Caroline Anderson
797	Community	Memberships and Dues - Community	\$500	\$500	3 N/A	N/A	Annual membership for International Festivals & Events Association (IFEA).	Member of IFEA - ability to use resources and network.	Member of IFEA - ability to use resources and network.	N/A	Todd Toguchi
798	Community	Travel - Community	\$15,000	\$13,500	3 N/A	N/A	The program anticipates travel needs to support community outreach and inspection of activities to ensure proper utilization of program funds.	Due to the COVID-19 pandemic, staff did not travel during fiscal year 2021Number of trips by program staff during fiscal 2020: 18	Engagement and outreach with community organizations, county agencies visitor industry, and evaluation of projects.	N/A	Kalani Kaanaana
802	Community	Current Workforce	\$100,000	\$250,000	3 §201B-3 (a)(22)	NO	Funds to be used to address current and future workforce needs identified in the Workforce Needs Assessment (WFNA).	In FY21, there were 113 individuals trained with 93% received their certification for Hawaii's professional tour guides and 88% received their certificate of professional development for customer service training. Due to timing of the WFNA, FY22 funds were carried over to FY23.	More knowledgeable and skilled industry workforce.	Contractor for WFNA: Anthology Contract Period: 3/12/20-8/31/22 with no option.  A new RFP to be issued for new WF projects in FY23.	Jadie Goo
803	Community	Future Workforce	\$120,000	\$150,000	3 §201B-3 (a)(22)	YES	Funds to be used to support the annual L.E.I. program.	In 2021, over 1,000 students participated in the L.E.I. program and approx. 1,000 students will receive a certificate in service excellence.	More students seeking to pursue a career in the hospitality/tourism industry.	2021 LEI: virtual event 2022 LEI: in-person event FY23: a new RFP to be issued for FW program	Irina De La Torre
933		State Employee Salaries - Community	\$12,608	\$0	3 §201B-2	N/A	Salaries and wages.	N/A	Efficiently and effectively executing on programs.	Salaries for programl staff are included in the Payroll area in FY23.	N/A

9

	I		1					FY 2023	T	1	T
Program Code	Budget Category	Program Title	FY2022 Budget (a/o May 31, 2022; see Note 2)	FY2023 - Draft Budget	Strat Plan Pillar	HRS Reference	DMAP Impl Initiative	Description	Past Performance & Data	Expected Future Benefits	Notes (includes examples of projects)  Staff Lead
TBD-4	Community	Local Business Support Program	\$0	\$200,000	3	HRS 201B- 6(a)(5) HRS 201B- 7(a)(1) HRS201B- 7(b)(2)	Kaua'i H.1; O'ahu H; Maui Nui G.2	psu,000 to go toward a list or resources to be shared with industry partners to utilize and support local (Maui Nui DMAP Action Item G.2)  A continuation of Kulāiwi video series that highlights local companies/community programs that we support on each island as a means to connect travelers to place through compelling storytelling about those who are from here - providing an authentic experience that entices viewers to support local through a call to action toward an e-commerce site. Each chapter will follow a host in their hometown and while at work as they lead our viewers through the importance of becoming a part of the community.  Outputs: - 5-7 minute pieces - Social Media cutdowns - Photos  * Other (3-5 minute intro video the series and push for ecommerse site)  Platforms: - Airline IFES - Social Media - GoHawaii Website - community program sites/platforms	N/A this is a new project	A list of local resources for industry partners  # of people visiting e-commerse site  # of increased purchases on e-commerse site/vendor  #of views/impressions on social media  Collaboration with other state entities, especially on Made in Hawai'i	We'll be issuing an RFP(s) for this program in FY23.  Holoholo Stories (Toyota Hawai'i)  https://www.bing.com/videos/search?q= holoholo+stories+toyota+hawaii&qpvt=holoholo+stories+toyota+hawaii&FORM=VD RE  No current contract. This is a new project that will follow the structure of Kulāiwi Series from FY22.
Subtotal	Community		\$7,367,108	\$5,514,000							
4	Branding	Cruise Industry Consultant Services	\$100,000	\$100,000	4	201B- 3(a)(10)	Yes	Cruise consulting services to the HTA which includes coordination and communication with the cruise industry and local stakeholders on initiatives to ensure a superior guest arrival experience. Additionally, the consultant coordinates and communicates with local government agencies (DOT, DLNR, CLIA & HVCB and Island Visitor Bureaus) on all Hawai'i specific cruise industry matters.	\$93.9M (-80.8%) Expenditures	Satisfactory execution of the cruise industry consultant services in alignment with HTA's 4 pillars, targeting mindful visitors and recovering travel demand in a safe, responsible, and regenerative manner and meeting annual performance targets.	Contractor: Access Cruise, Inc. Contract Period: 11/16/20-9/30/23 with 2 Jadie Goo one-year or 1 two-year options.
010	Branding	HTUSA/HTJ Campaign Effectiveness Study	\$270,000	\$260,000	ALL	§201B- 7(a)(8) (A) §201B-7 (a)(8)(C)	No	Studies to evaluate campaign effectiveness for the USA and Japan major market areas, including the incremental trips generated, visitor spending per trip, incremental spending generated, and the taxes generated on spending.	N/A	Having a third party assessment to HTA funded major marketing campaigns in order to evaluate the return on investment.	RFP in process. Initial contract ending on 6/30/24 with 3 one-year options.  Jadie Goo CY2023 is the first year of the study with final reports due to HTA by June 2024.

10

Program Code	Budget Category	Program Title	FY2022 Budget (a/o May 31, 2022; see Note 2)	FY2023 - Draft Budget	Strat Plan Pillar	HRS Reference	DMAP Impl Initiative	Description	Past Performance & Data	Expected Future Benefits Notes (includes examples of projects)	Staff Lead
012	Branding	Rebranding of the Hawaiian Islands	\$1,000,000	\$0	4	HRS 201B- 7(a)(1)	Yes	A full rebranding/refresh of the Hawaiian Islands and HTA so that it aligns with our vision and Strategic Plan and each Island's DMAP. Contractor is to come up with our brand identity and strategy based on research of current market conditions, resident sentiment and is inclusive of discovery and research, competitive analysis, brand positioning and key messages, logo and visual identity system update, brand standard guidelines, communications/brand audit, and rollout plan.	ends in June 2023.	Stronger brand and positioning for Hawai'i that is better aligned to current market conditions and resident sentiment, and is consistent across our efforts, internally and external of HTA.	ʻlwalani Kūaliʻi Kahoʻohano hano
013	Branding	Creative Agency	\$250,000	\$0	4	201B- 3(a)(10)	Yes	An updated creative suite of multi-media assets and resources including presentation and stationary templates, as well as one-off requests for builds like infographics, short videos, etc. To help better communicate HTA's position on important issues and help us to address resident sentiment concerns and visitory industry partnerships.	This is scheduled to go out for REP in EY22	Satisfactory delivery of high-quality creatives that are aligned with HTA's 4 pillars (Strategic Plan) and Hawai'i's brand.	ʻlwalani Kūaliʻi Kahoʻohano hano
014	Branding	Pono Travel Education	\$400,000	\$0	4	HRS 201B- 6(a)(5) HRS 201B- 7(a)(1) HRS201B- 7(b)(2)	Yes	Consistent messaging throughout our airports statewide via digital and static banners that educate our traveling public (malihini and kama'āina) how to visit Hawai'i respectfully, responsibly and safely.	OGG: 5 banners; 14 digital	Permanent spots throughout the airports  increased frequency per message, especially during peak travel periods  Sole Source  4 options  6/27/2022 - 6/30/2023	ʻlwalani Kūaliʻi Kahoʻohano hano

11

Program Code	Budget Category	Program Title	FY2022 Budget (a/o May 31, 2022; see Note 2)	FY2023 - Draft Budget	Strat Plan HRS Pillar Referenc	DMAP Impl Initiative	Description	Past Performance & Data	Expected Future Benefits	Notes (includes examples of projects)	Staff Lead
102	Branding	HTA Tourism Updates	\$231,000	\$300,000	HRS201B 3(b)(1) HRS201B 7(b)(2)	Yes	Funds to be used for Winter/Spring/Fall tourism updates, island roundtables, industry parterners group meetings, and GMT FAMs to bring together community members, thought leaders, visionaries, suppliers, operators, policy makers and the media in a format that fosters networking and sharing.	2019 Fall Tourism Update: Hilton Waikoloa Village November 18-19, 2019 77% attendee satisfaction  2021 Mālama Ku'u Home Update (virtual): October 1, 2021 81% attendee satisfaction  2022 Winter Tourism Update (virtual): February 9, 2022 85% attendee satisfaction	Satisfactory execution of periodic tourism events to update the public of HTA's efforts as they relate to the 4 pillars.	RFP  2019 Contractor: Pacific Rim Concepts  A new IFB to be issued for a conference services provider in FY22 for CY2022 HTA Tourism Conference in November.	ʻlwalani Kūaliʻi Kahoʻohano hano
317	Branding	Convention Center Sales & Marketing - City Wide	\$2,600,000	\$2,600,000	HRS201B 6(a)(5) HRS201B 7(a)(1) HRS201B 7(a)(5) HRS201B 7(a)(7)	Yes	CCESF fund for MCI sales and marketing is transferred into this line item.	2019: HCC Citywide Sales Production 88,537 Definite Room Nights 31,888 New to Hawaii Room Nights 237,017 Tentative Room Nights 2020: Citywide Sales Production 10,016 Definite Room Nights 2,654 New to Hawaií Room Nights 220,639 Tentative Room Nights 2021: Citywide Sales Production 4,211 Definite Room Nights 300 New to Hawaií Room Nights 101,558 Tentative Room Nights *** In CY 2021, HCC Sales & Marketing was funded entirely from the Meetings, Conventions & Incentives line item (#331).	Satisfactory execution of the 2023 global MCI marketing and management plan including brand consistency, cultural authenticity, targeting mindful visitors/groups and high profile global events that are aligned with Hawaii's culture, natural resources and community. Recover travel demand in a safe, responsible, and regenerative manner and meet annual performance targets.	Contractor: Hawai'i Visitors & Convention Bureau Contract Term: 3/21/22 - 12/31/2025 No Options Method or Procurement: RFP	Ross Willkom
318	Branding	gohawaii.com	\$1,790,000	\$310,000	HRS201B 7(a)(1) HRS201B 7(b)(2)	Yes	Development and maintenance for the GoHawaii website. This includes the English, Japanese, Chinese, Korean, German, French, and Spanish sites in support of the Global Marketing Team. Funds also pay for hosting, licensing, analytics, search engine optimization, ADA/browser compliance, and event listings support.	Page Views 2019: 16.6M 2020: 12.2M 2021: 24M	Services for website development, hosting & maintenance.	Contractor: Hawai'i Visitors & Convention Bureau (Support Services) Contract expiration date: 06/29/2022 A new RFP for USA MMA which incl. gohawaii.com was issued in FY22 with initial contract ending on 12/31/2024.	ʻlwalani Kūaliʻi Kahoʻohano hano
319	Branding	MCI MFF	\$850,000	\$550,000	HRS201B 6(a)(5) HRS201B 7(a)(1) HRS201B 7(a)(5) HRS201B 7(a)(7)	Yes	MFF is an incentive fund used to attract and secure citywide events that use the HCC and it is committed at the time of agreement negotiation and paid upon fulfillment of contract deliverables for each event. Funding for 2022 has been committed by HTA previously for 2022 definite and tentative citywide businesses on the books.	2021 MFF: \$174,500 / 12 events (preliminary) 2022 MFF: \$55,000 / 2 events	Satisfactory execution of the 2023 global MCI marketing and management plan including brand consistency, cultural authenticity, targeting mindful visitors/groups and high profile global events that are aligned with Hawaii's culture, natural resources and community. Recover travel demand in a safe, responsible, and regenerative manner and meet annual performance targets.	Contractor: Hawai'i Visitors & Convention Bureau Contract Term: 3/21/22 - 12/31/2025 No Options Method or Procurement: RFP	Ross Willkom

12

<u></u>		T					T	FY 2023			T	1
Program Code	Budget Category	Program Title	FY2022 Budget (a/o May 31, 2022; see Note 2)	FY2023 - Draft Budget	Strat Plan Pillar	HRS Reference	DMAP Impl Initiative	Description	Past Performance & Data	Expected Future Benefits	Notes (includes examples of projects)	Staff Lead
320	Branding	Island Destination Marketing & Management Services	\$2,400,000	\$2,400,000	4	HRS 201B- 6(a)(5) HRS 201B- 7(a)(1) HRS 201B- 7(b)(2)	Yes	The contractor will provide representation for each island, especially as it relates to the DMAPs, and work closely with HTA, its Global Marketing Teams and the numerous tourism industry partners to showcase each island's unique accommodations and activities. In tha past, it's been the Island Chapters, which are staffed by Hawaii Visitors and Convention Bureau (HVCB) employees.		Services & staffing for Leisure & MCI marketing assistance with on-island execution & in-market programs; provide oversight of the island brands.	FY22 Contractor: Hawai'i Visitors & Convention Bureau (Island Chapter Support Services) CON 21030 (Sole Source) Start date: 12/24/2021 End date: 12/31/2022 No contract options FY23 will go out for an RFP	Dede Howa
321	Branding	US	\$22,500,000	\$17,000,000	4	HRS 201B- 6(a)(5) HRS 201B- 7(a)(1) HRS 201B- 7(b)(2)	Yes	The Hawai'i Visitors and Convention Bureau (HVCB) is contracted by the HTA for CY22 Jan-June brand marketing management services for the United States major market area.  The U.S. West and U.S. East are Hawai'i's two largest source markets for visitors. The U.S. West market includes visitors who travel to Hawai'i from the 12 states west of the Rockies, and the U.S. East includes all other states.  HVCB's COVID-19 recovery plan continues to focus on welcoming visitors who want to mālama (take care of) Hawai'i campaign, a partnership with visitor industry partners and volunteer organizations that invites visitors to stay in a new way – to take the time to really know the island, form a deeper connection with Hawai'i's culture, travel mindfully and mālama Hawai'i.	2019: USA \$11.63B (+5.0%) Expenditures \$188.70 (+0.2%) PPPD\$ 6,871,839 (+7.9%) Arrivals  2020: USA Expenditures - NA PPPD\$ - NA 1,987,326 (-71%) Arrivals  2021: USA \$12.22B Expenditures \$199.70 PPPD\$ 6,465,360 (+225.3%) Arrivals  2022: USA (as of April 2022) \$4,076.5M (+121.4%) Expenditures \$228.90 PPPD\$ 2,463,763 Arrivals	Satisfactory execution of 2023 brand marketing plan, which encompasses the Destination Management Support Plan and Global support services Management Plan) as well as brand consistency, cultural authenticity, alignment with HTA's 4 pillars, targeting mindful visitors with emphasis on lifetime trip expenditures, raising awareness of Mālama Hawai'i, maintaining travel demand in a safe, responsible, and regenerative manner, and meeting annual performance targets.	RFP  This contract was executed in 2017, exerciseed 18 supplementals and this will close 6/30/2022.  Contractor: Hawai'i Visitors & Convention Bureau  Contract expiration date: 06/29/2022  A new RFP was issued in FY22 with initial contract ending on 12/31/2024 with one (1) two-year extension - in/around September 2024.	ʻlwalani

13

Program Code	Budget Category	Program Title	FY2022 Budget (a/o May 31, 2022;	FY2023 - Draft Budget	Strat Plan Pillar	HRS Reference	DMAP Impl Initiative	Description	Past Performance & Data	Expected Future Benefits	Notes (includes examples of projects)	Staff Lead
322	Branding	Canada	\$800,000	\$800,000		HRS 201B-6(a)(5) HRS 201B-7(a)(1) HRS201B-7(b)(2)		specifically the western provinces of British Columbia and Alberta. Canadian Snowbirds spend a great amount of time in Hawai'i during the winter months and many Canadians own real estate throughout the islands. In 2022, the HTCAN continues to focus on promoting the Hawaiian Culture and Hawaiian values as the differentiator to other destinations and training the Canadian travel trade to become brand ambassadors who can	2019: Canada \$1,081.5 (-2.4%) Expenditures \$165 (+0.4%) PPPD\$ 540,103 (-1.6%) Arrivals 2020: Canada Expenditures - NA PPPD\$ - NA 164,393 (-69.5%) Arrivals	Satisfactory execution of 2023 brand marketing and management plan including brand consistency, cultural authenticity, alignment with HTA's 4 pillars, targeting mindful travelers with emphasis on lifetime trip expenditures, raising awareness of Mālama Hawai'i, recovering travel demand in a safe, responsible, and regenerative manner, and meeting annual performance targets.	Contractor: VOX International Inc. Contract Period: 1/1/22-12/31/22 with no option A new RFP to be issued in FY23.	Jadie Goo
323	Branding	Japan	\$9,000,000	\$6,500,000	4	HRS 201B- 6(a)(5) HRS 201B- 7(a)(1) HRS201B- 7(b)(2)	Yes	source of international visitors. While the coronavirus pandemic significantly reduced the number of Japanese arrivals, HTJ continues to leverage the regions' longstanding ties to advance tourism recovery efforts in 2022. HTJ's sustainable tourism framework aims to inspire the values of aloha and mālama with	\$2,25B (+4.8%) Expenditures \$242 (+0.2%) PPPD\$ 1,576,205 (+5.8%) Arrivals 2020: Japan Expenditures - NA PPPD\$ - NA 289,137 (-81.7%) Arrivals	Satisfactory execution of 2023 brand marketing and management plan including brand consistency, cultural authenticity, alignment with HTA's 4 pillars, targeting mindful travelers with emphasis on lifetime trip expenditures, raising awareness of Mālama Hawai'i, recovering travel demand in a safe, responsible, and regenerative manner, and meeting annual performance targets.	Contractor: a.Link LLC Contract Period: 1/1/22-12/31/22 with no option  A new RFP to be issued in FY23.	Jadie Goo
324	Branding	Korea	\$1,400,000	\$630,000	4	HRS 201B-6(a)(5) HRS 201B-7(a)(1) HRS201B-7(b)(2)	Yes	destination for Koreans. In 2022, the core branding message is Mālama Hawai'i and the marketing strategy is to revitalize travel demand in collaboration with industry partners, accelerate booking pace in partnership with online booking platforms, and develop marketing co-ops with key airlines to stimulate resumption	2019: Korea \$497.9M (+0.3%) Expenditures \$285.2 (-2.4%) PPPD\$ 229,056 (+0.3%) Arrivals	Satisfactory execution of 2023 brand marketing and management plan including brand consistency, cultural authenticity, alignment with HTA's 4 pillars, targeting mindful travelers with emphasis on lifetime trip expenditures, raising awareness of Mālama Hawai'i, recovering travel demand in a safe, responsible, and regenerative manner, and meeting annual performance targets.	Contractor: AVIAREPS Marketing Garden Holdings Ltd. Contract Period: 1/1/20-12/31/22 with 2 one-year options. A new RFP to be issued in FY23.	Jadie Goo

14

Program Code	Budget Category Program Title	FY2022 Budget (a/o May 31, 2022; see Note 2)	FY2023 - Draft Budget	Strat Plan Pillar	HRS Reference	DMAP Impl Initiative	Description	Past Performance & Data	Expected Future Benefits	Notes (includes examples of projects)	Staff Lead
325	Branding Oceania	\$1,900,000	\$950,000	4	HRS 201B- 6(a)(5) HRS 201B- 7(a)(1) HRS201B- 7(b)(2)	Yes	The Oceania market is Hawaii's third largest international visitor market and over the past several years has been one of the fastest growing market in terms of arrivals. Through its Request For Proposals process, HTA selected The Walshe Group Pty Ltd to represent the Hawaiian Islands in Australia and New Zealand. The Hawaii Tourism Oceania Team will focus on travel trade training and continue to generate awareness and demand through cost effective digital and consumer direct marketing programs. HTO will also increase PR activities and utilize its robust digital media channels. HTO will renew its attempts to bring more Meetings and Incentive Groups from the Oceania market to Hawaii.	2019: Oceania \$895.1M (-14.4%) Expenditures \$261.70 (+0.5%) PPPD\$ 363,551 (-12.6%) Arrivals 2020: Oceania Expenditures - NA PPPD\$ - NA 50,710 (-86.1%) Arrivals 2021: Oceania \$16.6M Expenditures \$192.7 PPPD\$ 6,544 (-87.1%) Arrivals	Satisfactory execution of 2023 brand marketing and management plan including brand consistency, cultural authenticity, alignment with HTA's 4 pillars, targeting mindful travelers with emphasis on lifetime trip expenditures, raising awareness of Mālama Hawai'i, recovering travel demand in a safe, responsible, and regenerative manner, and meeting annual performance targets.	Contractor: The Walshe Group Pty Ltd Contract expiration date: 12/31/2023 A new RFP will be issued FY23	Maka Casson- Fisher
329	Branding China	\$1,800,000	\$120,000	4	HRS 201B- 6(a)(5) HRS 201B- 7(a)(1) HRS201B- 7(b)(2)	Yes		\$329 (-5.8%) PPPD\$ 92,082 (-25.3%) Arrivals	reduce our presence in the China market until market conditions improve. Staff are in the process of determining wind down costs of the existing contract and exploring a partnership with DBEDT to	FY23 will need to be RFP and will be based on the outcomes of the planning being done by staff now.	Jadie Goo
331	Meetings, Conve Branding & Incentives - Sir Property		\$1,900,000	4	HRS201B- 6(a)(5) HRS201B- 7(a)(1) HRS201B- 7(a)(5) HRS201B- 7(a)(7)	Yes	The Meet Hawaii plan focuses on direct customer activities including FAMs, while also reevaluating and reprioritizing trade shows. Meet Hawaii remains nimble and has increased direct sales activities in MCI market segments that are producing lead opportunities for Hawaii now. Meet Hawaii will continue its ongoing communication and consultation with HTA to adjust as further appropriate.	2019: Global MCI \$904.7M Expenditures \$218.4 PPPD\$ 459,171 Arrivals 2020: Global MCI Expenditures - NA PPPD\$ - NA 132,442 Arrivals 2021: Global MCI Expenditures - TBD PPPD\$ - TBD 97,896 Arrivals	Satisfactory execution of the 2023 global MCI marketing and management plan including brand consistency, cultural authenticity, targeting mindful visitors/groups and high profile global events that are aligned with Hawaii's culture, natural resources and community. Recover travel demand in a safe, responsible, and regenerative manner and meet annual performance targets.	Contractor: Hawai'i Visitors & Convention Bureau Contract Term: 3/21/22 - 12/31/2025 No Options Method or Procurement: RFP	Ross Willkom

15

								FY 2023				T 1
Program Code	Budget Category	Program Title	FY2022 Budget (a/o May 31, 2022; see Note 2)	FY2023 - Draft Budget	Strat Plan Pillar	HRS Reference	DMAP Impl Initiative	Description	Past Performance & Data	Expected Future Benefits	Notes (includes examples of projects)	Staff Lead
339	Branding	Global Digital Marketing Strategy	\$713,000	\$0	4	HRS 201B- 6(a)(5) HRS 201B- 7(a)(1) HRS 201B- 7(b)(2)	Yes	Supports the efforts of HTA's Global Marketing Team in digital marketing, including the intellectual property data bank/digital assets library (Knowledge Bank) software licensing and consulting and staffing. Continuous improvements and maintenance and hosting of the Knowledge Bank.	Completed services/deliverables in support of HTA's Global Marketing Team Demonstrated good communication with HTA	Development services for data bank software licensing, consulting and staffing	FY22 Contractor: Hawai'i Visitors & Convention Bureau (Support Services) Contract expiration date: 6/29/2022 FY23: This was include in RFP in 22-01	ʻlwalani Kūaliʻi Kahoʻohano hano
350	Branding	Global Market Shared Resources	\$787,000	\$1,500,000	4	HRS 201B- 7(a)(1) HRS201B- 7(a)(2) HRS201B- 7(a)(8) HRS201B- 7(b)(2)	Yes	Funds will support the efforts of HTA's Global Marketing Team in digital marketing and project management services for platforms and programs, including the intellectual property data bank/digital assets library, destination website development; destination app development, maintenance and hosting; social media content management and reporting in collaboration; as wel as crisis communication.	2022: Still in progress  Completed services/deliverables in support of HTA's Global Marketing Team. Demonstrated good communication with HTA.  PR/Media Site:  2021: 32,783 Total Users / 35,382 Sessions / 47,552 Page Views  2020: 5,211 Total Users / 6,201 Sessions / 82,242 Page Views  2019: 36,046 Total Users / 42,519 Sessions / 140,652 Page Views	Development services for online marketing, social media and staffing.	Contractor: Hawai'i Visitors & Convention Bureau (Support Services) Contract expiration date: 6/29/2022 A new RFP for USA MMA which incl. Global Market Shared Resources was issued in FY22 with initial contract ending on 12/31/2024. Combined Global Digital Marketing Strategy FY23: This was include in RFP in 22-01	ʻlwalani Kūaliʻi Kahoʻohano hano
380	Branding	Marketing Opportunity Fund	\$293,000	\$0	4	HRS 201B- 7(a)(1) HRS201B- 7(a)(2) HRS201B-		Funds to support brand marketing and management efforts based on market conditions and opportunities.	In FY22, funds were used for Market Allocation Platform and IPW.	Stronger branding statement for Hawai'i	Contractor for MAP: Tourism Economics MAP Project Period: March - May 2022	Kalani Kaanaana
397	Branding	Memberships and Dues - Branding	\$160,000	\$160,000	4	HRS 201B- 7(a)(1) HRS 201B- 7(a)(2) HRS 201B- 7(a)(8) HRS 201B- 7(b)(2)	Yes	US Travel Assn: \$125,000 PATA Int'l: \$3,035 PATA HI Chapter: \$275 Destination Int'l: \$26,530	In FY22, HTA staff was able to participate in various networking events, educational seminars, and B2B meetings, hosted by USTA, PATA, and Destination Int'l.	Continue to receive market intelligence and training & networking opportunities	N/A	Kalani Kaʻanāʻanā & Todd Toguchi
398	Branding	Travel - Branding	\$50,000	\$53,000	4	HRS 201B- 7(a)(1) HRS 201B- 7(a)(2) HRS 201B- 7(a)(8)		Travel cost for the Brand Team. To monitor and evaluate the GMT events. Sales calls to the markets.	In FY22, HTA staff traveled to D.C., Japan, IPW, ESTO, Route Dev Conference, etc.	Contractor oversight and evaluation; relationship building with in-market partners.	Examples of Past Trips: travel for media blitz, trade missions, and sales calls in mainland US, Japan, Canada, Oceania, Korean, China, Taiwan, SE Asia, and Europe.	Kalani Kaanaana
934	Branding	State Employee Salaries - Branding	\$959,162	\$0	4	§201B-2	N/A	Salaries and wages.	N/A	Efficiently and effectively executing on programs.	Salaries for program staff are included in the Payroll area in FY23.	N/A
Subtotal	Branding		\$52,153,162	\$36,133,000								

16

Program Code	Budget Category	Program	FY2022 Budget	FY2023 - Draft Budget		HRS	DMAP Impl Initiative	Description	Past Performance & Data	Expected Future Benefits	Notes (includes examples of projects)	Staff Lead
	Judget dategory	Title	(a/o May 31, 2022; see Note 2)		Pillar Re	eference			,			
312	Sports	PGA Tour Contracts	\$2,177,889	\$1,800,000	Ι Δ Ι	201B- 3(a)(19)	No	Contract with the PGA Tour through 2022 to host golf tournaments and execute a marketing program. Through the Aloha Season program, the focus is to increase exposure and generate interest in golf as an activity while visiting Hawai'i. In addition, three professional golf events on three different islands (O'ahu, Maui and Hawai'i) will be supported. Additional funds include a PGA Season- long promotion of The Hawaiian Islands showcasing each event winner's invitation to play in Hawaii at the Sentry Tournament of Champions Event.	Economic Impact: \$10.05M Marketing Value: \$21.3M Charitable Donations: \$1,599,870  2021 Results Attendance: 1,833 Economic Impact: \$6.8M	Hawaii and marketing throughout the year on Golf Channel and PGAtour.com. Additionally, this contract allows HTA to build the foundation for a long-term relationship with the Tour and its lead	Contractor: PGA Tour, Inc. Contract term: 1/9/18 - 12/31/2022 No Options Sole Source	Ross Willkom
343	Sports	Lotte LPGA Championship	\$500,000	\$0	1 1	201B- 3(a)(19)	No	Contract with 141 Premiere to sponsor the Lotte Ladies Professional Golf Association Championship held in KoOlina, Oahu. Funding would help cover the broadcast of the event to a national and international audience as many LPGA stars are from countries that are Hawai'i's existing and emerging markets. Youth clinics and community engagement is also part of the festivities.	Economic Impact: \$7.1M Marketing Value: \$17.9M	N/A	N/A	Ross Willkom
378	Snorts	UH Athletics Branding Partnership	\$267,000	\$167,000		201B- 3(a)(19)	No	Partnership with the University of Hawaii Athletics Department to promote visitation to the Hawaiian Islands by highlighting UH Sporting Events and UH Athletes as Hawaii's Ambassadors. Includes sponsorship of the Big West Conference Basketball and Men's Volleyball Tournaments. Previous partnerships revolved around UH Football and Men's Volleyball games.		Conference Men's and Women's Basketball and Men's Volleyball Tournaments and marketing assets throughout these events. Also included	Contractor: Big West Conference  Contract term: 6/30/20 - 8/31/2023  No Options  Sole Source	Ross Willkom
		Sports Programs - Unallocated	\$1,500,000 \$4,444,889		4 3	201B- 3(a)(19)	No	FY23 funds available to sponsor sporting events that submit proposals to HTA for funding and meet HTA's sports marketing criteria. Example prior events include the Maui Invitational, Hawaii Bowl, LPGA Lotte Championship.		efforts across events and programs both large and small. Criteria for applicants seeking to obtain funding will include both	Contract Term: 7/1/22 - TBD  Options available  Method of Procurement: RFP	Ross Willkom

17

DRAFT

wan Tourism Aumorn	y
Budget Worksheet	
FY 2023	

							FY 2023				
Program Code	Budget Category Program Title	FY2022 Budget (a/o May 31, 2022; see Note 2)	FY2023 - Draft Budget	Strat Plan Pillar	HRS Reference	DMAP Impl Initiative	Description	Past Performance & Data	Expected Future Benefits	Notes (includes examples of projects)	Staff Lead
601	Safety and Security Visitor Assistance Programs	\$1,150,000	\$500,000	4	§201B-3(21) §201B-3(24)	No	assistance program through the end of	t CY2021 Oahu: 511 Cases / 1250 People Served  CY2021 Kauai: 96 Cases / 242 People Served	The Visitor Assistance Programs serve as an insurance policy to provide assistance to visitors in distress. Taking a negative experience and transforming it into a more positive one for a visitor directly impacts the brand. Continuing to fund these programs will add a layer of protection to the brand at a nominal cost for the incredible services rendered by the existing partners.	Contract Term: 6/25/21 - 12/31/22 Four (4) one-year options Soul Source	Ross Willkom
602	Safety and Security Crisis Management	\$100,000	\$100,000	4	§201B-3(24)	No	Funding will support crisis-related expenditures during the fiscal year. This funding will primarily be utilized to support ongoing COVID-related missions as assigned to the HTA through HI-EMA.	Funding went to support COVID-19 related missions in support of the Governor, HI-EMA, and the industry. This included operating a call center and supporting the airport contractors that were managed by DOT-Airports.		Per HRS §201B-3 (24), HTA is required to develop and implement emergency measures to respond to any adverse effects on the tourism industry.	Keith Regan
603	Safety and Security Lifeguard Program	\$200,000	\$200,000	3	§201B-3(21)	No	This program provided much needed support to the Junior Lifeguard program.	In 2019, the JR Lifeguard program had 2,870 participants and was active in all four counties. The City and County of Honolulu had 1,800 participants, Kauai County had 600 participants, Maui County had 270 participants, and Hawaii County had 200.	This program provided much needed support to the Junior Lifeguard program.	Ongoing discussions are happening with island Jr. Lifeguard programs for our youth.	Ross Willkom
604	Safety and Security Preventative Programs	\$100,000	\$0	3	§201B-3(21)	Yes	This program engaged DOT-Airport's advertising concessionaires to place PSAs in the baggage claim at all major airports throughout Hawaii. The primary message was focused on ocean safety for arriving visitors.	with no other ads in rotation. In addition, four static message boards and six brochure racks were provided to	help to support an increased frequency of ocean safety videos throughout all of Hawaii's major airports. Saving a life through education equates to tremendous positive benefits.	N/A	Ross Willkom
Subtotal	Safety and Security	\$1,550,000	\$800,000								

18

								FY 2023				
Program Code	Budget Category	Program Title	FY2022 Budget (a/o May 31, 2022; see Note 2)	FY2023 - Draft Budget	Strat Plan Pillar	HRS Reference	DMAP Impl Initiative	Description	Past Performance & Data	Expected Future Benefits	Notes (includes examples of projects)	Staff Lead
506	Tourism Research	Infrastructure Research (Accommodations and Airseats)	\$60,000	\$65,000	ALL	Tourism-related activities. (a ) (8) Tourism research and statistics (C) Provide tourism information (ii) The number of transient accommoda tion units available, occupancy rates, and room rates; (iii) Airline-	Yes	Hotel performance data	Monthly Hotel performance report (12)	The data is used to monitor hotel industry performance.	Hotel performance data: STR, Inc., annual subscription. Additional data were ordered during the pandemic. \$60,000 budgeted for FY22  Sole Source / Exemption	Caroline Anderson
935		State Employee Salaries - Research	\$33,119	\$0	ALL	§201B-2	N/A	Salaries and wages.	N/A	N/A	N/A	N/A
Subtotal	Tourism Research	Salaries - Research	\$93,119	\$65,000								
652	Planning	Planning Tools and Assessments	\$410,000	\$50,000	ALL	§201B- 3(a)(14)(17)( 20)		Planning tools to help communicate information to the public.	Past funds were used for a destination assessment, creation of a DMAP microsite to share activities of DMAPS, and creation of infographics. The destination assessment report will be issued in June 2022, DMAP microsite expected to be completed in Q3 2022, and creation of infographics will start in June 2022.	Increased understanding by residents of HTA's acitivites and value of tourism.	See past Performance/Data Small purchase	Caroline Anderson
653	Planning	Hotspot Mitigation	\$500,000	\$1,000,000	3	§201B- 3(a)(14)(17)	Yes	Planning and mitigation of hot spots/issues as identified in the DMAPs. Includes facilitation services.	In FY 22, HTA is working with the County of Kaua'i to conduct a mobility hub plan and County of Hawai'i for a Keaukaha pilot stewardship program.	Hotspot mitigation/resolutions per DMAP	RFP or HRS Govermental entity exemption	Caroline Anderson
654	Planning	Program Evaluation	\$500,000	\$50,000	ALL	§201B- 3(a)(14)(17)	Yes	events evaluation, development of	HTA's contract with PlayFly LLC, the company who was selected for the Festivals & Events Evaluation will begin in June 2022. No evaluation reports done yet. Funds to be used for continued dashboard creation of program data.	Measured activties that are easily digestable and available to the public. Creation of report cards and dashboards.	Not requesting funds for FY 23 for events/festivals evaluation as the FY 22 funds will last through FY 23 projects. Small Purchase RFQ for FY23 dashboards	Caroline Anderson

19

DRAFT

### Budget Worksheet FY 2023

			Γ				T	FY 2023	T	T	T	
Program Code	Budget Category	Program Title	FY2022 Budget (a/o May 31, 2022; see Note 2)	FY2023 - Draft Budget	Strat Plan Pillar	HRS Reference	DMAP Impl Initiative	Description	Past Performance & Data	Expected Future Benefits	Notes (includes examples of projects)	Staff Lead
655	Planning	Community Engagement	\$175,000	\$0	ALL	§201B- 3(a)(14)(17)	Yes	Engagement meetings/forums with community/industry on tourism development decisions, including industry and community input and feedback on identified topics. Includes development of materials to communicate information. There is remaining ARPA FY 22 funds that will be put towards FY23 activities. No FY 23 funds are required.	DMAP community engagement meetings were held in late 2021 on Maui and Lāna'i which did not require HTA.	Continued engagement and collaborative with community and industry per DMAPs	See past Performance/Data	Caroline Anderson
656	Planning	Community Tourism Collaborative	\$400,000	\$400,000		§201B- 3(a)(20); §201B- 7(a)(3), 7(a)(9)(b)(4)	Yes	Assist organizations through trainings and providing resources tp develop community mangement/stewardship plans and tourism product projects for their communities.	Collaboratives will take place in July 2022.	Community Management Action Plans and Tourism Projects to that provide for jobs, economic development, and improved visitor experiences.	Pohoiki Community Tourism Collaborative partnership with the County anticipated to begin in July 2022.  RFQ or HRS Exemption (Counties/Government entity and/or trainor/speaker)	Caroline Anderson
697	Planning	Memberships and Dues - Planning	\$3,200	\$1,000	ALL	N/A	Yes	Annual membership to Travel & Tourism Research Association and TTRA Chapter and the American Planning Association - Hawai'i Chapter	Travel and tourism research and data to understand the tourism landscape and markets, and	Networking and relationship building, travel and tourism research and data.	Travel and Tourism Research Association and TTRA Hawai'i Chapter: \$690 annual dues American Planning Association - Hawai'i Chapter - \$350	Caroline Anderson
698	Planning	Travel - Planning	\$17,000	\$20,000	ALL	N/A	Yes	The program anticipates travel needs to support community and industry outreach and inspection of DMAP activities and conference registration fees.	N/A	Engagement and outreach with community organizations, DMAP steering committees, county agencies, visitor industry, and evaluation of projects.	N/A	Caroline Anderson
Subtotal	Planning		\$2,005,200	\$1,521,000	)							
101	Administrative	Community-Industry Outreach & Public Relations Services	\$600,000	\$350,000	ALL	\$201B-3 (a)(17) \$201B-3 (a)(21) \$201B-3 (a)(22) \$201B-3 (a)(23) \$201B-3 (a)(24) \$201B-7 (9b)(1-5) \$201B-16	VES	Provides communications support to HTA's PAO, including a contract with HTA's current vendor (Anthology Media Group), as well as support for digital assets and other communications-related costs.	3. Helping to maintain Government relations, interagency, and county connectivity via communications, as well as keeping up to date with industry news as it relates to HTA in the Media and policies, and facilitating conversations and events around tourism	and programs. While the second milestone was created prior to the pandemic - when the Aloha Aina, Kukulu Ola and Community Enrichment Programs	Social media postings for the Community-Based Tourism and the Destination Management Action Plans (DMAPs) and resources like the Maemae Tool Kit. Anthology is also helping to create the structure for a speakers bureau to help promote the DMAPs.	Ilihia Gionson

20

	1				- 1	ı		FY 2023	T	T	Г	
Program Code	Budget Category	Program Title	FY2022 Budget (a/o May 31, 2022; see Note 2)	FY2023 - Draft Budget	Strat Plan Pillar	HRS Reference	DMAP Impl Initiative	Description	Past Performance & Data	Expected Future Benefits	Notes (includes examples of projects)	Staff Lead
103	Administrative	Hawaiitourismauthori ty.org	\$100,000	\$75,000	ALL	§201B-3 (a)(21)		Ongoing design, support, maintenance, and hosting of the HTA's primary website.	Anthology helped to create the HTA website, and provides ongoing maintenance and support. The team has been responsive when HTA's staff reached out for help and they met the expectations that were set forth in the contract. HTA's website did not experience any outages during 2020 and has handled the increased traffic throughout the COVID-19 pandemic.  Currently, most people are visiting hawaiitourismauthority.org for COVID-related information along with research data. Our website has been a useful tool for many visitors and residents during the pandemic.  covid-19-novel-coronavirus page traffic:  - January 1 - December 31, 2020 (total of 4,396,302 views of which 3,760,452 views were unique).  covid-19-updates page traffic:  - January 1 - December 31, 2020 (total of 1,153,010 views of which 852,449 views were unique).  - January 1 and October 24, 2021 (total of 1,682,212 views of which 1,223,749 were unique).  research/monthly-visitor-statistics page traffic:  - January 1 - December 31, 2019 (total of 17,789 views of which 14,535 views were unique).	the community pages.  With the reopen of our RFP, we've seen a total of 7,965 views. 7,073 of which were unique between January 1 and October 25, 2021.	The scope was reduced for 2021, and Anthology Marketing Group reduced their retainer fee from \$2,100/month to \$1,000/month for 2021. Monthly subscription fees remain the same for hosting (\$500/month), Swiftype (\$299/month), and Cloudflare (\$210/month). Additional requests beyond the scope will be charged on a per project basis. We intend to go out to bid on this once the current contract ends on 12/31/2021.	Keith Regan
901	Administrative	General and Administrative	\$648,700	\$648,700	ALL	§201B-2 §201B-11	YES	Administrative support costs include: 1) \$58,000 Computer Programs/Software; 2) \$35,000 Telephone; 3) \$35,000 Rental of Copy Machines; 4) \$80,000 IT Consultant, related purchases and miscellaneous IT expenses; 5) \$315,000 Audit and Federal Support.	Operated with efficiency. Volume attributed to Finance and/or Contracts team includes: 2020 Contracts/supplemental contracts executed or notifications: 411 2019 Contracts/supplemental contracts executed or notifications: 334 2020 Payments processed: 1884 2021 Payments processed: 950	Admin team will continue to support all programs throughout HTA in their execution, through processing of contract and non-contract encumbrances, processing payments, reporting financial information, working with the Department of the Attorney General, providing guidance to staff, federal compliance. Functions also include monitoring and responding to draft legislation, supporting the HTA Board and leadership, supporting and responding to preparation of information and requests from external parties that include legislative matters and State departments.  FY23 procurements through Small Purchase and RFP.		Keith Regan
930		State Employee Salaries - Admin	\$1,451,993	\$0	ALL	§201B-2 §201B-11	N/A	Salaries and wages.	N/A	Efficiently and effectively executing on programs.	Salaries for programl staff are included in the Payroll area in FY23.	N/A
998	Administrative	Travel - Admin	\$50,411			§201B-2 §201B-11	YES	Funding to support possible travel during the fiscal year by members of the administrative team.	Due to the COVID-19 pandemic, staff did not travel during fiscal year 2021Number of trips by admin staff during fiscal 2020: 32	Travel by admin team, including CEO, to support program efforts and meet with stakeholders.	Travel budget increased due to anticipated increase in travel. In the prior year, travel budget was decreased due to	Keith Regan
Subtotal 915	Administrative  Governance and Organization-Wide	Organization-Wide	<b>\$2,851,104</b> \$230,000			§201B-2	YES	Costs include: 1) \$150,583 Legal & Audit; 2) \$100,000 Support Contracts (Support in developing RFPs/Contracts)	N/A	Support of Board governance and oversight.		Keith Regan / Marc Togashi

21

Program Code	Budget Category	Program Title	FY2022 Budget (a/o May 31, 2022; see Note 2)	FY2023 - Draft Budget	Strat Plan Pillar	HRS Reference	DMAP Impl Initiative	Description	Past Performance & Data	Expected Future Benefits	Notes (includes examples of projects)	Staff Lead
919	Governance and Organization-Wide	Governance - Gen Board/Others	\$121,800	\$221,800	ALL	§201B-2	YES		Meeting minutes have been produced on schedule for all board and committee meetings.  Typically, there are four board members requiring travel support once per month.	Support of Board governance and oversight.	Expenditures based on historical spend in this BLI.  -Aloha Data Services for Board meeting minutes (\$576/meeting) -Increase in Board costs relating to AV support of Board meetings	Keith Regan
Subtotal	Governance and Organization-Wide		\$351,800	\$472,383								
931	Payroll	State Employees Fringe	\$1,191,493	\$0	ALL	§201B-2	YFS	Fringe benefit costs for all HTA State employees	Please see past performance and data for program 901 above.	Fringe benefits for staff. Efficient operations.	Expenditures based on salary/fringe calculations as provided for by the State.	Keith Regan
	Payroll	State Employee Salaries - All	\$0	\$2,633,917		§201B-2	YES	Salaries and wages.	Please see past performance and data for program 901 above.	Please see expected future benefits for program 901 above.	Expenditures based on salary schedule.	Keith Regan
Subtotal Total	Payroll		\$1,191,493 \$88,699,767									

Note 1: HTA's FY23 budget will be sourced from an appropriation of the State's General Funds. General Funds are typically subject to a restriction imposed by the Governor and B&F. In FY22, other General Fund-funded departments were subject to a

restriction that required B&F approval to release up to 7% of the Department's appropriation. HTA staff will work with B&F to minimize the impact of the FY23 restriction, whose percentage has not yet been determined.

Note 2: FY 2022 budget includes FY21 Board reso and TAT restart funds.

# Presentation, Discussion and Action on the Convention Center's Fiscal Year 2023 Budget

### 6.1 HCC Local Sales and Facility Budget FY2023 Presentation

## Hawai'i Convention Center



FY 2023 Local Sales & Marketing Budget

(BFCC Mtg June 28, 2022)

## FY 2023 Local Sales & Marketing

Expenses	FY 20 Budg		FY 2 Bud		Variance	CY 2020 Actual	CY 2020 Original Budget
Salaries & Benefits	58%	\$557,300	71%	\$379,500	\$177,800	\$357,800	\$707,200
Promotions, Advertising & Marketing	29%	\$282,600	10%	\$51,200	\$231,400	\$69,100	\$207,800
Maintenance Agreements	8%	\$83,800	13%	\$68,200	\$15,600	\$69,100	\$66,200
General & Administrative	2%	\$19,800	2%	\$22,500	(\$2,700)	\$5,100	\$23,300
General a manimistrative	2,0	Ψ13,000	2,0	<b>Ψ</b> 22,300	(\$\psi_j, \psi_0)	ψ3)100	Ų23,300°
Other	<u>3%</u>	\$24,800	<u>1%</u>	\$11,600	<u>\$13,200</u>	<u>(\$800)</u>	<u>\$8,000</u>
Total	100%	\$968,300	100%	\$533,000	\$435,300	\$500,300	\$1,012,500

## Hawai'i Convention Center



FY 2023
Facility
Budget

# FY 2022 Facility Budget

Budget Summary	FY 2023 Budget	FY 2022 Budget	Variance	CY 2020 Actual	CY 2019 Actual
Number of Events	200	100	100	55	238
Gross Revenue	\$13,041,400	\$7,701,500	\$5,339,900	\$7,785,800	\$16,866,900
Gross Expenses	\$18,448,300	\$13,218,900	\$5,229,400	\$9,934,000	\$17,649,200
Net Loss	(\$5,406,900)	(\$5,517,400)	\$110,500	(\$2,148,200)	(\$782,300)

# **Facility Revenue**

Revenue	FY 2023 Budget	FY 2022 Budget	Variance	CY 2020 Actual	CY 2019 Actual
Rent	\$3,076,000	\$2,093,800	\$982,200	\$2,786,600	\$2,692,100
	<b>40,010,000</b>	<del>+</del> = <b>,</b> =	<b>Ψ</b> σ σ σ σ σ σ σ σ σ σ σ σ σ σ σ σ σ σ σ	<i>+</i> <b>2</b> // <b>3 3</b> / <b>3</b>	<i>4</i> =/60=/=00
Food & Beverage	\$7,849,500	\$3,291,100	\$4,558,400	\$2,507,400	\$11,059,000
Event	\$2,050,400	\$2,299,600	(\$249,200)	\$2,407,700	\$2,880,100
	Ψ=,000,100	<i>¥</i> 2,233,633	(42 13)200)	ΨΞ, 107,700	Ψ2/000/100
Other	<u>\$65,500</u>	<u>\$17,000</u>	<u>\$48,500</u>	<u>\$84,000</u>	<u>\$235,700</u>
Total Revenue	\$13,041,400	\$7,701,500	\$5,339,900	\$7,785,700	\$16,866,900

# **Facility Expenses**

Expenses	FY 2023 Budget	FY 2022 Budget	Variance	CY 2020 Actual	CY 2019 Actual
Salaries & Benefits, OPS	\$5,959,300	\$5,001,300	\$958,000	\$4,231,100	\$5,034,300
Contracted Labor, OPS	\$1,924,800	\$1,645,700	\$279,100	\$578,100	\$1,806,400
F&B Direct & Indirect	\$5,006,300	\$2,532,500	\$2,473,800	\$1,973,500	\$6,750,100
Utilities	\$2,611,900	\$1,894,700	\$717,200	\$1,811,300	\$2,575,900
R&M, OPS Supplies	\$1,685,200	\$1,319,000	\$366,200	\$912,900	\$1,027,700
Other (Mgmt Fee; Insurance, G&A, Fixed Assets)	<u>\$1,260,800</u>	<u>\$825,700</u>	<u>\$435,100</u>	<u>\$427,100</u>	<u>\$454,800</u>
Total Expenses	\$18,448,300	\$13,218,900	\$5,229,400	\$9,934,000	\$17,649,200

# Breakdown of Salaries and Wages Increase YOY

- 1. Wage adjustments: Increase 34 hourly employees (housekeeping, landscaping, facilities and security) to market rates
- 2. Increase in facility staffing to service events

Year	FTE's Budgeted	FTE's Actual at EOY
FY 2023	87	TBD
FY 2022	78	63
CY 2021	55	52
CY 2020	90/25	55
CY 2019	86	78


- 3. 4% cost of living adjustment, no adjustments since April 2019, below 8.6% inflationary rate
- 4. Reinstate performance-based compensation, at 50% reduction of pre-COVID %'s
  - %'s range from 2.5% to 10%

## FY 2023 Budget Recap

Revenue:			
TAT Revenue		11,000,000	
		11,000,000	
Expenses:			
Local Sales & Marketing		968,300	
Facility Operations:			
Revenue	13,041,400		
Expense - Non-F&B	(13,442,000)		
Expense - F&B	(5,006,300)		
Subtotal	(5,406,900)	5,406,900	
Major Repairs & Maintenance		3,974,800	
HTA Allocation (Property Insurance, Studies)		650,000	
		11,000,000	

Note: Contract will shift from a payout basis of HTA reimbursing ASM for gross expenses to expenses net of revenues.

## Hawai'i Convention Center



FY 2023 Major R&M

## Repair & Maintenance Projects 6-Year Plan (page 1)

Project #	Project Title	"	Estimated roject Cost	 ior Fiscal, cl FY22 to date	R	Remaining FY22	FY23	FY24	FY25	FY26	FY27	Total
001	Rooftop Terrace Deck Repair	\$	64,000,000	\$ -	\$	-	\$ 64,000,000					\$ 64,000,000
002	Rooftop Terrace Deck Repair, Planning - 2018, 2020	\$	340,208	\$ 328,880	\$	11,328						\$ 340,208
003	Building Envelope Repairs (Kalākaua Kitchen, 3rd fl planters, planters, exterior paint)	\$	18,631,604	\$ 251,158	\$	8,189,126	\$ 10,191,320					\$ 18,631,604
007	Kitchen Hood Control Panel and Fire Suppression	\$	1,102,366	\$ 36,284	\$	557,944	\$ 508,138					\$ 1,102,366
008	F&B Refrigerator, 3rd floor (#348) Replacement	\$	319,004	\$ 14,047	\$	-	\$ -	\$ -	\$ 304,957			\$ 319,004
009	Slate Tile Repair	\$	2,142,108	\$ 12,963	\$	1,065,256	\$ 1,063,888					\$ 2,142,107
010	Chiller Replacement	\$	4,363,870	\$ 18,586	\$	30,000	\$ 4,315,284					\$ 4,363,870
_	Chiller Replacement Repairs	\$	275,000	\$ 86,429	\$	188,571						\$ 275,000
011	Ballroom Gutter, Foyer Transom Glass Repair and Soffit Repair	\$	10,635,599	\$ 25,873	\$	2,605,661	\$ 8,004,065					\$ 10,635,599
012	Parapet Roof Repairs	\$	2,959,559	\$ -	\$	-	\$ 2,959,559					\$ 2,959,559
	Parapet Roof Repairs	\$	45,000	\$ 10,404	\$	34,596						\$ 45,000
013	Ballroom Roof Repairs	\$	2,143,187	\$ 6,712	\$	1,330,429	\$ 806,046					\$ 2,143,187
014	Lobby Water Feature	\$	1,035,800	\$ 1,985	\$	-	\$ -	\$ 253,946	\$ 779,869			\$ 1,035,800
015	House Sound Audio System Upgrade	\$	1,344,650	\$ 9,183	\$	-	\$ 1,335,467					\$ 1,344,650
016	Camera, NVR and Access Control	\$	1,998,341	\$ 1,558,783	\$	439,558						\$ 1,998,341
017	Trellis Replacement	\$	5,000,000	\$ 4,147,239	\$	852,761						\$ 5,000,000
022	Chill Water Pipe Reinsulation	\$	250,000	\$ -	\$	250,000						\$ 250,000
023	Air Wall Repairs	\$	380,655	\$ -	\$	-	\$ 380,655					\$ 380,655
024	Roll-up Door Replacement	\$	225,000	\$ 23,656	\$	201,344						\$ 225,000
025	Ballroom and Meeting Room Wallpaper Replacement	\$	450,000	\$ -	\$	450,000						\$ 450,000
026	IT Network Upgrades	\$	125,000	\$ -	\$	-	\$ -	\$ 125,000				\$ 125,000
027	Ice Machines Replacement	\$	500,000	\$ -	\$	-	\$ -	\$ 500,000				\$ 500,000
028	Theatre 310 and 320 Furnishings Upgrade	\$	750,000	\$ -	\$	-	\$ -	\$ -	\$ 375,000	\$ 375,000		\$ 750,000
029	Theatre 310 and 320 Seating Upgrade	\$	500,000	\$ 155	\$	-	\$ -	\$ -	\$ 249,845	\$ 250,000		\$ 500,000

## Repair & Maintenance Projects 6-Year Plan (page 2)

Project #	Project Title	stimated roject Cost	incl	or Fiscal, FY22 to date	Re	emaining FY22		FY23		FY24	FY25	FY26		FY27	Total
030	FB China and Equipment Upgrade	\$ 3,500,000	\$	-	\$	-	\$	-	\$	-	\$ 3,500,000				\$ 3,500,000
031	Ala Wai Waterfall Repair	\$ 1,013,271	\$	1,985	\$	-	\$	-	\$	1,011,286					\$ 1,013,271
035	Stairwell 5 and 6 Repair, Temporary Repair	\$ 1,189,205	\$	15,930	\$	25,000	\$ 1	L,148,275							\$ 1,189,205
036	Water Intrusion Remediation	\$ 400,000	\$	10,106	\$	389,894									\$ 400,000
037	Exterior Security Camera Upgrade	\$ 150,000	\$	-	\$	150,000									\$ 150,000
040	Exterior Planter Repair	\$ 2,313,660	\$	-	\$	-			\$	2,313,660					\$ 2,313,660
041	Children's Courtyard Repair	\$ 250,000	\$	-	\$	-			\$	250,000					\$ 250,000
042	Kahakai/Atkins Drywell Rehabilitation	\$ 250,000	\$	-	\$	-						\$ 250,000			\$ 250,000
043	Air Handler Unit 9 and 10 Replacement	\$ 300,000	\$	-	\$	-						\$ 300,000			\$ 300,000
044	Fire Sprinkler Line Refurbishment	\$ 270,000	\$	-	\$	-						\$ 70,000	\$	100,000	\$ 170,000
045	Escalator and Elevator Refurbishment	\$ 1,000,000	\$	-	\$	-						\$ 200,000	\$	200,000	\$ 400,000
046	LED Light Upgrade	\$ 1,700,000	\$	-	\$	-			\$	500,000	\$ 200,000	\$ 500,000	\$	500,000	\$ 1,700,000
047	Lighting Control System Replacement	\$ 200,000	\$	-	\$	-	\$	200,000							\$ 200,000
048	Electrical Harmonics Testing	\$ 100,000	\$	-	\$	-						\$ 100,000			\$ 100,000
049	Main Kitchen Dishwasher Replacement	\$ 300,000	\$	-	\$	-	\$	300,000							\$ 300,000
050	Main Kitchen Flooring Replacement	\$ 2,000,000	\$	-	\$	-							\$ :	2,000,000	\$ 2,000,000
051	PBX System Replacement	\$ 50,000	\$	-	\$	-						\$ 50,000			\$ 50,000
052	Ride-on Sweeper Replacement	\$ 55,000	\$	-	\$	-	\$	55,000							\$ 55,000
053	Forklift	\$ 25,000	\$	-	\$	-			\$	25,000					\$ 25,000
054	Boardroom Upgrade	\$ 1,000,000	\$	-	\$	-					\$ 1,000,000				\$ 1,000,000
055	Elevator #2 Upgrade	\$ 250,000	\$	-	\$	-			\$	250,000					\$ 250,000
056	Lobby Glass Panels	\$ 170,000	\$	-	\$	16,000	\$	154,000							\$ 170,000
	GRAND TOTAL	\$ 136,003,087	\$ 6,	,560,358	\$1	6,787,468	\$ 95	,421,697	\$ .	5,228,892	\$ 6,409,671	\$ 2,095,000	\$ :	2,800,000	\$ 135,303,086

## Repair & Maintenance Projects ARPA Funding

- Stairwell 5 and 6 Repairs; \$1,189,205; Qtr end June 2023
- Chiller Replacement; \$4,363,870; Qtr end Sept 2023
- Parapet Roof Repairs; \$2,959,559; Qtr end June 2023
- Kitchen Hood Control Panel and Fire Suppression Upgrade; \$1,102,366; Qtr end Dec 2022
- Air Wall Repairs; \$380,655, Qtr end Dec 2022
- TOTAL: \$9,995,655

### Major Repairs & Maintenance Current and Priority Projects

#### • CUMMING managed projects

- Building Envelope Repairs Kalakaua Kitchen Wall, 3rd fl
   Planters, Exterior Building Painting; \$18.7M, FY22
- Kitchen Fire Suppression System, \$684k, FY22
- Kitchen Hood Control Panels Replacement; \$390k, FY22
- Slate Tile Repairs; \$2.2M, FY22
- Chiller Replacement; \$4.4M, FY23
- F&B Refrigerator Replacement; \$320k, FY25

#### • New PM/CM managed projects

- Rooftop Terrace Deck Temporary Repair, \$15M, FY22
- Ballroom Gutter, Foyer Transom Glass and Soffit Repair and Upgrade, \$10.6M, FY23
- Ballroom Roof Repairs, \$3.2M, FY23
- House Sound Audio System Upgrade, \$1.4M, FY23
- Main Kitchen Dishwasher Replacement, \$300k, FY23

#### New PM/CM managed projects (cont.)

- Parapet Roof Repairs, \$3M, FY23
- LED Lighting and Control System Upgrade, \$1.9M, FY24
- Lobby Water Feature, \$1.1M, FY24
- Ala Wai Waterfall Repair, \$1.1M, FY24
- Exterior Planter Repair, \$4M, FY24
- Children's Courtyard Repair, \$250k, FY24
- Replace Air Handler Unit 9 and 10, \$300k, FY25
- Kahakai/Atkinson Drywell Rehabilitation, \$250k, FY26
- Fire Sprinkler Line Refurbishment, \$370k, FY26
- Boardroom Upgrade, \$1M, FY26
- Escalator and Elevator Refurbishment, \$1.6M, FY26
- Main Kitchen Flooring Replacement, \$2M, FY27

### Major Repairs & Maintenance Current and Priority Projects

#### HCC managed projects

- Exterior Security Camera System; \$150k, FY22
- Chill Water Pipe Re-insulation; \$250k, FY22
- Air Wall Repairs; \$400k, FY22
- Ballroom and Meeting Room Wallpaper
   Replacement; \$450k, FY23
- Water Intrusion Remediation; \$400k, FY23
- Forklift Replacement; \$25k, FY23
- Roll-up Door Replacement; \$225k, FY24
- Elevator #2 Upgrade; \$250k, FY24

- Ice Machine Replacement; \$500k, FY24
- IT Network Upgrades; \$125k, FY24
- Ride-on Sweeper Replacement; \$55k, FY24
- Theatre 310 and 320 Furnishing and Seating Upgrade;
   \$1.25M, FY25
- F&B China and Equipment Upgrade; \$3.5M, FY25
- Electrical Harmonics Testing and Repair; \$100k, FY26
- PBX System Replacement; \$200k, FY26

## Repair & Maintenance Projects In Process

Issued Request for Qualifications (RFQ) and Request for Proposals (RFP):

- Construction Management Project Management Services for HCC construction projects
  - Target award end July 2022
- Exterior Security Camera System, \$150,000
  - Target award August 2022
- Kitchen Fire Suppression System Replacement, \$684,000
  - Target award end July 2022
- Kitchen Hood Control Panels Replacement, \$390,000
  - Target award end July 2022

## Repair & Maintenance Projects Completed

- Boiler Replacement; \$585k, completed 2020
- Ala Wai Waterfall Repairs; \$185k, completed 2020
- Chiller 4 Repairs; \$55k, completed 2020
- #320 Roof Repairs; \$1.4M, completed 2020
- Banquet Chairs and Facility Equipment Upgrade; \$2.25M, completed 2020
- Cooling Tower Replacement; \$3.2M, completed 2021
- Theatre LED Lighting Upgrade; \$77k, completed 2021
- Roof Overflow Drain Repairs; \$16k, completed 2021
- Jockey Chiller Repairs; \$28k, completed 2021
- ADA Lift Replacement, \$71.5k, completed 2021
- Emergency Generator Repairs, \$32k, completed 2021
- Window Repairs Vandalism, \$177k, completed 2021
- Leak Repairs December 2021 / January 2022, \$396k, completed 2022
- Chiller Repairs \$69.3k, completed 2022
- Trellis Renovation \$4.65M, completed 2022



### **FY 2023 HCC Budget Summary**

	FY 2023 Budget	FY 2022 Budget	Variance	CY 2020 Actual	CY 2019 Actual
Definite Room Nights	22,985	31,181*	?	0	132,104
Facility Occupancy	29%	20%	9%		32%
Facility # of Events	200	100	100	55	238
Facility Gross Revenue	\$13,041,400	\$7,701,500	\$5,339,900	\$7,785,700	\$16,866,900
Facility Gross Expenses	\$18,448,300	\$13,218,900	\$5,229,400	\$9,824,600	\$17,649,200
Facility Net Loss	(\$5,406,900)	(\$5,517,400)	\$110,500	(\$2,038,900)	(\$782,300)
Local S&M Gross Expenses	(\$968,300)	(\$533,000)	(\$435,300)	(\$500,000)	(\$5,315,000)
HCC Net Loss	(\$6,375,200)	(\$6,050,400)	(\$324,800)	(\$2,538,900)	(\$6,097,300)

**6.2** HCC Local Sales & Marketing Budget FY2023



1801 Kalākaua Avenue, Honolulu, Hawai'i 96815 kelepona tel (808) 943-3500 kelepa'i fax (808) 943-3599 kahua pa'a web hawaiiconvention.com

# ASM HAWAI'I CONVENTION CENTER LOCAL SALES & MARKETING BUDGET FY23

Hawai'i Convention Center Local Sales and Marketing Budget FY23 06.20.22

Two years post the start of the pandemic, the Hawaii Convention Center (HCC) is excited to be working on events with no restrictions since March 26, 2022. Since January 2022 we have been experiencing the momentum of the return of events to the HCC. During the fiscal year ending June 30, 2023 (FY23), we are budgeting for 200 events, including 12 offshore citywide and 188 local, which equates to close to prepandemic levels. The 12 offshore events include associations, corporate and sporting citywide events. The return of the Japanese international market remains missing in the FY23 budget.

Local sales include small local meetings, banquets, concerts, festivals, tradeshows and sporting events. Historically local events have generated approximately \$7 million in revenue, or 42% of normal year (pre-pandemic) gross revenues. Post pandemic, the short-term local market will be key to restoring operations and revenue growth at HCC until we see the return of increased offshore citywide and international markets. We will work collaboratively with the Hawai'i Tourism Authority and its partners to assist us in marketing to the local market.

Our FY23 budget is \$968,300 which is \$435,300 (82%) more than the FY22 reforecast and budget of 533,000. The year over year increase in the budget is primarily due to the following:

- 1. Salaries, Wages and Benefits, \$177,800 increase.
  - a. Addition two FTEs.
    - Contracting Manager whose primary responsibility will be to assist the local sales managers and HVCB Meetings,
       Conventions and Incentives team drafting license agreements, contract execution, space changes freeing up sellers time to sell.
    - ii. Administrative Assistant to assist the entire local sales team.
  - b. After going more than three years without any pay increases, we have included a 4% cost of living increase.
  - c. After going more than three years without any bonuses, we have reinstated bonuses for Managers and up at a 50% reduction of prior percentages.
- 2. Marketing, \$206,400 increase. HCC will be creating 3 special event promotions (Holiday Concert, Mother's Day, and Hawaiian Music Festival) and seeking \$50,000 to market/start-up these events which are expected to generate an overall positive event return on investment and involve the local community.

- 3. Maintenance Agreements, \$15,600 increase. Due to ASM Global Insights, customer engagement survey tool and Microsoft license fees.
- 4. Meetings & Conventions, \$12,700 increase. Travel to ASAE, IAEE and PCMA as requested by and to support HVCB.

HAWAII CONVENTION CENTER LOCAL SALES & MARKETING JULY 1, 2022 TO JUNE 30, 2023 Lead Income Statement

	Budget
Operating Expenses	
Employee Salaries and Wages	443,100
Benefits	114,200_
Net Employee Wages and Benefits	557,300
Marketing	257,600
Advertising	25,000
Maintenance Agreements	83,800
General and Administrative	19,800
Meetings & Conventions	18,700
Utilities	3,600
Other	2,500
Marketing Flexibility Fund	
Total Operating Expenses	968,300

Acct#	Account Title	Itemized Amounts / Descriptions		Budget
70005	Salaries-Exempt	See Facility Salary Detail	\$ 355,700	\$ 355,700
70006	Wages-Nonexempt	See Facility Salary Detail	\$ 50,000	\$ 50,000
70008	OT-Nonexempt	See Facility Salary Detail	\$ 900	\$ 900
70205	Bonus-Performance	See Facility Salary Detail	\$ 36,500	\$ 36,500
71005	Payroll Taxes	See Facility Salary Detail	\$ 38,900	\$ 38,900
71105	Benefits	See Facility Salary Detail	\$ 56,900	\$ 56,900
71205	401 (k)	See Facility Salary Detail	\$ 8,400	\$ 8,400
71505	Workers Compensation	See Facility Salary Detail	\$ 10,000	\$ 10,000
73010	Professional Fees-Legal	Contract Related Legal Fees	\$ 1,200	\$ 1,200
73050	Payroll Fees	ADP Payroll Processing (ASM)	\$ 1,100	\$ 2,600
		Workday (ASM)	\$ 1,500	
73055	Meals & Entertainment	\$500/mo	\$ 6,000	\$ 6,000
73060	Meetings & Conventions	IAVM-July	\$ 2,000	\$ 12,700
		ASAE-Aug	\$ 3,300	
		IAEE-Dec	\$ 3,300	
		PCMA-Jan	\$ 4,100	
73065	Dues & Subscriptions	Exec Women Intl (1)	\$ 300	\$ 1,900
		HI Japanese Chamber Of Commerce	\$ 400	
		IAEE	\$ 900	
		Local Memberships (TN & HE)	\$ 300	
73095	Rental Office Equipment	Toshiba Copier Lease & Usage @ \$250/month	\$ 3,000	\$ 3,000
73100	Office Supplies	Office Supplies	\$ 1,000	\$ 1,000
73105	Printing & Stationary	Posters/Signage	\$ 3,000	\$ 6,800
		Business Cards	\$ 2,000	
		Keyboard Calendar	\$ 800	
		Other	\$ 1,000	
73125	Photography	Carbon Offset Sizzle video	\$ 5,000	\$ 13,600
		Event Photography (5 events @ \$600/fee)	\$ 3,000	
		Food Photography	\$ 2,000	
		Headshots for staff	\$ 1,000	
		Shutterstock - stock photos	\$ 300	
		Other	\$ 2,300	
73130	Advertising & Marketing	Local Advertising & Marketing	\$ 25,000	\$ 25,000

Acct#	Account Title	Itemized Amounts / Descriptions		Budget
73140	Web Development & Maintenance	MeetHawaii.com (HCC portion of website)	\$ 12,000	\$ 22,400
	·	HCC Microsite - Asian	\$ 3,800	
		HCC Microsite - Event Calendar	\$ 300	
		Holiday e-Card	\$ 2,550	
		DropBox Business	\$ 900	
		Sketch-Up license	\$ 600	
		Adobe Software	\$ 630	
		SSL Wildcard Certificate	\$ 400	
		HCC Blog Site Domain Renewal	\$ 400	
		Flipbook Software \$25/mo	\$ 300	
		ZOOM Pro license	\$ 300	
		Vimeo subscription	\$ 100	
,		Blog Spam Blocker-Akismet @ \$10/mo	\$ 120	
73215	Promotional	Sponsorships		\$ 197,600
		May Day	\$ 2,500	
		Na Hoku Gala	\$ 2,500	
		Joy of Sake	\$ 1,000	
		Hawaii Food & Wine Festival	\$ 10,000	
		Chopsticks & Wine Festival	\$ 2,500	
		Amenities @ \$175/mo	\$ 2,100	
		Carbon Offset Promotion	\$ 2,000	
		Client Mahalo/New Business Reception	\$ 25,000	
1		New Business Promos-Holiday Concert, 12/22	\$ 50,000	
		New Business Promos-Mother's Day, 5/23	\$ 50,000	
		New Business Promos-Hawaiian Music Festival, 9/23	\$ 50,000	
73275	Computer Expense	Computer Exepnses	\$ 1,000	\$ 1,000
73295	Employee Training	USI Training	\$ 2,000	\$ 2,300
	• •	Litmos On-line Training (ASM)	\$ 300	
75105	Maintenance Agreements	Concept 3D On-line map hosting fee	\$ 36,000	\$ 83,800
	-	Concept 3D Panoramic hosting fee	\$ 1,500	
		USI Software License, Hosting, Maintence and Packages	\$ 30,700	
		ASM Global Insights	\$ 7,800	
		Regional Corporate Marketing Support	\$ 4,700	
		Microsoft License (ASM) @\$625/user, 5 users	\$ 3,100	
78205	Telephone	Cell / iPad Service, AT&T @ \$300/mo	\$ 3,600	\$ 3,600
79005	Community Relations	Limtiaco @ \$2,000/mo	\$ 24,000	\$ 24,000
79905	Miscellaneous Expenses	Miscelleneous Expenses	\$ 1,500	 1,500
90090	FF & E Expense	FF & E	\$ 1,000	\$ 1,000
	550	JULY 1, 2022 TO JUNE 30, 2023		\$ 968,300

#### HAWAII CONVENTION CENTER LOCAL SALES & MARKETING JULY 1, 2022 TO JUNE 30, 2023 Lead Income Statement - Comparison

·	
	Budget
Employee Salaries and Wages	443,100
Benefits	114,200_
Net Employee Wages and Benefits	557,300
Marketing	257,600
Advertising	25,000
Maintenance Agreements	83,800
General & Administrative	19,800
Meetings & Conventions	18,700
Utilities	3,600
Other	2,500
Total Operating Expenses	968,300

One Year	Variance	Percentage
Prior	More	Change
FY 2022	1	Increase
Reforecast	(Less)	(Decrease)
269,064	174,036	65%
77,339	36,861	48%
346,403	210,897	61%
55,226	202,374	366%
28,719	(3,719)	-13%
67,800	16,000	24%
25,949	(6,149)	-24%
3,430	15,270	445%
3,806	(206)	-5%
1,667	833	50%
533,000	435,300	82%

One Year	Variance	Percentage
Prior	More	Change
FY 2022	1	Increase
Budget	(Less)	(Decrease)
295,900	147,200	50%
83,600	30,600	37%
379,500	177,800	47%
51,200	206,400	403%
	- 25,000	0%
68,200	15,600	23%
22,500	(2,700)	-12%
6,000	12,700	212%
3,600	) -	0%
2,000	500	25%
533,000	435,300	82%

#### HAWAII CONVENTION CENTER LOCAL SALES & MARKETING JULY 1, 2022 TO JUNE 30, 2023 Lead Income Statement - Comparison

	Budget
Employee Salaries and Wages	443,100
Benefits	114,200
Net Employee Wages and Benefits	557,300
Marketing	257,600
Advertising	25,000
Maintenance Agreements	83,800
General & Administrative	19,800
Meetings & Conventions	18,700
Utilities	3,600
Other	2,500
Total Operating Expenses	968,300

Three Years	Variance	Percentage
Prior	More	Change
CY 2020	/	Increase
Actual	(Less)	(Decrease)
270,487	172,613	64%
_87,279	26,921	31%
357,766	199,534	56%
66,085	191,515	290%
3,047	21,953	720%
69,107	14,693	21%
5,110	14,690	287%
(4,824)	23,524	-488%
3,970	(370)	-9%
	2,500	0%
500,261	468,039	94%

Four Years	Variance	Percentage
Prior	More	Change
CY 2019	/	Increase
Actual	(Less)	(Decrease)
1,399,583	(956,483)	-68.34%
405,418	(291,218)	-71.83%
1,805,001	(1,247,701)	-69.12%
918,984	(661,384)	-71.97%
306,890	(281,890)	-91.85%
73,559	10,241	13.92%
70,429	(50,629)	-71.89%
563,755	(545,055)	-96.68%
7,047	(3,447)	-48.91%
7,608	(5,108)	-67.14%
5,251,866	(4,283,566)	-81.56%

#### HAWAII CONVENTION CENTER LOCAL SALES & MARKETING JULY 1, 2022 TO JUNE 30, 2023

Acct#	Account Title	Budget
70005	Salaries-Exempt	\$ 355,700
70006	Wages-Nonexempt	\$ 50,000
70008	OT-Nonexempt	\$ 900
70205	Bonus-Performance	\$ 36,500
71005	Payroll Taxes	\$ 38,900
71105	Benefits	\$ 56,900
71205	401 (k)	\$ 8,400
71505	Workers Compensation	\$ 10,000
71705	Vacation Expense	\$ 
73010	Professional Fees-Legal	\$ 1,200
73015	Professional Fees-Other	\$ _
73050	Payroll Fees	\$ 2,600
73055	Meals & Entertainment	\$ 6,000
73060	Meetings & Conventions	\$ 12,700
73065	Dues & Subscriptions	\$ 1,900
73070	Postage	\$ -
73095	Rental Office Equipment	\$ 3,000
73100	Office Supplies	\$ 1,000
73105	Printing & Stationary	\$ 6,800
73125	Photography	\$ 13,600
73130	Advertising & Marketing	\$ 25,000
73140	Web Development & Maintenance	\$ 22,400_
73215	Promotional	\$ 197,600
73220	Attendance Promotion	\$ -
73255	Sales & Use Tax	\$ _
73275	Computer Expense	\$ 1,000
75105	Maintenance Agreements	\$ 83,800
78205	Telephone	\$ 3,600
79005	Community Relations	\$ 24,000
79905	Miscellaneous Expenses	\$ 1,500
90090	FF & E Expense	\$ 1,000

Total

\$

968,300

One Year	Variance	Percentage					
Prior	More	Change					
FY 2022	/	Increase					
Reforecast	(Less)	(Decrease)					
255,064	100,636	39%					
-	50,000	-					
	900	-					
14,000	22,500	161%					
18,236	20,664	113%					
32,463	24,437	75%					
4,996	3,404	68%					
10,080	(80)	-1%					
11,564	(11,564)	-100%					
100	1,100	1100%					
963	(963)	-100%					
355	2,245	632%					
277	5,723	2066%					
3,153	9,547	303%					
703	1,197	170%					
-		-					
1,870	1,130	60%					
197	803	408%					
17,356	(10,556)	-61%					
3,189	10,411	326%					
28,719	(3,719)	-13%					
9,237	13,163	143%					
30,236	167,364	554%					
-	-						
3,405	(3,405)	-100%					
1,000	-						
67,800	16,000	24%					
3,806	(206)	-5%					
12,564	11,436	91%					
-	1,500	-					
1,667	(667)	-40%					
\$ 533,000	\$ 435,300	82%					

One Year	Variance	Percentage
Prior	More	Change
FY 2022	1	Increase
Budget	(Less)	(Decrease)
269,900	85,800	32%
	50,000	-
	900	
26,000	10,500	40%
28,400	10,500	37%
40,500	16,400	40%
8,100	300	4%
6,600	3,400	52%
-	-	
1,200	-	-
-	-	-
1,100	1,500	136%
2,500	3,500	140%
3,500	9,200	263%
1,600	300	19%
-	-	
3,000	-	
1,000	-	-
13,600	(6,800)	-50%
8,700	4,900	56%
-	25,000	•
22,200	200	1%
7,100	190,500	2683%
	1	•
	•	
1,000	-	
68,200	15,600	23%
3,600	-	-
13,200		
1,000	10,800	82%
	10,800 500	82% 50%
1,000		

### HAWAII CONVENTION CENTER LOCAL SALES & MARKETING

	JULY 1, 2022 TO JUNE 30, 2023		Three Years Prior CY 2020	Variance More /	Percentage Change Increase	Four Years Prior CY 2019	Variance More /	Percentage Change Increase
Acct#	Account Title	Budget	Actual	(Less)	(Decrease)		(Less)	(Decrease)
70005	Salaries-Exempt	\$ 355,700	265,890	89,810	34%	1,094,619	(738,919)	-68%
70006	Wages-Nonexempt	\$ 50,000	4,106	45,894	1118%	228,991	(178,991)	-78%
70008	OT-Nonexempt	\$ 900	18	882	4900%	2,908	(2,008)	-69%
70205	Bonus-Performance	\$ 36,500	473	36,027	7617%	73,065	(36,565)	-50%
71005	Payroll Taxes	\$ 38,900	12,482	26,418	212%	135,629	(96,729)	-71%
71105	Benefits	\$ 56,900	45,524	11,376	25%	153,799	(96,899)	-63%
71205	401 (k)	\$ 8,400	6,900	1,500	22%	27,077	(18,677)	-69%
71505	Workers Compensation	\$ 10,000	9,813	187	2%	12,813	(2,813)	-22%
71705	Vacation Expense	\$ -	12,560	(12,560)	-100%	76,100	(76,100)	-100%
73010	Professional Fees-Legal	\$ 1,200	209	991	474%	-	1,200	-
73015	Professional Fees-Other	\$ -	18	(18)	-100%	1,130	(1,130)	-100%
73050	Payroll Fees	\$ 2,600	765	1,835	240%	4,455	(1,855)	-42%
73055	Meals & Entertainment	\$ 6,000	326	5,674	1740%	7,112	(1,112)	-16%
73060	Meetings & Conventions	\$ 12,700	(5,150)	17,850	-347%	556,643	(543,943)	-98%
73065	Dues & Subscriptions	\$ 1,900	(32)	1,932	-6038%	13,949	(12,049)	-86%
73070	Postage	\$	17	(17)	-100%	1,209	(1,209)	-100%
73095	Rental Office Equipment	\$ 3,000	3,000		-	2,400	600	25%
73100	Office Supplies	\$ 1,000	41	959	2339%	906	94	10%
73105	Printing & Stationary	\$ 6,800	237	6,563	2769%	20,651	(13,851)	-67%
73125	Photography	\$ 13,600	18,877	(5,277)	-28%	28,411	(14,811)	-52%
73130	Advertising & Marketing	\$ 25,000	3,047	21,953	720%	306,890	(281,890)	-92%
73140	Web Development & Maintenance	\$ 22,400	31,909	(9,509)	-30%	91,905	(69,505)	-76%
73215	Promotional	\$ 197,600	(927)	198,527	-21416%	628,032	(430,432)	-69%
73220	Attendance Promotion	\$ -	(528)	528	-100%	54,444	(54,444)	-100%
73255	Sales & Use Tax	\$ 	855	(855)	-100%	16,255	(16,255)	-100%
73275	Computer Expense	\$ 1,000		1,000	-	2,902	(1,902)	-66%
75105	Maintenance Agreements	\$ 83,800	69,107	14,693	21%	73,559	10,241	14%
78205	Telephone	\$ 3,600	3,970	(370)	-9%	7,047	(3,447)	-49%
79005	Community Relations	\$ 24,000	16,754	7,246	43%	50,576	(26,576)	-53%
79905	Miscellaneous Expenses	\$ 1,500	•	1,500	-	7,608	(6,108)	-80%
90090	FF & E Expense	\$ 1,000	-	1,000	_	-	1,000	-
	Total	\$ 968,300	\$ 500,261	\$ 468,039	94%	\$ 5,251,866	\$ (4,283,566)	-82%

### **6.2** HCC Facility Budget FY2023



1801 Kalākaua Avenue, Honolulu, Hawai'i 96815 kelepona tel (808) 943-3500 kelepa'i fax (808) 943-3599 kahua pa'a web hawaiiconvention.com

# ASM HAWAI'I CONVENTION CENTER FACILITY BUDGET FY23

June 20, 2022

Hawai'i Convention Center Facility Budget FY22 v06.20.22

Two years post the start of the pandemic, the Hawaii Convention Center (HCC) is excited to be working on events with no restrictions since March 26, 2022.

#### Net Loss

Since the start of 2022 we have been experiencing the momentum of the return of local events to HCC, but it will take time to reach pre-pandemic financial results due to softer sales from all other markets during the pandemic. The fiscal year ending June 30, 2023 (FY23) will be a transitionary year with no international events in FY23. Pre-pandemic the international market brought in approximately \$2M in gross revenues. The budgeted total net loss for FY23 amounts to \$5.4M which is \$594k more than the FY22 reforecast and \$111k less than FY22 budget.

#### <u>Revenue</u>

During FY23 we are budgeting for 200 events, including 12 offshore citywide and 188 local events, which equates to close to pre-pandemic levels. The 12 offshore citywide events include associations, corporate and sporting events and amounts to \$3.8M in gross revenues and represents 30% of total FY23 gross revenues.

Local sales include small local meetings, banquets, concerts, festivals, tradeshows, and sporting events. Post pandemic, the short-term local market will be key to restoring operations and revenue growth at HCC until we see the return of increased offshore citywide and international events. Historically local events have generated approximately \$7 million in revenue, or 42% of normal year (pre-pandemic) gross revenues. The 188 local events budgeted in FY23 amounts to \$8.9M in gross revenues which now represents 69% of total gross revenues. We anticipate an increase in local events due to the lack of citywide events we normally have on the calendar. This allows our local sales team to book more short-term business by having more available dates to select from.

The return of the high revenue yielding Japanese international market remains missing in the FY23 budget. We currently have no tentative events on the books during this period with this market slowly reopening.

Total gross revenues for FY23 is \$13M compared to the FY22 reforecast of \$7M and the FY22 budget of \$7.7M.

#### **Expenses**

Total operating expenses amounts to \$12.4M in FY23 compared to the FY22 reforecast of \$8.8M and the FY22 budget of \$8.6M.

The increase in the FY23 budget vs FY22 reforecast is primarily due to the following:

1. Salaries, Wages & Benefits, a net \$1.8M increase compared to FY22 reforecast and \$1.9M compared to the FY22 budget. As business increases to close to pre-pandemic levels it is

necessary to restore positions to service events while maintaining increased sanitation standards.

- a. FTE count increases by 9.55 to 87.35 in FY23 budget from 77.80 in FY22 budget for new positions, see Salaries detail schedule. As we have done historically, we will only move to hire new staff as warranted by business needs.
- b. Pay adjustments to market levels for 34 hourly Utility Cleaners, Landscapers and Security Officers, positions that often remain vacant because we are unable to pay a competitive wage. This situation only worsens by incurring overtime pay, paying more for contract labor to fill the vacant positions and dealing with operational issues of training and retraining revolving contract labor.
- c. After going three years without any pay raises since 2019 we have included a cost of living adjustment of 4% which is still less than the current year inflationary rate of 8.6%
- d. After going three years without any bonuses, we have reinstated bonuses for Managers and up at a 50% reduction of pre-COVID bonus percentages.
- 2. Contracted Services, a \$474k increase compared to FY22 reforecast and \$186k increase compared to the FY22 budget.
  - a. Rates increases expected ranging from 3 12% based upon market research and soon to be issued Request for Proposal (RFP). RFP last issued in 2014.
  - b. Directly commensurate with the increase in business.
- 3. Repairs & Maintenance (R&M), a \$269k increase compared to FY22 reforecast and \$252k increase compared to the FY22 budget.
  - a. Fire alarm system repairs including a tamper value relocation and duct removal, \$20k.
  - b. Generator, Main Air Compressor and Boiler maintenance new services, \$13k
  - c. State internal audit expected for escalator/elevators, \$67k and Liftnet elevator software, \$6k.
  - d. Security camera/access control maintenance software, \$60k.
  - e. Upgrades to Cloud for USI, event management system, \$6k.
  - f. Upgrade to Clouse for reader boards, \$30k.
  - g. Overall product and labor price increases
- 4. Supplies, a \$171k increase compared to FY22 reforecast and \$103k increase compared to the FY22 budget.
  - a. \$71k for necessary HVAC filters
  - b. Directly commensurate with the increase in business.
  - c. Overall product price increases.
- 5. Utilities, a \$342k increase compared to FY22 reforecast and \$717k increase compared to the FY22 budget. The increase is directly commensurate with the increase in business and increase in rates due to increased price of oil and war in Ukraine.

- 6. Other, a \$113k compared to FY22 reforecast and \$105k increase compared to the FY22 budget. The \$105k increase is curating services for 3 museum cases we plan to change out and enhance in FY23.
- 7. Management fees, a \$144k increase compared to FY22 reforecast and \$10k increase compared to the FY22 budget. HCC is not expecting to make certain performance incentive goals during FY22.
- 8. F&B Overhead, a \$584k increase compared to FY22 reforecast and \$469k increase compared to the FY22 budget.
  - a. FTE count increases by 1. 12 in FY23 budget compared to 11 in FY22 budget. As we have done historically, we will only move to hire new staff as warranted by business needs.
  - b. Also, directly commensurate with the increase in business.
- 9. Fixed Asset Purchases, a \$233k increase compared to FY22 reforecast and \$200k increase compared to the FY22 budget to cover increased needs due to aging, leaking facility and unexpected emergency repairs.

#### Beyond FY23

Beyond FY23 we do expect our financial picture to improve due to the increased number of citywide events in 2024 and 2025 coupled with the return of the international market.

Table 2: FuturePace Report: Convention Center 8-year Pace (citywide only)

Period Ending: May 31, 2022



**Room Nights** 

Year	ОТВ	Pace Targets	Variance	Variance %	LTB	Tentatives	Year End Goal
2022	36,718	93,970	(57,252)	-61%	71,405	0	108,123
2023	36,743	71,864	(35,121)	-49%	71,380	7,395	108,123
2024	77,837	50,870	16,967	28%	30,286	15,110	108,123
2025	98,382	55,143	43,240	78%	9,741	9,459	108,123
2026	16,310	50,883	(34,573)	-68%	91,813	16,545	108,123
2027	0	46,582	(46,582)	-100%	108,123	49,410	108,123
2028	0	42,506	(42,506)	-100%	108,123	0	108,123
2029	0	33,721	(33,721)	-100%	108,123	7,097	108,123

#### **Events**

Year	OTB	Pace Targets	Variance	Variance %	LTB	Tentatives	Year End Goal
2022	9	24	(15)	-62%	21	0	.30
2023	7	10	(3)	-30%	23	2	30
2024	8	7	1	15%	22	3	30
2025	6	6	0	6%	24	3	30
2026	1	5	(4)	-78%	29	2	30
2027	0	4	(4)	-100%	30	2	30
2028	-0.	3	(3)	-100%	30:	0	30
2029	0	2	(2)	-100%	30	1	:30

The number of events reported in FuturePace is slightly higher than the actual number of events due to a number of overflow programs and the splitting of some bookings into two in order to track shared credit.

	Budget
Event Income	
Direct Event Income	2.076.000
Rental Income Service Income	3,076,000 725,600
Service Expenses	(2,218,600)
Total Direct Event Income	1,583,000
Ancillary Income	7.040.500
Gross F&B Revenue	7,849,500
Direct F&B Expenses	(3,328,600) 1,007,000
Gross Parking Parking Expense	(144,100)
Electrical Service	88,800
A/V Service	152,400
Rigging Service	76,600
Total Ancillary Income	5,701,601
Total Event Income	7,284,600
Other Income	
Net Parking	7,000
Interest	6,000
Miscellaneous Income	52,500
Total Other Income	65,500
Adjusted Gross Income	7,350,100
Operating Expenses	
Employee Salaries and Wages	4,478,200
Benefits	1,481,100
Less: Event Labor Allocations	<u>(745,425)</u> 5,213,875
Net Employee Wages and Benefits Contracted Services	1,780,700
General and Administrative	200,800
Operations	124,400
Repair & Maintenance	1,100,400
Supplies	460,400
Insurance	171,000
Utilities Other	2,611,900 122,400
Management Fees	456,800
F&B Overhead Expense	1,677,700
Less: Expenses Allocated	(1,473,175)
Total Operating Expenses	12,447,200
Net Income (Loss) From Operations	(5,097,100)
Other Income (Expenses)	(9,800)
Net Income (Loss) After Other Income (Expenses)	(5,106,900)
Fixed Asset Purchases	(300,000)
Net Income (Loss) after Fixed Asset Purchases	(5,406,900)
Gross Building Revenues	5,191,900
Gross Building Expenses	13,442,000
Building Net Income (Loss)	(8,250,100)
Gross F&B Revenues	7,849,500
Gross F&B Expenses	5,006,300
F&B Net Income (Loss)	2,843,200
Facility Net Cash Flow	(5,406,900)
Total Gross Revenues	13,041,400
Total Gross Expenses	18,448,300
Total Facility Net Cash Flow	(5,406,900)

HAWAII CONVENTION CENTER JULY 1, 2022 TO JUNE 30, 2023							
Lead Income Statement - Comp	<b>—</b>	Prior Year	Variance More	Percentage ( Change	Prior Year	Variance More	Percentage Change
		FY 2022	/	Increase	FY 2022	/	Increase
Event Income	Total	Reforecast	(Less)	(Decrease)	∥ Budget	(Less)	(Decrease)
Direct Event Income							
Rental Income	3,076,000	2,347,501	728,499	31%	2,093,80		47%
Service Income Service Expenses	725,600 (2,218,600)	1,190,276 (1,686,267)	(464,676) (532,333)	-39% 32%	1,826,70 (3,114,30		-60% 29%
Total Direct Event Income	1,583,000	1,851,510	(268,511)	-15%	806,20		96%
Ancillary Income							
Gross F&B Revenue	7,849,500	2,284,464	5,565,036	244%	3,291,10		139%
Direct F&B Expenses Gross Parking	(3,328,600) 1,007,000	(1,109,420) 820,260	(2,219,180) 186,740	200% 23%	(1,324,10 326,60		-151% 208%
Parking Expense	(144,100)	(107,326)	(36,774)	34%	(51,00	00) 93,100	-183%
Electrical Service A/V Service	88,800 152,400	36,253 132,840	52,547 19,560	145% 15%	47,60 87,20	•	87% 75%
Internet Service	152,400	132,040	19,300	0%	07,20	. 63,200	0%
Rigging Service	76,600	122,900	(46,300)		11,50	00 65,100	566%
Event Security Service Event First Aid Service		-	-	0% 0%			0% 0%
Total Ancillary Income	5,701,601	2,179,971	3,521,630	162%	2,388,90	00 3,312,701	139%
Total Event Income	7,284,600	4,031,481	3,253,118	81%	3,195,10	00 4,089,500	128%
Other Income							
Parking, Non-Event	7,000	6,348	652	10%		- 7,000	0%
Interest Miscellaneous Income	6,000 52,500	6,523 65,215	(523) (12,715)	-8% -19%	12,00 5,00		-50% 950%
Total Other Income	65,500	78,086	(12,713)	-16%	17,00		285%
Adjusted Gross Income	7,350,100	4,109,567	3,240,532	79%	3,212,10	00 4,138,000	129%
Operating Expenses							
Facility Salaries & Wages	4,478,200	2,969,431	1,508,769	51%	3,668,2		22%
Benefits Less: Event Labor Allocations	1,481,100 (745,425)	1,149,720 (728,043)	331,380 (17,382)	29% 2%	1,333,10 (1,747,18		11% -57%
Net Employee Wages & Benefit	5,213,875	3,391,108	1,822,767	54%	3,254,1		60%
Contracted Services	1,780,700	1,306,803	473,897	36%	1,594,69	186,009	12%
General & Administrative Operations	200,800 124,400	121,001 106,339	79,799 18,061	66% 17%	140,10 113,40		43% 10%
Repair & Maintenance	1,100,400	831,042	269,358	32%	848,40	•	30%
Supplies	460,400	289,015	171,385	59%	357,20	00 103,200	29%
Insurance Utilities	171,000 2,611,900	143,837 2,269,643	27,163 342,257	19% 15%	112,00 1,894,70		53% 38%
Other	122,400	9,169	113,231	1235%	16,60		637%
Management Fees	456,800	313,040	143,760	46%	447,20		2%
F&B Overhead Expense Less: Expenses Allocated	1,677,700 (1,473,175)	1,093,608 (1,062,155)	584,092 (411,020)	53% 3 <del>9</del> %	1,208,40 (1,367,1)		39% 8%
Total Operating Expenses	12,447,200	8,812,450	3,634,750	41%	8,619,7		44%
Net Income (Loss) From Operations	(5,097,100)	(4,702,883)	394,217	-8%	(5,407,60	00) (310,500)	6%
` ,							
Other Income (Expenses)	(9,800)	(42,992)	· (33,192)	77%	(9,86	•	0%
Net Income After Other Income (E)_	(5,106,900)	(4,745,875)	361,025	-8%	(5,417,4	00) (310,500)	6%
Fixed Asset Purchases	(300,000)	(66,728)	233,272	350%	(100,0	00) 200,000	200%
Net Income (Loss) after Fixed Asse_	(5,406,900)	(4,812,603)	594,297	-12%	(5,517,4	00) (110,500)	-2%
Cyana Building Davis	E 101 000	4700116	ACD 704	4007	A 440 4	η <b>ρ πο∗</b> Εσο	406/
Gross Building Revenues Gross Building Expenses	5,191,900 13,442,000	4,728,116 9,622,155	463,784 3,819,845	10% 40%_	4,410,46 10,686,46		18% 26%
Building Net Income (Loss)	(8,250,100)	(4,894,039)	3,356,062	69%	(6,276,0		31%
Gross F&B Revenues Gross F&B Expenses	7,849,500 5,006,300	2,284,464 2,203,028	5,565,036 2,803,272	244% 127%	3,291,10 2,532,50		139% 98%
F&B Net Income (Loss)	2,843,200	81,436	2,761,764	3391%	758,66	2,084,600	275%
Facility Net Cash Flow	(5,406,900)	(4,812,603)	594,297	-12%	(5,517,4	00) (110,500)	2%
Total Grace Pouggues	12 041 400	7.013.500	£ 020 020	000	7 701 5	JU E 330 000	500/
Total Gross Revenues Total Gross Expenses	13,041,400 18,448,300	7,012,580 11,825,183	6,028,820 6,623,117	86% 56%	7,701,5 13,218,9		69% 40%
Total Facility Net Cash Flow	(5,406,900)	(4,812,603)	594,297	-12%	(5,517,4	00) (110,500)	2%

HAWAII CONVENTION CENTER							
JULY 1, 2022 TO JUNE 30, 202 Lead Income Statement - Com	re-	Two Years Prior CY 2020	Variance More /	Percentage Change Increase	Three Years Prior CY 2019	Variance More /	Percentage Change Increase
	Total	Actual	(Less)	(Decrease)	Actual	(Less)	(Decrease)
Event Income			,	<u> </u>		<u> </u>	
Direct Event Income							
Rental Income	3,076,000	2,786,559	289,441	10%	2,692,054	383,946	14.26%
Service Income	725,600	2,030,006	(1,304,406)	-64%	1,420,608	(695,008)	-48.92%
Service Expenses	(2,218,600)	(2,037,625)	180,975	-9%	(2,128,704)	89,896	-4.22%
Total Direct Event Income	1,583,000	2,778,940	(1,195,940)	-43%	1,983,958	(400,958)	-20.21%
Ancillary Income							
Gross F&B Revenue	7,849,500	2,507,398	5,342,102	213%	11,058,969	(3,209,469)	-29.02%
Direct F&B Expenses	(3,328,600)	(1,030,342)	2,298,258	-223%	(4,905,194)	(1,576,595)	32.14%
Gross Parking Parking Expense	1,007,000 (144,100)	274,148 (24,144)	732,852 119,956	267% -497%	961,409 (119,533)	45,591 24,567	4.74% -20.55%
Electrical Service	88,800	33,001	55,799	169%	135,825	(47,025)	-34.62%
A/V Service	152,400	47,895	104,505	218%	274,229	(121,829)	-44,43%
Internet Service	-	-	-	0%	26,220	(26,220)	-100.00%
Rigging Service	76,600	22,502	54,098	240%	61,8 <del>49</del>	14,751	23.85%
Event Security Service Event First Aid Service	-	_	_	0% 0%	-	_	0.00% 0.00%
Total Ancillary Income	5,701,601	1,830,458	3,871,143	211%	7,493,774	(1,792,174)	-23.92%
			-,,-			(-///	
Total Event Income	7,284,600	4,609,398	2,675,202	58%	9,477,732	(2,193,132)	-23.14%
Other Treeses							
Other Income Parking, Non-Event	7,000	11,978	(4,978)	-42%	52,575	(45,575)	-86.69%
Interest	6,000	35,247	(29,247)	-83%	140,611	(134,611)	-95.73%
Miscellaneous Income	52,500	37,005	15,495	42%	42,505	9,995	23.51%
Total Other Income	65,500	84,230	(18,730)	-22%	235,691	(170,191)	-72.21%
Adicated Cases Yassans	7 200 100	4 (02 (20	2.666.472	£207	0.712.422	(2.2(2.222)	24 220/
Adjusted Gross Income	7,350,100	4,693,628	2,656,472	57%_	9,713,423	(2,363,323)	-24.33%
Operating Expenses Facility Salaries & Wages	4,478,200	2,965,815	1,512,385	51%	3,697,789	780,411	21.10%
Benefits	1,481,100	1,265,253	215,847	17%	1,336,487	144,613	10.82%
Less: Event Labor Allocations	(745,425)	(1,660,071)	914,646	-55%	(690,059)	(55,366)	8.02%
Net Employee Wages & Benefit		2,570,997	2,642,878	103%	4,344,217	869,658	20.02%
Contracted Services General & Administrative	1,780,700 200,800	552,967 120,951	1,227,733 79,849	222% 66%	1,686,906 217,0 <del>4</del> 6	93,794 (16,246)	5.56% -7.49%
Operations	124,400	104,482	19,918	19%	95,476	28,924	30.29%
Repair & Maintenance	1,100,400	576,829	523,571	91%	638,316	462,084	72.39%
Supplies	460,400	231,551	228,849	99%	293,929	166,471	56.64%
Insurance	171,000	52,001	118,999	229%	(635)	171,635	-27029.13%
Utilities Other	2,611,900 122,400	1,811,326 1,400	800,574 121,000	44% 8643%	2,575,900 15,605	36,000 106,795	1.40% 684.36%
Management Fees	456,800	218,800	238,000	109%	290,400	166,400	57.30%
F&B Overhead Expense	1,677,700	943,120	734,580	78%	1,844,879	(167,179)	-9.06%
Less: Expenses Allocated	(1,473,175)	(401,221)	(1,071,954)	267%	(1,521,926)	48,751	-3.20%
Total Operating Expenses	12,447,200	6,783,203	5,663,997	84%	10,480,113	1,967,087	18.77%
Net Income (Loss) From Operations	(5,097,100)	(2,089,575)	3,007,525	-144%	(766,690)	4,330,410	-564.82%
Other Income (Expenses)	(9,800)	(1,174)	8,626	-735%	(18,120)	(8,320)	45.92%
Net Income After Other Income (E)	(5,106,900)	(2,090,749)	3,016,151	-144%	(784,810)	4,322,090	-550.72%
Fixed Asset Purchases	(300,000)	(57,474)	242,526	422%	(47,068)	252,932	537.38%
Net Income (Loss) after Fixed Asse	(5,406,900)	(2,148,223)	3,258,677	-152%	(831,878)	4,575,022	-549.96%
Gross Building Dovernoo	5 101 000	C 270 241	(OE 441)	-20/	E 007 00F	(£1E 00E)	.10.619/
Gross Building Revenues Gross Building Expenses	5,191,900 13,442,000	5,278,341 7,960,500	(86,441) 5,481,500	-2% 69%_	5,807,885 10,948,659	(615,985) 2,493,341	-10.61% 22.77%
Gross building Expenses	15,112,000	7,500,500	3, 101,300	0570	10,510,055	2,133,311	22.77 70
Building Net Income (Loss)	(8,250,100)	(2,682,159)	5,567,942	208%	(5,140,774)	3,109,327	60.48%
Gross F&B Revenues	7,849,500	2,507,398	5,342,102	213%	11,058,969	(3,209,469)	-29.02%
Gross F&B Expenses	5,006,300	1,973,462	3,032,838	154%	6,750,073	(1,743,773)	-25.83%
F&B Net Income (Loss)	2,843,200	533,936	2,309,264	432%	4,308,896	(1,465,696)	-34.02%
Facility Net Cash Flow	(5,406,900)	(2,148,223)	3,258,677	-152%	(831,878)	4,575,022	-549.96%
	\_/.00/300/	(=/2 (0/220)	~/=~~/O//	20270	(001/0/0)	.,0,0,022	3 .3.30 /0
Total Gross Revenues	13,041,400	7,785,739	5,255,661	68%	16,866,854	(3,825,454)	-22.68%
Total Gross Expenses	18,448,300	9,933,962	8,514,338	<u>86%</u>	17,698,732	749,568	4.24%
Total Facility Net Cash Flow	(5,406,900)	(2,148,223)	3,258,677	-152%	(831,878)	4,575,022	-549.96%
•							

		July		August		eptember		October		November		Decem <u>ber</u>		January		February		March		April		May		June	_	Total
												536 400	_	240.442		240.440	_	401.456	_	CA1 100	_	210 704		207,125		E 101 000
Gross Facility Revenues	\$	1,006,970		329,260	\$	445,217	\$	470,552	\$	397,053	\$	326,488	*	248,413	*	319,418	<b>&gt;</b>	481,456	<b>*</b>	641,166	Þ	318,784	Þ		D.	5,191,900
Gross F&B Revenues	\$	947,733	\$	440,268	\$	278,955	\$_	1,147,375	\$	803,075	_\$_	481,655	. \$	1,212,015	\$	417,920	\$	390,868	\$	920,210	\$	556,165	<u> </u>	253,261	<u>\$</u>	7,849,500
Total Gross Revenues	\$	1,954,703	\$	769,528	\$	724,172	\$	1,617,927	\$	1,200,128	\$	808,143	. \$_	1,460,428	\$	737,338	\$	872,32 <u>4</u>	\$	1,561,376	\$	874,949	<u>\$</u>	460,386	<u>\$</u>	13,041,400
Total Gross Revenues Calendar Y-T-D)	\$	1,954,703	\$	2,724,230	\$	3,448,402	\$	5,066,329	\$	6,266,456	\$	7,074,599	\$	8,535,027	\$	9,272,365	\$	10,144,689	\$	11,706,065	_\$	12,581,014	\$ :	13,041,400		
Gross Facility Expenditures	4	1,182,843	4	1,017,813	\$	1,065,700	\$	1,077,829	\$	1,106,372	\$	1.010.705	\$	1.048.802	\$	954,395	\$	1.078.005	\$	1,151,435	\$	1,037,556	\$	1,410,547	\$	13,142,000
Gross F&B Expenditures	ė.	556,370		315,231	ď	238,136		634,209	¢	481,679		336,229	4	702,400	¢	306,808	4	296,139	¢	532,773	\$	370,069	\$	236,256	\$	5,006,300
	Ψ				#		*		4	25,000	4	25,000	*	25,000	*	25,000	+	25,000	ą.	25,000	ě	25,000	ě	25,000	ě	300,000
Fixed Asset Purchases	- \$	25,000		25,000	*	25,000	<u>*</u>	25,000	*		<u> </u>		<u> </u>		<u>₹</u>		7		<b>₽</b>		<u>-</u>	1,432,625	*	1,671,803	<del>-</del>	18,448,300
Total Gross Expenditures	\$	1,764,213	\$	1,358,045	\$	1,328,836	\$	1,737,037	\$	1,613,051	\$	1,371,934	*	1,776,201	<b>&gt;</b>	1,286,203	Þ	1,399,144	<b>3</b>	1,709,208	>	1,432,023	Þ	1,071,003	₽	10,440,300
Working Capital	\$	<u> </u>																						-	<u>\$</u>	
Total Reimbursement to be Received																										
From State (Monthly)	\$	1,764,213	\$	1,358,045	\$	1,328,836	\$	1,737,037	\$	1,613,051	\$	1,371,934	\$	1,776,201	\$	1,286,203	\$	1,399,144	\$	1,709,208	\$	1,432,625	\$	1,671,803	\$	18,448,300
Total Reimbursement to be Received																										
From State (Calendar Y-T-D)	\$	1,764,213	\$	3,122,257	\$	4,451,093	\$	6,188,131	\$	7,801,182	\$	9,173,115	\$	10,949,317	\$	12,235,520	\$	13,63 <u>4,663</u>	\$	15,343,872	\$	16,776,497	\$	18,448,300		
Total Net Cash Flow (Monthly)	\$	190,490	\$	(588,517)	\$	(604,664)	\$	(119,111)	\$	(412,923)	\$	(563,791)		(315,773)	\$	(548,865)	\$	(526,820)	\$	(147,832)	\$	(557,676)		(1,211,418)	<u>\$</u>	(5,406,900)
Total Net Cash Flow (Calendar Y-T-D)	\$	190,490	\$	(398,027)	\$_	(1,002,691)	\$	(1,121,802)	\$	(1,534,725)	\$	(2,098,516)	\$	(2,414,290)	\$	(2,963,155)	\$	(3,489,974)	\$	(3,637,807)	_\$	(4,195,482)_	\$	(5,406,900)		

	July August	September Oc	tober	November	December	January	February	March April	May	June	Total
Gross Facility Expenditures Gross F&B Expenditures Total Gross Expenditures	\$ 1,182,843 \$ 1,017,8 \$ 556,370 \$ 315,2 \$ 1,739,213 \$ 1,333,0	31 \$ 238,136 \$ 6	077,829 \$ 634,209 \$ 712,037 \$	1,106,372 481,679 1,588,051	\$ 1,010,705 \$ 336,229 \$ 1,346,934	\$ 1,048,802 \$ 702,400 \$ 1,751,201	\$ 954,395 \$ 306,808 \$ 1,261,203	\$ 1,078,005 \$ 1,151 \$ 296,139 \$ 532 \$ 1,374,144 \$ 1,684	773 \$ 370,069	\$ 236,256	\$ 13,142,000 \$ 5,006,300 \$ 18,148,300
Facility Fixed Asset Purchases	\$ 25,000 \$ 25,00	00 \$ 25,000 \$	25,000\$_	25,000	\$ 25,000	\$ 25,000	\$ 25,000	\$ 25,000 \$ 25	000 \$ 25,000	\$ 25,000	\$ 300,000
Total Expenditures Working Capital	\$ 1,764,213 \$ 1,358,04 \$ - \$	45 \$ 1,328,836 \$ 1,7 - \$ - \$	737,037 \$ - \$	1,613,051	\$ 1,371,934 \$ -	\$ 1,776,201 \$ -	\$ 1,286,203 \$ -	\$ 1,399,144 \$ 1,709 \$ -	208 \$ 1,432,625 \$		\$ 18,448,300 \$ -
Total Net Cash Flow Monthly Year to Date	\$ 1,764,213 \$ 1,358,04 \$ 1,764,213 \$ 3,122,25		737,037 \$ .88,131 \$	1,613,051 7,801,182	\$ 1,371,934 \$ 9,173,115	\$ 1,776,201 \$ 10,949,317	\$ 1,286,203 \$ 12,235,520	\$ 1,399,144 \$ 1,709 \$ 13,634,663 \$ 15,343		\$ 1,671,804 \$ 18,448,300	\$ 18,448,300

License LOC
Pending 1st Option
Definite

EVENT ALLOCATION	Definite	3	31005	31090		32007	32013	32015	32020	32028	32030	32034	32045	32049	32050	32100	32125	32140	32150	
											1	52551		Other	7	52100	32123	Business	1	
Front Name	Course #		B T	Rent Discount-	Net Rental		S :: S:!! !	Security OC	Changeover	Police/Fire		Cleaning	Equipment	Production		Insurance	Telephone	Center	Other	Total Service
Event Name Goldschmidt Conference	37251		Rent Income	HCC (200, 205)	Income	Labor Billed	Security Billed		Setup Billed	Billed	First Aid Billed	Billed	Rental Billed	Billed	Utilities Billed	Billed	Billed	Revenue	Services Billed	
Monet	37891	2,500 60,000	380,205 1,051,875	(380,205) (867,375)	184,500	500	-	28,000	2,000		3,600	4,461 300	5,000 600	-	6,000 5,000		-	500	-	49,561 6,400
Hawai'i Youth Symphony	36646	250	44,065	(007,575)	44,065	-	-	-	-	-	-	500	-	-	3,000		-	-	-	0,400
Summer Bash	36694	2,500	26,870	(10,552)	16,318	12	112	-	-	-	490	-	1,600	-	600	-		-	-	2,690
Mrs. Philippines World	38108	300	2,290	-	2,290	-	-			-			-	-		-	-	-	-	
Pacific Rim Championships	37635	1,200	102,255	(52,255)	50,000	5,000	-	6,500		-	1,800	-	3,800	100	6,500	-	-	-	-	23,600
Annual Native Hawaiian Convention Educational Leadership Institute	38109	1,000 1,000	62,075 30,930	(31,038) (15,465)	31,038 15,465	-	-	4,500 650	-	-	2,100	-	1 100	-	200	-	-	1 200	12	6,600
5-0 Volleyball Tournament	36694	1,200	75,250	(45,312)	29,938	7,200	-	3,200	-	-	600 2,160	5	1,100	-	200	-	-	1,300		3,850 12,560
Hawai'i State Judiciary Bar Exams	37388	250	35,510	(17,755)	17,755	7,200		5,200			2,100		400	_	2,600	2		-	-	3,000
Na Kupuna Nights	38078	400	10,530	(9,030)	1,500	-	-	-	-	-	-		100		100	275	150	0.5	-	475
PSI Seminars	37851	100	5,920	*	5,920				-	-	=	-	1200	() <del>*</del>	¥	-	(2)		-	-
Hawaii Home Buyers & Remodeling Aloha Region Friendship Tourname		1,000	8,510	(25,000)	8,510	2 200		350	=	5 <del>.</del>	360	1,800	700	11 <del>-</del>		-	: <u>-</u> :	-	-	3,210
Na Hoku Hanohano Awards	35690	800 1,000	70,000	(35,000)	35,000	2,200	-	1,690 780	-	-	1,300 400	-	1,650 4,000	-	-	-	-	-	-	6,840
Conservation & Resources Enforcen		50	14,385	(7,193)	7,193	-		760		- 0	400		4,000	-			-	-	-	5,180
Unspecified	00000	300	20,000	(10,000)	10,000	-	-		-	-	-		500	-	400	275	-	-	-	1,175
Unspecified	00000	200	5,000	(2,500)	2,500	<u> </u>	-	=	9	-			200	1.5	157.5	-	-		-	200
Unspecified	00000	100	5,000	(2,500)	2,500			¥	-	-	£ -1	=	200	8=	2	⊈	_	-	2	200
			-	-	-	15.0	100	5		-		-			-	-	-		-	
Total July		74,150	1,950,670	(1,486,179)	464,491	14,900		45,670	2,000		12,810	6,561	19,850	-	21,400	550		1,800		125,541
	S DEALE					21/200		.5,070	2,000		12,010	0,501	19,000		21,400	330		1,000		123,341
Second Look Meeting	37846	1,400	13,935	-	13,935	500	0=	700	-	-	350	-	300	-		-	-	-	-	1,850
HPH Summer Student	37486	100	3,340	(7.005)	3,340	-	-	700	55	-	-		300	-		-	•		-	300
RNDC USA Holiday Tradeshow Storm Quality Workshops	37896 37722	900 400	15,970	(7,985) (5,570)	7,985 5,570	800	-	780	-	-	-	300	5,000	-	400	-	-	-	-	7,280
Indo-Pacific Maritime Security Exch		300	11,140 9,850	(3,370)	9,850	-		3,900		-			600 300	-			-	-		4,500
Office on Language Access	38141	100	2,660	(1,330)	1,330	-	( <del>-</del>	-	-	-	-		300	-		-	-	-	-	
Lopez/Lee Wedding	38036	150	5,000	(2,500)	2,500	2	-	2	-	-	-	-	300			-	-	-	-	300
Fire Fighter Recruit Test	38146	750	11,065	(5,533)	5,533		200	-	-	-	300		-	-	Ŷ.	-	-	_	-	500
Comic Con Honolulu	37568	8,000	129,370	(12,937)	116,433	-	1.5	9,300		-	2,160	1,800	3,500		3,400	-	190	-	-	20,160
College Tournaments Hawaii - Volle Na Kupuna Nights	38016	500 400	33,990	(25,493)	8,498	1,200	-	1,040		-	960	-	1,500	-	-	-	-	-	-	4,700
Intl Society of Neurochemistry	38116	400	10,530 85,670	(9,030) (75,670)	1,500 10,000	500		2 5	-	-	-	4,461	100 2,000	-	100	275	250	-	-	- 475 - 7,211
Conservation & Resources Enforcen		50	21,235	(10,618)	10,618	500	-	2		-		4,401	2,000	-		5	250	-	-	. /,211
Unspecified	00000	300	20,000	(10,000)	10,000	-	-	-		-	-	-	500	-	400	275		-	_	1,175
Unspecified	00000	200	5,000	(2,500)	2,500	(2	-	Ψ.	0	-	-	2	200	12		2	-	-		- 200
Unspecified	00000	100	5,000	(2,500)	2,500	-	(CF)	-	-				200	-		-	-	-	-	200
			-	1	-	-	-	-	-	-		-	-				-	-		
Total August		14,050	383,755	(171,665)	212,091	3,000	200	15,720	-	-	3,770	6,561	14,800		4,300	550	250	-	-	49,151
Events and a second second		martine.										The Late of the la				No Medical				
Hula Halau O Kamuela 20th Annive		1,200	19,845	(14,845)	5,000	-	100	700	-	-	-	125	2,000	11.1		-	1940	-		- 2,125
Worldwide Dreambuilders Rally Aloha Festivals - Float Building	38044 38088	1,300 200	11,065 66,780	(51,780)	11,065 15,000	500	-	700	-	-	350	350	300	-	•	-	-	-	= -	- 2,200
Hawai'i World Class Wedding Expo		3,150	10,990	(2,748)	8,242	1 <del>5</del>	-	-	ū	-	-	600	-	-		-	-	-		600
Jurassic Adventure	37260	5,000	36,900	-	36,900	200	200	*		-		125	1,200	-	3,000	-	12	-		4,725
Miss American Scholar Competition		500	3,155	-	3,155	-	-			-			300	-	-	-	10.00	-		- 300
Hawaii Agriculture Conference	37612	400	9,530	(4,765)	4,765	3,800	323	₽	400	/=	=	<u>~</u>	4,300		<u> </u>	2	-	-	-	8,500
US National Sake Appraisal	38143	50	3,800	(40,000)	3,800		35=3			-		150	225	1.5	<b>H</b>	:=		-	-	- 375
Okinawan Festival Professional Community Day Sessio	35781 38172	50,000 150	150,000 2,000	(40,000) (1,000)	110,000 1,000	8,000	-	4,550	-	-	3,300	4,461	11,000	-	-		250	-	-	31,561
Young At Heart Expo 2022	36324	4,000	34,000	(12,000)	22,000	2	900	- 2		-	1,200	4,461	50 1,300		200	-	5. <b>-</b> 9	-	_	- 50 - 8,061
<b>Hawaii Health Workforce Summit</b>	38142	400	7,540	(3,770)	3,770		-	-	-	-	1,200	1,101	400		200		-			400
Na Kupuna Nights	38080	400	10,530	(9,030)	1,500		1.5	8	-	-	-	-	100	-	100	275	51 <del>-</del> 31	-	-	- 475
Conservation & Resources Enforcen		50	20,550	(10,275)	10,275	-	(2)	-	=	2	2	2	2	-		-	-	5	9	-
Unspecified Unspecified	00000	300 300	20,000	(10,000)	10,000	-	2. <del>7</del> 5		-	5.	-	-	500		400	275	-	-	-	- 1,175
Unspecified	00000	200	5,000	(10,000) (2,500)	10,000 2,500	-	-			-	-	-	500 200	1			1 <b>-</b> 1			- 500 - 200
Unspecified	00000	100	5,000	(2,500)	2,500		-	-	-	-	-		200		-	-	10-11	-	-	- 200
Unspecified	00000	100	5,000	(2,500)	2,500	=	-	-	-	-		2	200	_		-	92	-	-	- 200
Unspecified	00000	100	5,000	(2,500)	2,500	-		=	v .	-	=	-	200	-		-	-	-	-	- 200
							-	2	-	12	-	-	-	-	=	5		-	-	
Total September		67,900	446,685	(180,213)	266,472	12,500	1,100	5,250	400		4,850	10,272	22,975		3,700	550	250	-		61,847
										ASSESSED BY	COMPANIES OF THE PARTY OF THE P	STATE OF A STATE OF	AMOSIS SASS				Sales and Sales		The time of the second	ALCONOMISS OF THE PARTY OF THE

HAWAII CONVENTION CENTER JULY 1, 2022 TO JUNE 30, 2023 EVENT ALLOCATION Licenser LOC
Pending 1st Option
Definite

EVENT ALLOCATION	Dellille	•	31005	31090		32007	32013	32015	32020	32028	32030	32034	32045	32049	32050	32100	32125	32140	32150	
				Rent Discount-	Net Rental			Security OC	Changeover	Police/Fire		Cleaning	Equipment	Other Production		Insurance	Telephone	Business Center	Other	Total Service
Event Name	Event #	Attendance		HCC	Income	Labor Billed	Security Billed		Setup Billed		First Aid Billed	Billed	Rental Billed	Billed	Utilities Billed	Billed	Billed	Revenue	Services Billed	
Stars of Oceania	38028	300	10,550	(5,275)	5,275	-		-	-	-	-	W.E.	500	-	-	-	-	-	-	500
Global Breadfruit Summit	38030	300	2,500	(1,250)	1,250	-	-	120	-	12	-	12	500	1	¥	12	2	123		500
Applied Superconductivity Conferer Universal Show Queen Pageant		1,800	322,035	(167,995)	154,040	1,000		2,000	-		3,600	4,461	5,000	-	6,000		=	500	-	22,561
Schools of the Future Conference	38054 37576	1,000 1,500	16,860 83,590	(2,750) (41,795)	14,110 41,795	500	-	780 3,250	1,000 600	450	300 1,200	125	4,000	-	1,800	-	-	-	-	8,955
Honolulu Board Of Realtors 100th A		1,000	23,375	(41,793)	23,375	-		390	500		360	250	700	-	-	-		-		5,300 1,450
Water Resilience in Hawaii	38120	200	3,820	(1,910)	1,910	_	-	-	-	51 2	-	12	300	-		1.5		-		300
<b>United Nations World Habitat Day</b>	38006	800	15,000	(7,500)	7,500	-	151	-	-	-	-	; <del>=</del>	800	( <del>-</del> 8		-		-		800
Gay Bowl XXI Closing Reception	37200	800	10,530		10,530	2,500	121	325	<u> </u>	-	300		300	-	200	-	-	-	-	3,625
Professional Community Day - Sess		150	2,000	(1,000)	1,000			57	*	-		-	50	-		-	-	-		50
Unspecified Na Kupuna Nights - Malio Concert	00000 38082	500 400	50,000 10,530	(25,000) (9,030)	25,000 1,500	1,200	-	1,040	-	-	960	-	1,500		-	-				4,700
Conservation & Resources Enforcer		50	21,235	(10,618)	10,618		-	-	-	-	-	-	100	-	100	275	-	2=3	-	475
University of Phoenix Graduation	00000	1,000	16,200	(8,100)	8,100	2	1,900	1,560	-	-	280	-	3,800	-	600	2		300	- 2	8,440
Unspecified	00000	300	20,000	(10,000)	10,000						-	-	500	-	400	275	i-	-		1,175
Unspecified	00000	300	20,000	(10,000)	10,000	-	-	S=	2	21	12	-	500	-	-	-	-	-	-	500
Unspecified	00000	300	10,000	(5,000)	5,000		0.73		=	-	-	-	200	-	9. <del>4</del> 0	-	-	-		200
Unspecified Unspecified	00000	200 200	5,000 5,000	(2,500) (2,500)	2,500 2,500	2	-	-		-	-	5	200		\$ <b></b>		=		1925	200
Unspecified	00000	200	5,000	(2,500)	2,500	- G	-	-	-	-1	-	•	200 200	-	5°-1	-	-	2-1		200 200
Unspecified	00000	100	5,000	(2,500)	2,500		-	-	_	2	-	2	200	-	12		_	-		200
Unspecified	00000	100	5,000	(2,500)	2,500		-	-		-	- ·	-	200	-	-	-	-	-		200
			-		-		-	15		-	-	-		1.00	9.			-		-
Total October		11,500	663,225	(319,723)	343,503	5,200	1,900	9,345	1,600	450	7,000	4,836	19,750	-	9,100	550	-	800	-	60,531
American Medical Assn	26577	3,500	472.215	(472.215)		1,000			7.200											
PBX-22	37813	2,000	472,215 25,575	(472,215)	25,575	1,000	2,400	4,000	7,300	-	720	4,461 1,800	6,300 1,900	-		-	2,000	500 100		21,561 10,920
Shawn Ray Hawaiian Classic	38023	1,000	11,065		11,065	_	300	4,000	5	200	720	1,600	2,300				-	100		2,800
<b>HMSA Annual Meeting</b>	37810	1,000	3,505		3,505	-	-	-	9	-	-	-	700	-	300	-	-	-		1,000
TRY Group 2022	37858	100	10,600	(-)	10,600	-	-	-	-	-	-	2	2	-		2	-			
Unspecified	00000	1,000	70,000	(35,000)	35,000	2,200	-	1,690	-	(5)	1,300	-	1,650	-	-	-	(#.)			6,840
Hawaii Food & Wine Festival Coin Show Expo	37900 37334	500 1,000	25,565 7,395		25,565	9,500	-	1,300	-		240	1,300	4,200	-	4,000	5	5 <del>,7</del> 13		/ 0 <del>5</del>	20,540
Governor's Emergency Education R		400	10,000	(5,000)	7,395 5,000	- 0		-		_	1,050	-	2,700 300	-	600	-	-	-		4,350 300
Miss Hawaii Teen USA & Miss Hawa		1,000	25,030	(3,000)	25,030	-	1	325	2	-	300	125	4,800	12	1,800	-	-	-	/ 10 <sup>2</sup>	7,350
Aloha Region Thanksgiving Tourna	38124	500	50,000	(25,000)	25,000	1,200	-	1,040	-	-	960		1,500	-	-	-	-	-		4,700
College Hoops 2022	34540	1,000	50,985	(38,239)	12,746	-	121	-	-	-	1,120	-		-	-	-	-	-		1,120
Conservation & Resources Enforcen		50	15,755	(7,878)	7,878		-	-	-	-	(*)		-	-	~		-	-	-	-
Unspecified Unspecified	00000	300 300	20,000 20,000	(10,000) (10,000)	10,000 10,000	-	-	, <del>1</del>	-	.70	11-11		500		[ []	275	-	-	) (S	775
Unspecified	00000	200	5,000	(2,500)	2,500	-	-	-	-	-	-	-	500 200	-	-		-		-	500
Unspecified	00000	100	5,000	(2,500)	2,500		-	12	2	-	-	2	200			-	-			200
Unspecified	00000	100	5,000	(2,500)	2,500	-	-	( <del>-</del> )	-		-	-	200	-	-	-	-	-		200
			-	-	-	-	-	1350	-	, 6	1.51	-	-	-	1 <del>-</del>	-	8=10	( <del>-</del>	: 0. <del></del>	-
Total November		14,050	832,690	(610,831)	221,859	13,900	2,700	8,355	7,300	200	5,690	7,686	27,950	- :	6,700	275	2,000	600		83,356
				7							A WEST LAND									33.40 July 19.124
Central Pacific Bank Holiday Party							200	200			420	_	1,000	-	-		-		_	2,920
Handala Bandor Dealles Consul	37840	1,000	16,740	-	16,740	1,000	200	300		-	420									
Honolulu Board Of Realtors General	37606	1,200	23,685	(11,340)	12,345	1,000	-	440	٠	-	420		700	-	19	-		-		1,560
Honolulu Marathon Expo	37606 21642	1,200 20,000	23,685 38,690	(11,340) (19,345)	12,345 19,345		1,300	440 1,170	400		420 1,260	1,800	700 250		1.0	-	•	-		1,560 6,180
	37606	1,200	23,685	(11,340)	12,345	1,000 - - 2,500	-	440	٠	-	420		700		200		•			1,560 6,180 3,625
Honolulu Marathon Expo JROTC Military Ball College Hoops 2022 MabuHI Pacific Expo & Summit	37606 21642 37335 34541 37997	1,200 20,000 1,000 1,000 10,000	23,685 38,690 15,000 50,985 59,955	(11,340) (19,345) (7,500) (38,239) 29,978	12,345 19,345 7,500 12,746 89,933	2,500 - -	-	440 1,170 325 600 1,040	٠		420 1,260		700 250		1.0	-				1,560 6,180
Honolulu Marathon Expo JROTC Military Ball College Hoops 2022 MabuHI Pacific Expo & Summit Aloha Region Christmas Festival	37606 21642 37335 34541 37997 38125	1,200 20,000 1,000 1,000 10,000 500	23,685 38,690 15,000 50,985 59,955 50,000	(11,340) (19,345) (7,500) (38,239) 29,978 (25,000)	12,345 19,345 7,500 12,746 89,933 25,000		-	440 1,170 325 600	٠	-	420 1,260 300	1,800	700 250 300		200					1,560 6,180 3,625 600
Honolulu Marathon Expo JROTC Military Ball College Hoops 2022 MabuHI Pacific Expo & Summit Aloha Region Christmas Festival Conservation & Resources Enforcen	37606 21642 37335 34541 37997 38125 38170	1,200 20,000 1,000 1,000 10,000 500 50	23,685 38,690 15,000 50,985 59,955	(11,340) (19,345) (7,500) (38,239) 29,978	12,345 19,345 7,500 12,746 89,933	2,500 - -	-	440 1,170 325 600 1,040 1,040	٠		420 1,260 300 960 960	1,800 - - 4,461	700 250 300 -	-	200					1,560 6,180 3,625 600 7,361 4,700
Honolulu Marathon Expo JROTC Military Ball College Hoops 2022 MabuHI Pacific Expo & Summit Aloha Region Christmas Festival Conservation & Resources Enforcen Holiday Concert with Na Leo (HCC E	37606 21642 37335 34541 37997 38125 38170 38098	1,200 20,000 1,000 1,000 10,000 500 50 500	23,685 38,690 15,000 50,985 59,955 50,000 20,210	(11,340) (19,345) (7,500) (38,239) 29,978 (25,000) (10,105)	12,345 19,345 7,500 12,746 89,933 25,000 10,105	2,500 - -	-	440 1,170 325 600 1,040	٠		420 1,260 300 - 960	1,800	700 250 300 300 1,500	-	200	1		-		1,560 6,180 3,625 600 7,361 4,700
Honolulu Marathon Expo JROTC Military Ball College Hoops 2022 MabuHI Pacific Expo & Summit Aloha Region Christmas Festival Conservation & Resources Enforcen Holiday Concert with Na Leo (HCC E Unspecified	37606 21642 37335 34541 37997 38125 38170 38098 00000	1,200 20,000 1,000 1,000 10,000 500 50 500 300	23,685 38,690 15,000 50,985 59,955 50,000 20,210	(11,340) (19,345) (7,500) (38,239) 29,978 (25,000) (10,105)	12,345 19,345 7,500 12,746 89,933 25,000 10,105	2,500 - -	-	440 1,170 325 600 1,040 1,040	٠		420 1,260 300 960 960	1,800 - - 4,461	700 250 300 - 300 1,500 - - 500	-	200					1,560 6,180 3,625 600 7,361 4,700 3,010
Honolulu Marathon Expo JROTC Military Ball College Hoops 2022 MabuHI Pacific Expo & Summit Aloha Region Christmas Festival Conservation & Resources Enforcen Holiday Concert with Na Leo (HCC E	37606 21642 37335 34541 37997 38125 38170 38098	1,200 20,000 1,000 1,000 10,000 500 50 500	23,685 38,690 15,000 50,985 59,955 50,000 20,210	(11,340) (19,345) (7,500) (38,239) 29,978 (25,000) (10,105)	12,345 19,345 7,500 12,746 89,933 25,000 10,105	2,500 - -	-	440 1,170 325 600 1,040 1,040	٠		420 1,260 300 960 960	1,800 - - 4,461	700 250 300 300 1,500	-	200			,		1,560 6,180 3,625 600 7,361 4,700 3,010 900 500
Honolulu Marathon Expo JROTC Military Ball College Hoops 2022 MabuHI Pacific Expo & Summit Aloha Region Christmas Festival Conservation & Resources Enforcen Holiday Concert with Na Leo (HCC E Unspecified Unspecified Unspecified Unspecified	37606 21642 37335 34541 37997 38125 38170 38098 00000 00000 00000 00000	1,200 20,000 1,000 1,000 10,000 500 500 300 300 200 100	23,685 38,690 15,000 50,985 59,955 50,000 20,210 20,000 20,000 5,000 5,000	(11,340) (19,345) (7,500) (38,239) 29,978 (25,000) (10,105) - (10,000) (10,000) (2,500) (2,500)	12,345 19,345 7,500 12,746 89,933 25,000 10,105 - 10,000 10,000 2,500 2,500	2,500 - -	-	440 1,170 325 600 1,040 1,040	٠		420 1,260 300 960 960	1,800 - - 4,461	700 250 300 - 300 1,500 - 500 500		200			, , , , , , , , , , , , , , , , , , , ,		1,560 6,180 3,625 600 7,361 4,700 - 3,010
Honolulu Marathon Expo JROTC Military Ball College Hoops 2022 MabuHI Pacific Expo & Summit Aloha Region Christmas Festival Conservation & Resources Enforcen Holiday Concert with Na Leo (HCC E Unspecified Unspecified Unspecified	37606 21642 37335 34541 37997 38125 38170 38098 00000 00000	1,200 20,000 1,000 1,000 10,000 500 50 500 300 300 200	23,685 38,690 15,000 50,985 59,955 50,000 20,210	(11,340) (19,345) (7,500) (38,239) 29,978 (25,000) (10,105) - (10,000) (10,000) (2,500)	12,345 19,345 7,500 12,746 89,933 25,000 10,105	2,500 - -	-	440 1,170 325 600 1,040 1,040	٠		420 1,260 300 960 960	1,800 - - 4,461	700 250 300 - 300 1,500 - - 500 500 200	-	200					1,560 6,180 3,625 600 7,361 4,700 3,010 900 500
Honolulu Marathon Expo JROTC Military Ball College Hoops 2022 MabuHI Pacific Expo & Summit Aloha Region Christmas Festival Conservation & Resources Enforcen Holiday Concert with Na Leo (HCC E Unspecified Unspecified Unspecified Unspecified Unspecified	37606 21642 37335 34541 37997 38125 38170 38098 00000 00000 00000 00000	1,200 20,000 1,000 1,000 10,000 500 500 300 300 200 100	23,685 38,690 15,000 50,985 59,955 50,000 20,210 20,000 20,000 5,000 5,000	(11,340) (19,345) (7,500) (38,239) 29,978 (25,000) (10,105) - (10,000) (10,000) (2,500) (2,500) (2,500)	12,345 19,345 7,500 12,746 89,933 25,000 10,105 10,000 10,000 2,500 2,500 2,500	2,500	1,300	440 1,170 325 600 1,040 1,040 - 1,560	400		420 1,260 300 - 960 960 - 700 - - -	1,800 - - 4,461	700 250 300 1,500 500 200 200	-	200					1,560 6,180 3,625 600 7,361 4,700 3,010 900 500 200
Honolulu Marathon Expo JROTC Military Ball College Hoops 2022 MabuHI Pacific Expo & Summit Aloha Region Christmas Festival Conservation & Resources Enforcen Holiday Concert with Na Leo (HCC E Unspecified Unspecified Unspecified Unspecified	37606 21642 37335 34541 37997 38125 38170 38098 00000 00000 00000 00000	1,200 20,000 1,000 1,000 10,000 500 500 300 300 200 100	23,685 38,690 15,000 50,985 59,955 50,000 20,210 20,000 20,000 5,000 5,000	(11,340) (19,345) (7,500) (38,239) 29,978 (25,000) (10,105) - (10,000) (10,000) (2,500) (2,500)	12,345 19,345 7,500 12,746 89,933 25,000 10,105 - 10,000 10,000 2,500 2,500	2,500 - -	-	440 1,170 325 600 1,040 1,040	٠		420 1,260 300 960 960	1,800 - - 4,461	700 250 300 - 300 1,500 - - 500 500 200		200					1,560 6,180 3,625 600 7,361 4,700 3,010 900 500 200 200

HAWAII CONVENTION CENTER JULY 1, 2022 TO JUNE 30, 2023 License LOC
Pending 1st Option

EVENT ALLOCATION Definite 31005 31090 32007 32013 32015 32020 32028 32030 32034 32045 32049 32050 32100 32125 32140 32150 Other Business Rent Discount-Net Rental Changeover Security OC Police/Fire Cleaning Equipment Production Insurance Telephone Center Other Total Service Billed Event Name Event # Attendance Rent Income HCC Income Labor Billed | Security Billed Billed Setup Billed First Aid Billed Billed Rental Billed Billed Utilities Billed Billed Billed Services Billed Income Revenue Hawaii Dental Assn 36672 3,000 34,780 34,780 2,145 200 1,800 300 250 4,695 The IAFOR International Conference 37909 12,060 180 12,060 300 275 575 Unspecified 300 20,000 (10,000)10,000 275 275 Navy Exchange Pearl Harbor Holida 38140 500 4,015 500 4,015 700 1,200 Unspecified 00000 200 10,000 (5,000)5,000 Unspecified 100 5,000 (2,500)2,500 Professional Community Day - Sessi 38174 150 2,100 (1,050)1,050 50 50 Conservation & Resources Enforcen 38170 50 20.880 (10.440)10,440 Zendesk 3.000 500,000 (500,000)1,000 7,800 6,000 1,800 2,100 7,000 1.000 26,700 **EssilorLuxottica-North America Sale** 38122 1,500 200,000 (200,000)500 7,800 2,000 1,800 2,100 2,500 500 17,200 Unspecified 300 20,000 (10.000)10,000 1,175 00000 500 400 275 00000 Unspecified 200 5,000 (2,500)2,500 200 200 Unspecified 00000 200 5,000 (2,500)2,500 200 200 **Total January** 9,680 838,835 (743,990)94,845 2,000 17,745 8,200 3,600 4,900 1,800 11,050 400 1,500 250 52,270 825 **Pacific Water Conference** 37603 800 58,520 58,520 200 4,420 300 900 900 6,720 **AAU Volleyball Hawai'i Grand Prix** 33417 2.500 160,065 (95.065)65,000 9,200 6,825 2,700 1,000 19,725 Hawai'i State Judiciary Bar Exams 37554 250 33,790 (16,895)16,895 1,600 1,600 **HPD Promotional Exams** 38154 800 56,450 (28, 225)28,225 200 300 500 Conservation & Resources Enforcen 38170 50 16,560 (8.280)8,280 Unspecified 00000 300 20,000 (10,000)10,000 500 400 275 1,175 Unspecified 00000 300 20,000 (10,000)10,000 500 500 Unspecified 00000 300 20,000 (10,000)10,000 200 200 Unspecified 00000 300 20,000 (10,000)10,000 200 200 00000 200 5,000 (2,500)2,500 Unspecified 200 200 Unspecified 00000 100 5,000 (2,500)2,500 200 200 00000 Unspecified 100 5,000 (2,500)2,500 200 200 Total February 6,000 420,385 (195,965)224,420 200 9,400 11,245 300 3,000 900 3,900 2,000 275 31,220 **Hawaiian Island Ministries** 32939 4,500 104,070 (26,017) 78,053 300 5,000 125 5,000 10,425 34358 1,677 **Varsity Spirit Championships** 54,160 (40,620)13,540 720 13,000 13,720 Woman's Expo 2023 36658 8,000 20,000 (10.000)10,000 1,040 600 960 1,800 300 4,700 **Hickam FCU** 37169 1,000 6,000 (800) 5,200 700 150 360 300 1,510 Honolulu Festival 23504 15,000 170,000 (56,000)114,000 13,000 800 1,080 1,500 18,000 8,300 50 42,730 **Spring Break Madness** 36683 1,000 44,520 (22,260)22,260 1,800 2,535 1,200 1,650 7,185 Conservation & Resources Enforcen 38170 20,160 (10,080)10,080 Unspecified 300 20,000 00000 (10,000)10,000 500 400 275 1,175 Unspecified 00000 300 20,000 (10,000)10,000 500 500 Unspecified 00000 300 20,000 (10,000)10,000 500 500 Unspecified 00000 300 20,000 (10,000)10,000 Unspecified 00000 200 5.000 (2.500)2,500 00000 Unspecified 200 5,000 (2,500)2,500 Unspecified 00000 100 5,000 (2,500)2,500 Unspecified 00000 100 5,000 (2,500)2,500 Total March 33,027 518,910 (215,777) 303,133 2,800 4,320 21,575 150 800 3,425 39,750 9,300 275 50 82,445 HAWAII CONVENTION CENTER JULY 1, 2022 TO JUNE 30, 2023 EVENT ALLOCATION License LOC
Pending 1st Option
Definite

31005 31090 32007 32013 32015 32020 32028 32030 32034 32045 32049 32050 32100 32125 32140 32150 Other **Business** Rent Discount Net Rental Security OC Changeover Police/Fire Cleaning Equipment Production Other Total Service Insurance Telephone Center Event Name Event # Attendance Labor Billed Rent Income HCC Income Security Billed Billed Setup Billed Billed First Aid Billed Billed Rental Billed Billed Utilities Billed Billed Billed Revenue Services Billed Income American Roentgen Ray Society 37648 2,500 281,110 (281,110)500 1,400 3,300 150 1,600 500 900 8,350 **Preventing Trauma, Violence** 37581 700 41,735 (20,868)20,868 550 500 1,000 2.050 Hapalua Marathon 29116 5,000 22,130 (5,532)16,598 1,500 500 750 2,750 First Hawaiian International Auto S 32945 45,000 180,000 (45.000)135,000 3.250 2,000 1,860 11,000 2,700 20,810 **Aloha Region Regionals** 37225 750 70,125 (35,063)35,063 2,200 1,690 1,300 1,650 6,840 Professional Community Day - Sessi 150 2,100 (1,050)1.050 50 **Chopsticks and Wine** 37872 1,000 17,160 17,160 4.500 715 240 125 900 2,200 8,680 Hawai'i District Championships 38165 (21,600)1,000 35,600 14,000 1,750 1,000 2,925 750 650 300 7.375 Kawaii Kon 00000 4.000 170,000 (85.000) 85,000 1,000 7,000 300 1,100 1,750 1.700 12,850 Unspecified 00000 300 20,000 (10,000)10,000 500 275 400 1,175 Unspecified 00000 300 20,000 (10,000)10,000 500 500 Unspecified 00000 300 20.000 (10.000)10.000 500 500 00000 20,000 Unspecified 300 (10,000)10,000 200 200 Unspecified 00000 20,000 300 (10,000)10,000 200 200 Unspecified 00000 300 20,000 (10.000)10,000 200 200 00000 200 5,000 Unspecified (2.500)2,500 200 200 Unspecified 00000 200 5.000 (2,500)2,500 200 200 Unspecified 00000 200 5,000 (2,500)2,500 200 200 Unspecified 00000 100 5,000 2,500 (2,500)200 200 Unspecified 00000 100 5,000 (2,500)2,500 200 200 Total April 62,700 964,960 (567,722)397,238 11,450 1,000 16,080 1,950 2,000 9,050 11,575 15,450 3,000 275 500 1,200 73,530 Intl Symposium on Radiopharmacei 34986 500 109,300 (109,300)500 1,150 4,461 1,000 7,111 Shinnyo-En Hawai'i 2,000 24,040 24,040 700 1,200 1,900 May Day 2023 1,600 40,000 36771 40,000 2,080 700 300 3,080 Mothers Day Concert w/ Na Leo (HC 37563 500 1,040 1,040 Na Hökü Hanohano Awards 1,000 780 400 4,000 5,180 37767 Aloha Region Summer Volleyball 1,000 70,000 (35,000)35,000 2,200 1,000 1,950 200 1,300 1.650 8,300 **Jump Dance Convention** 38045 1,500 22,295 22,295 750 4,680 500 280 2,900 9,110 Myron B. Thompson Graduation 00000 400 4,600 (2,300)2,300 30,000 Hawaii Baptist Academy Graduation 00000 2,000 (15,000)15,000 600 145 300 2,200 800 4,045 Hawaii Technology Academy 00000 150 19.000 (9,500)9,500 Unspecified 00000 300 20,000 (10,000)10,000 500 400 275 1,175 Unspecified 00000 20,000 300 (10,000)10,000 500 500 Unspecified 00000 300 20,000 (10.000)10,000 200 200 Unspecified 00000 300 20,000 (10,000)10,000 200 200 Unspecified 00000 300 20,000 (10,000)10,000 200 200 Unspecified 00000 200 5,000 (2.500)2.500 200 200 Unspecified 00000 200 5,000 (2,500)2,500 200 200 Unspecified 00000 5,000 2,500 100 (2,500)200 200 Unspecified 00000 100 5,000 (2,500)2,500 200 200 Unspecified 00000 100 5,000 (2,500)2,500 200 200 **Total May** 12,850 444,235 (233,600)210,635 3,450 1,000 12,280 3,680 645 200 4,461 15,850 1,200 275 43,041 The Luau Volleyball 3,000 134,060 (100,545) 33,515 4,800 5,850 1,380 1,425 1,600 15,055 **HPMG Professional Development Da** 3,000 25,165 25,165 700 700 Hawai'i Hotel & Restaurant Show 3,500 98,520 (83,645)14,875 400 3,120 900 2,642 4,000 100 11.162 Unspecified 00000 300 20,000 (10.000)10,000 500 400 275 1.175 Unspecified 00000 300 20,000 (10,000)10,000 525 300 275 1,100 Unspecified 00000 300 20,000 (10,000)10,000 500 500 Unspecified 00000 200 5,000 (2.500)2,500 200 200 Unspecified 00000 200 5,000 (2,500)2,500 200 200 Unspecified 00000 100 5.000 (2,500)2,500 200 200 Unspecified 00000 100 5,000 (2,500)2,500 200 200 Unspecified 00000 100 5,000 (2,455)2,545 220 220 **Total June** 11,100 342,745 (226,645)116,100 5,200 8,970 2,980 2,642 7,970 2,400 550 30,712 **Grand Total** 353,257 8,137,360 (5,061,361) 3,076,000 79,300 18,800 178,710 22,945 7,250 67,070 67,730 204,945 64,700 4,950 4,500 4,700 725,600 HAWAII CONVENTION CENTER
JULY 1, 2022 TO JUNE 30, 2023

Licenset LOC
Pending 1st Option CHANGE 33000 SERIES TO POSITIVE NUMBER ON BUDGET INPUT (EVENT ALLOC) WORKSHEET

Part	JULY 1, 2022 TO JUNE 30, 2023 EVENT ALLOCATION	Pending Definite		CHANGE 3300	00 SERIES TO F	POSITIVE NU	MBER ON BUI	DGET INPUT (E	VENT ALLOC	) WORKSHEET										
See   Part   P	EVENT ALLOCATION	Deminte		33007	33007	33013	33013	33014	33015	33016	33028	33030	33034	33035	33052	33075	33080	33100		
Tell May 18 19 19 19 19 19 19 19 19 19 19 19 19 19						12 5								Contracted	Allocated					
sealer behalfs Confessore  775   2,00   0,000   0,900   1,000	Event Name	Event #	Attendance	Eaciliby Wagos							The state of the s	100000000000000000000000000000000000000	200		6523		TT \\\	200	1.10.5	Direct Event
Seed						The second secon		the same of the sa			Expense							Expense		
Treat Plane Service Management (1997)   1998   1999	Monet								(15,505)		-	(3,100)					(1,400)	-		160,798
See   Publishes World   1969	Hawai'i Youth Symphony					(400)	(120)	-	2	(872)	9	2	(300)	(3,797)	-	(500)	-		(6,379)	37,686
selfe file file frameworks   1,200	Summer Bash							(560)	-			(425)			(150)		-			8,027
manumal Markel Haweline Conventing 3100   200   120								(2.016)	(4 500)			(1.560)			(1.625)					
Page	Annual Native Hawaiian Convention														(1,023)		-	-		25,366
Teach   Teac	<b>Educational Leadership Institute</b>							(560)			2				(50)			-		9,350
Le Supure Mighles   3973   460   600   6240   100   120   6890   1275	5-0 Volleyball Tournament							(3,024)	(2,215)			(1,872)								16,195
## Sements   1961   190								(896)			_	-					-			
Part	PSI Seminars								-		2						-	(230)		3,076
18   March Horsbarn Awards   1509	Hawaii Home Buyers & Remodeling									(654)	=		(200)				-	-		5,633
Total July 74,16 (1,00)																				21,331
Interested   1000   200   1400   1200   1200   1200   13								(336)	(540)		-	(347)			-		-			
responded 0,000 250 (400) (120) (500) (130) (150) (130) (130) (235) - (,289) - (400) (224) - (209) - (,521) (231)	Unspecified							(336)	2		- 2	20			(100)		-			5,400
Total July 74,150 (14,400) (4,310) (19,700) (5,220) (14,896) (31,618) (59,233) (11,002) (15,350) (77,344) (5,615) (9,200) (1,400) (300) (276,758) 319,277 (19,100) (1	Unspecified	00000	200	(400)	(120)				-		-	-			(100)		-	(230)		(2,519
Second Look Medina   3746   1,400   1,200   1,600   1,600   1,600   1,600   1,600   1,000	Unspecified	00000	100	(400)	(120)	(500)	(150)	(336)	-	(2,289)	-	5₹//s	(400)	(824)		(200)	-	87	(5,219)	(2,519
Second Look Medina   3746   1,400   1,200   1,600   1,600   1,600   1,600   1,600   1,000					-		-		-	-	-	-	-		-	-	-	-		
PMP Summer Student	Total July		74,150	(14,400)	(4,310)	(19,700)	(5,920)	(14,896)	(31,618)	(59,223)	-	(11,082)	(15,350)	(77,344)	(5,815)	(9,200)	(1,400)	(500)	(270,758)	319,274
PMP Summer Student		27046				(000)				S. C. S. S.		May Ville				a de la companya de	100	K CAN THE STATE OF		
SINDE USA holiday tradeshow 3786									(485)			(303)					(±)	5.		
Tend Quality Workshops  37722 400 (500) (150) (150) (1500) (150) (1500) (150) (1500) (150) (1500) (150) (1500) (150) (1500) (150) (1500) (150) (1500) (150) (1500)	RNDC USA Holiday Tradeshow								(540)		-	-					-	-		
Office on Language Access 3814   100   (200)   (60)   (700)   (60)   (702)   (523)   (1,233)   (1,200)   (1,200)   (2,00)   (1,200)   (2,0	Storm Quality Workshops		400	(500)	(150)						-	2			(200,			2		(3,642
spezy Lew Wedding   38036   150   (100)   (30)   (200)   (60)   (280)   - (1,090)     (400)   (2,060)   -   (200)     (4,700)   (1,72)   (1			70.500						-		-	-					-	-		3,344
Total August  14,959  16,900  17,901  18,900									-		-	-					-	-		(1,815
Promice for Honolulu (1975) 8   8,000   (1,200)   (369)   (2,500)   (750)   (3,808)   (4,438)   (7,194)   - (1,872)   (3,000)   (6,561)   (1,150)   (600)   - (27,634)   89,858   (1,164)   (1,154)	Fire Fighter Recruit Test							(280)				(260)			-		-	-		(21
La Kupuna Nights 38079 400 (800) (240) (100) (30) (896) (7273) - (500) (247) (25) (800) - (25) (4161) (2.184) (500) (4161) (500) (610) (610) (610) (610) (613) (600) (1,000) - (1,118) (500) (500) (610) (610) (610) (610) (613) (600) (1,000) - (1,118) (500) (61	Comic Con Honolulu	37568						(3,808)	(6,438)		_				(1,150)		_	/ -		98,959
And Society of Neurochemistry   38116   400   (1,000)   (300)   (600)   (180)   (335)   - (2,289)   - (600)   (5,150)   (633)   (600)   (1,000)   - (1,2118)   (5,000)   (1,000)   (1,000)   - (2,889)   - (1,148)   - (1,000)   (1,000)   - (1,000)   - (2,889)   - (1,000)   (1,000)   - (2,889)   - (1,000)   (1,000)   - (2,889)   - (1,000)   (1,000)   - (2,889)   - (1,000)   (1,000)   - (2,889)   - (1,000)   (1,000)   - (1,000)									(720)		-	(832)			-		3=3			(4,678
Conservation & Resources Enforce   3817   50   (300)   (90)   (200)   (60)   (1145)   (1145)   (100)   (624)   (100)   (120)   (120)   (120)   (120)   (130)   (120)   (130)   (120)   (120)   (120)   (120)   (120)   (120)   (120)   (130)   (120)   (130)   (120)   (120)   (120)   (120)   (120)   (130)   (120)   (130)   (120)   (120)   (120)   (120)   (120)   (120)   (130)   (120)									-		-	-					(1.000)			(2,186
Interpoended 00000 300 (400) (120) (500) (150) (336) - (2,289) - (400) (1,030) (100) (200) - (250) (5,775) 9, 46, 16, 16, 16, 16, 16, 16, 16, 16, 16, 1	Conservation & Resources Enforcer							(330)	2			-					(1,000)	-		
Total August 14,050 9,600) (2,880) (12,500) (3,750) (15,000) (15,0	Unspecified	00000		(400)	(120)	(500)		(336)	-		-	-					-	(250)		5,400
Total August 14,050 (9,600) (2,880) (12,500) (3,750) (12,824) (10,883) (39,327) - (3,267) (9,400) (36,336) (1,488) (6,300) (1,000) (500) (150,005) 111,23 (1014 Halau O Kamuela 20th Annives (10,100) (10,000) (10	Unspecified										-	-					-	-		(2,519
Hula Halau O Kamuela 20th Annive: 3762	Unspecified	00000	100	(400)	(120)	(500)	(150)	(336)	-	(2,289)	-	-	(400)	(824)	-	(200)	-	£	(5,219)	(2,519
Hula Halau O Kamuela 20th Annive: 3762	<u> </u>					- 2	-						-		-	-	-			
Norldwide Dreambuilders Rally 38044   1.300   (1.000)   (200)   (800)   (240)   (1.680)   (485)   (1.308)   - (303)   (600)   (2.884)   - (400)   (100)   - (500)   (1.680)   (1.685)   (1.090)   (300)   (2.660)   - (500)   (500)	Total August		14,050	(9,600)	(2,880)	(12,500)	(3,750)	(12,824)	(10,883)	(39,327)	-	(3,267)	(9,400)	(36,336)	(1,438)	(6,300)	(1,000)	(500)	(150,005)	111,236
Vorldwide Dreambuilders Rally   38044   1,300   (1,000)   (300)   (800)   (240)   (1,680)   (485)   (1,308)   -   (303)   (600)   (2,884)   -   (400)   -   -   (10,000)   (3,001)   (3,001)   (3,001)   (4,00	Hula Halau O Kamuela 20th Annive	37622	1,200	(500)	(150)	(350)	(105)	(448)	-	(2,834)			(400)	(2,884)		(300)			(7.971)	(846
Name   World Class Wedding Expo   37680   3,150   (600)   (180)   (1,400)   (420)   (1,008)   - (1,635)   - (600)   (3,991)   (750)   (500)   - (11,094)   (2,275)   (1,508)   (1,509)	Worldwide Dreambuilders Rally								(485)		-	(303)	(600)	(2,884)		(400)	-	-		3,265
Jurissic Adventure 37260 5,000 (500) (150) (1,100) (330) (2,016) - (2,725) (1,500) (5,150) (750) (700) (14,921) 26,70 (1888) American Scholar Competition 3758 500 (500) (150) (800) (240) (784) - (1,090) (600) (1,481) - (400) (400) (5,755) 7,55 (1,556) (1,566) (1,548) (1,5									-		-	_					-	=		9,024
Hiss American Scholar Competition 37598 500 (500) (150) (800) (240) (794) - (1,090) - (6,00) (1,545) - (400) - (400) - (6,109) (2,661)											1	-					-	-		
Alawaii Agriculture Conference   37612   400   (200)   (60)   (800)   (240)   (784)   - (1,090)   (700)   (1,481)   - (400)   (5,755)   7,51	Miss American Scholar Competition										-	-					-	2		(2,654
Skinawan Festival   35781   50,000   (2,500)   (750)   (4,000)   (1,200)   (3,360)   (3,150)   (14,006)   - (2,860)   (5,000)   (16,801)   (888)   (1,400)   (55,15)   (5,515)   (5,	Hawaii Agriculture Conference					(800)	(240)	(784)	-		-	-					-	-		7,510
Professional Community Day Sessio 38172 150 (100) (30) (200) (60) (336) (763) - (763) - (100) (1,030) - (100) - (100) - (2,719) (1,60) (1,600)									(2.150)		-	-					-	5		(9)
Coung At Heart Expo 2022 36324 4,000 (1,000) (300) (150) (45) (4,704) - (654) - (1,040) (1,500) (6,180) (425) (900) (16,898) 13,161 (1,680) (1,481) - (600) (16,898) 13,161 (1,680) (1,481) - (600) (1,689) 13,161 (1,881) (1,881) (1,881) - (1,040) (1,481) - (1,040) (1,441) - (1,040) (1,441) - (1,040) (1,441) - (1,040) (1,441) - (1,040) (1,481) - (1,040) (1,441) - (1,040) (1,441) - (1,040) (1,441) - (1,44									(3,150)		-	(2,860)					-			
Hawaii Health Workforce Summit 38142 400 (300) (90) (300) (90) (300) (90) (2,464) - (2,725) (400) (1,481) - (600) (8,450) (4,284) (400) (800) (240) (100) (300) (896) - (273) (500) (247) (25) (800) - (250) (4,161) (2,185) (100) (	Young At Heart Expo 2022								-			(1.040)					-	5		13,163
Conservation & Resources Enforcen Altrophysical Conservation & Resources & Altrophysical Conservation &	Hawaii Health Workforce Summit		400	(300)	(90)	(300)			-								1.0	-		
Inspecified 00000 300 (400) (120) (500) (150) (336) - (2,289) (400) (1,030) (100) (200) - (250) (5,775) 5,44 (1,050) (1,05	Na Kupuna Nights							(896)	9		2	(23)		(247)	(25)	(800)	-	(250)	(4,161)	(2,186
Inspecified 0000 300 (400) (120) (500) (150) (336) - (2,289) (400) (1,030) - (200) (5,425) 5,00 (150) (150) (336) - (2,289) (400) (1,030) - (200) (5,425) (2,72) (1,020) (1,02								(336)				3 <b>7</b> .3					1.50	(250)		
Inspecified 0000 200 (400) (120) (500) (150) (336) - (2,289) (400) (1,030) - (200) (5,425) (2,77) (1,050) (1,0	Unspecified																-	(230)		
Inspecified 00000 100 (400) (120) (500) (150) (336) - (2,289) (400) (824) - (200) (5,219) (2,510) (1,501) (1,5	Unspecified	00000	200	(400)	(120)	(500)	(150)	(336)	9			-					0.70	-		
Inspecified 00000 100 (400) (120) (500) (150) (336) - (2,289) (400) (824) - (200) (5,219) (2,51)	Unspecified								-		-	-						=	(5,219)	(2,51
									5			150					8 <del>.5</del> 8	1 -		
Total September 67,900 (11,700) (3,510) (14,050) (4,215) (20,944) (3,635) (47,241) - (4,203) (14,800) (53,666) (2,938) (8,400) - (500) (189,801) 138,51		55555	100	(100)	(120)	(500)	(150)	(330)		(2,209)			(400)	(024)		(200)	-		(3,219)	(2,51
lotal September 67,900 (11,700) (3,510) (14,050) (4,215) (20,944) (3,635) (47,241) - (4,203) (14,800) (53,666) (2,938) (8,400) - (500) (189,801) 138,51					-									-	-	-	-			
	Total September		67,900	(11,700)	(3,510)	(14,050)	(4,215)	(20,944)	(3,635)	(47,241)		(4,203)	(14,800)	(53,666)	(2,938)	(8,400)	-	(500)	(189,801)	138,518

Definite

Licenser LOC
Pending 1st Option CHANGE 33000 SERIES TO POSITIVE NUMBER ON BUDGET INPUT (EVENT ALLOC) WORKSHEET

	1		33007	33007	33013	33013	33014	33015	33016	33028	33030	33034	33035	33052	33075	33080	33100		
				Facility P/R	Security	Security P/R	Contracted	Event Security	Contracted	Dolino/Fivo	First Aid	Janikavial	Contracted	Allocated	Fii		T	Total Carrier	Discret Franch
Event Name	Event #	Attendance	Facility Wages		Wages	taxes benefits			Contracted Facility Labor	Police/Fire Expense	First Aid Expense	Janitorial Wages	Janitorial Labor	Utilities Expense	Engineering Wages	IT Wages	Insurance Expense	Total Service Expenses	Direct Event Income
Stars of Oceania	38028	300	(300)	(90)	(300)	(90)	(2,464)	-	(2,725)	-	-	(400)	(2,060)	-	(600)	- Trages	-	(9,029)	(3,254)
Global Breadfruit Summit	38030	300	(300)	(90)	(300)	(90)	(2,464)	-	(2,725)	-		(400)	(1,442)	-	(600)		-	(8,411)	(6,661)
Applied Superconductivity Conferer		1,800	(1,500)	(450)	(1,500)		(560)	(1,385)	(8,371)		(3,120)	(2,000)	(14,803)	(1,875)	(800)	(1,200)	12	(38,014)	138,587
Universal Show Queen Pageant Schools of the Future Conference	38054	1,000	(800)	(240)	(800)	(240)	(896)	(540)	(4,360)	(428)	(260)	(500)	(2,060)	(450)	(500)	-	-	(12,074)	10,992
Honolulu Board Of Realtors 100th A	37576	1,500 1,000	(1,000) (300)	(300) (90)	(1,000) (700)	(300) (210)	(1,904) (784)	(2,250) (270)	(5,014) (1,417)	-	(1,040)	(500)	(3,090)	(750)	(400)	-	-	(17,548)	29,547
Water Resilience in Hawaii	38120	200	(500)	(150)	(500)	(150)	(336)	(2/0)	(2,725)		(312)	(500) (600)	(1,030) (515)	(225)	(100) (300)	-		(5,938) (5,776)	18,887 (3,566)
<b>United Nations World Habitat Day</b>	38006	800	(800)	(240)	(1,000)	(300)	(672)		(1,962)	-	2	(600)	(4,120)	- 2	(400)	-		(10,094)	(1,794)
Gay Bowl XXI Closing Reception	37200	800	(800)	(240)	(1,000)	(300)	(672)	(225)	(1,962)	-	(260)	(600)	(2,060)	(50)	(200)	-	-	(8,369)	5,786
Professional Community Day - Sess		150	(100)	(30)	(200)	(60)	(336)	-	(763)	-	200	(100)	(1,030)	-	(100)	-	-	(2,719)	(1,669)
Unspecified Na Kupuna Nights - Malio Concert	00000 38082	500 400	(800) (800)	(240)	(1,000)		(1,680)	(720)	(3,052)	0. <b>=</b> 0	(832)	(500)	(4,000)	- (25)	(700)	-	(250)	(13,824)	15,876
Conservation & Resources Enforcer		50	(200)	(60)	(100) (200)	(30) (60)	(896)	-	(273) (1,145)	-	5	(500) (100)	(247) (824)	(25)	(800) (100)		(250)	(4,161)	(2,186) 7,929
University of Phoenix Graduation	00000	1,000	(2,500)	(750)	(250)	(75)	(1,568)	(1,080)	(4,898)	-	(243)	(1,500)	(1,545)	(150)	(600)	(100)	-	(2,689) (15,259)	1,281
Unspecified	00000	300	(400)	(120)	(500)	(150)	(336)		(2,289)	(i=)	-	(400)	(1,030)	(100)	(200)	(100)	(250)	(5,775)	5,400
Unspecified	00000	300	(400)	(120)	(500)	(150)	(336)		(2,289)	-	-	(400)	(1,030)	-	(200)			(5,425)	5,075
Unspecified	00000	300	(400)	(120)	(500)	(150)	(336)		(2,289)	-	-	(400)	(1,030)	1	(200)	8	-	(5,425)	(225)
Unspecified Unspecified	00000	200 200	(400) (400)	(120) (120)	(500) (500)	(150)	(336)	-	(2,289)	( <u>*</u>	#/ 50	(400)	(1,030)	-	(200)	-	-	(5,425)	(2,725)
Unspecified	00000	200	(400)	(120)	(500)	(150) (150)	(336) (336)	(5)	(2,289) (2,289)		5	(400) (400)	(824) (824)		(200) (200)	50	130	(5,219) (5,219)	(2,519) (2,519)
Unspecified	00000	100	(400)	(120)	(500)	(150)	(336)		(2,289)		-	(400)	(824)		(200)	-	1=6	(5,219)	(2,519)
Unspecified	00000	100	(400)	(120)	(500)	(150)	(336)	-	(2,289)	-	2	(400)	(824)		(200)	2	-	(5,219)	
			1.5		-	-	1,50	X.50			-	-		-	-	-	540	-	-
Total October		11,500	(13,900)	(4,170)	(12,850)	(3,855)	(17,920)	(6,470)	(59,704)	(428)	(6,067)	(12,000)	(46,242)	(3,625)	(7,800)	(1,300)	(500)	(196,830)	207,204
	. Ways	A STATE OF THE PARTY					Act Day 24	HAMMA AN	erus eras		(0,007)	(12/000)	(10)212)	(5/025)	(7/000)	(1,500)	(500)	(150,050)	207,204
American Medical Assn	26577	3,500	(3,000)	(900)	(4,000)	(1,200)	(3,696)	-	(15,260)	_	-	(4,000)	(19,053)	(3,650)		(2,500)	-	(58,459)	
PBX-22 Shawn Ray Hawaiian Classic	37813 38023	2,000 1,000	(800) (800)	(240) (240)	(300) (600)	(90) (180)	(2,464)	(2,769)	(1,308)	(100)	(533)	(1,500)	(8,240)	(1,351)		(100)	(-1)	(20,295)	16,200
HMSA Annual Meeting	37810	1,000	(400)	(120)	(700)	(210)	(560) (672)	-	(1,308) (2,071)	(190)	5	(1,000) (200)	(1,030) (2,266)	(75)	(500) (100)		151	(6,408) (6,814)	7,457 (2,309)
TRY Group 2022	37858	100	(400)	(120)	(300)	(90)	(0,2)	-	(1,635)		-	(200)	(3,605)	(75)	(100)	-	3 <del>-</del> 3	(6,450)	4,150
Unspecified	00000	1,000	(2,500)	(750)	(2,500)	(750)	(2,016)	(1,170)	(3,815)	-	(1,127)	(1,000)	(8,691)	-	(300)	_	-	(24,619)	17,221
Hawaii Food & Wine Festival	37900	500	(900)	(270)	(900)	(270)	(1,120)	(900)	(4,360)	-	(208)	(800)	(5,150)	(1,000)		-	-	(17,878)	28,227
Coin Show Expo Governor's Emergency Education Re	37334	1,000 400	(500) (500)	(150) (150)	(1,000)	(300)	(1,008)	-	(654)	-	(910)	(500)	(1,030)	(150)		=	17.	(6,602)	5,143
Miss Hawaii Teen USA & Miss Hawa		1,000	(300)	(90)	(2,200) (900)	(660) (270)	(1,344) (560)	(225)	(4,687) (1,853)	-	(260)	(500) (200)	(1,339) (2,472)	(450)	(300) (200)	_	-	(11,680) (7,780)	(6,380) 24,600
<b>Aloha Region Thanksgiving Tourna</b>	38124	500	(1,500)	(450)	(2,000)	(600)	(1,680)	(720)	(3,052)	-	(832)	(500)	(7,531)	(130)	(700)	2	-	(19,565)	10,135
College Hoops 2022	34540	1,000	(900)	(270)	(1,800)	(540)	(1,008)		(8,720)	-	(971)	(500)	(7,531)		(600)	-	-	(22,840)	(8,974)
Conservation & Resources Enforcen		50	(200)	(60)	(200)	(60)	(22.5)	12	(1,145)		-	(100)	(1,030)	-	(100)	-	-	(2,895)	4,983
Unspecified Unspecified	00000	300 300	(400) (400)	(120) (120)	(500) (500)	(150) (150)	(336) (336)	(*)	(2,289)	-	-	(400)	(1,030)	-	(200)	-	(250)	(5,675)	5,100
Unspecified	00000	200	(400)	(120)	(500)	(150)	(336)	-	(2,289) (2,289)	-	3	(400) (400)	(1,030) (824)		(200) (200)		1 <del>4</del> 3	(5,425) (5,219)	5,075 (2,519)
Unspecified	00000	100	(400)	(120)	(500)	(150)	(336)		(2,289)		-	(400)	(824)	-	(200)	-	-	(5,219)	
Unspecified	00000	100	(400)	(120)	(500)	(150)	(336)	-	(2,289)	191	-	(400)	(824)	-	(200)	-	-	(5,219)	(2,519)
			-	-		-		(-)		-	41		-	-	-	2	-	-	
Total November		14,050	(14,700)	(4,410)	(19,900)	(5,970)	(17,808)	(5,784)	(61,313)	(190)	(4,840)	(13,000)	(73,501)	(6,676)	(8,100)	(2,600)	(250)	(239,042)	66,173
			<b>使用的企业</b>														K SIGNATURE		
Central Pacific Bank Holiday Party Honolulu Board Of Realtors General		1,000	(500) (500)	(150)	(500)		(896)	(208)	(1,308)	-	(364)	(200)	(1,030)	(225)	(200)	-		(5,506)	14,154
Honolulu Marathon Expo	21642	1,200 20,000	(1,000)	(150) (300)	(600) (1,000)	(180) (300)	(672) (4,256)	(305) (810)	(1,308) (3,161)	-	(364)	(300)	(1,030)	(225)		-	-	(5,734)	8,171
JROTC Military Ball	37335	1,000	(700)	(210)	(800)	(240)	(672)	(225)	(1,962)	-	(1,092) (260)	(3,000) (200)	(8,691) (1,545)	(375) (50)		-	-	(24,385) (7,064)	1,140 4,061
College Hoops 2022	34541	1,000	(900)	(270)	(2,000)	(600)	(1,008)	(415)	(8,720)	18	(200)	(500)	(7,531)	(30)	(1,000)		-	(22,945)	(9,598)
MabuHI Pacific Expo & Summit	37997	10,000	(2,000)	(600)	(3,000)	(900)	(3,920)	(720)	(4,316)	-	(832)	(2,000)	(16,801)	(270)	(800)	<del>5</del>	-	(36,160)	61,134
Aloha Region Christmas Festival Conservation & Resources Enforcen	38125	500	(1,500)	(450)	(2,000)	(600)	(1,680)	(720)	(3,052)	-	(832)	(500)	(7,531)	-	(700)	-	-	(19,565)	
Holiday Concert with Na Leo (HCC E		50 500	(200) (600)	(60) (180)	(200) (800)	(60) (240)	(560)	(1,080)	(1,145)	\$ <b>3</b> 0	(607)	(100)	(824)	-	(100)	-	-	(2,689)	
Unspecified	00000	300	(400)	(120)	(500)	(150)	(336)	(1,000)	(1,674) (2,289)	-	(607)	(500) (400)	(1,030) (1,030)	(100)	(500) (200)	_		(7,771) (5,525)	(4,761) 5,375
Unspecified	00000	300	(400)	(120)	(500)	(150)	(336)	-	(2,289)	-	2	(400)	(1,030)	(100)	(200)	-	-	(5,425)	
Unspecified	00000	200	(400)	(120)	(500)	(150)	(336)	(*)	(2,289)	-	-	(400)	(1,030)	-	(200)	-		(5,425)	
Unspecified	00000	100	(400)	(120)	(500)	(150)	(336)	-	(2,289)	-	-	(400)	(824)		(200)	-	-	(5,219)	(2,519)
Unspecified	00000	100	(400)	(120)	(500)	(150)	(336)	-	(2,289)		-	(400)	(824)	-	(200)	2	-	(5,219)	(2,519)
			-	-	-	-						<u> </u>					-	-	-
Total December	STATEMENT	36,250	(9,900)	(2,970)	(13,400)	(4,020)	(15,344)	(4,483)	(38,091)	-	(4,351)	(9,300)	(50,752)	(1,020)	(5,000)			(158,631)	94,539

Licenser LOC
Pending 1st Option
Definite
CHANGE 33000 SERIES TO POSITIVE NUMBER ON BUDGET INPUT (EVENT ALLOC) WORKSHEET

EVENT ALLOCATION	Definite						•												
	1		33007	33007	33013	33013	33014	33015	33016	33028	33030	33034	33035	33052	33075	33080	33100		
				5 111 0/0									Contracted	Allocated				Apple 1000000 1 1000000000000 1 1000	
Event Name	Cuant #	A44	Facility Wasse	Facility P/R	Security	Security P/R	Contracted	Event Security	Contracted	Police/Fire	First Aid	Janitorial	Janitorial	Utilities	Engineering		Insurance	Total Service	Direct Event
	Event #	Attendance	Facility Wages		Wages	taxes benefits		Wages	Facility Labor	Expense	Expense	Wages	Labor	Expense	Wages	IT Wages	Expense	Expenses	Income
Hawaii Dental Assn	36672	3,000	(1,200)	(360)	(3,600)	(1,080)	(2,464)	(1,485)	(5,450)	-		(2,000)	(6,180)	(4,500)	(600)	-	-	(28,919)	10,556
The IAFOR International Conference Unspecified	00000	180 300	(500) (500)	(150)	(100)	(30)	(226)	-	(3,488)		-	(250)	(2,575)	-	(100)	-	(250)	(7,443)	5,192
Navy Exchange Pearl Harbor Holida		500	(500)	(150) (150)	(600) (500)	(180) (150)	(336)	170	(2,289)	-	(607)	(500)	(1,030)	-	(300)	-	(250)	(6,135)	4,140
Unspecified	00000	200	(500)	(150)	(600)	(180)	(1,232) (336)	-	(2,861) (2,289)		(607)	(300) (500)	(2,060)	7.	(100)	878		(8,460)	(3,245)
Unspecified	00000	100	(500)	(150)	(600)	(180)	(336)	-	(2,289)		-	(500)	(1,030) (824)	-	(300) (300)		-	(5,885)	(885)
Professional Community Day - Sess		150	(100)	(30)	(200)	(60)	(336)		(763)		15	(100)	(1,030)		(100)	-		(5,679) (2,719)	(3,179) (1,619)
Conservation & Resources Enforcen	38170	50	(200)	(60)	(200)	(60)	(555)	-	(1,145)	-	(J=0)	(100)	(1,030)	_	(100)	_	_	(2,895)	7,546
Zendesk	38216	3,000	(2,500)	(750)	(4,000)	(1,200)	(336)	(5,400)	(10,900)	(1,710)	(1,820)	(1,300)	(9,270)	(1,750)		(1,000)		(42,736)	(16,036)
<b>EssilorLuxottica-North America Sale</b>	38122	1,500	(1,000)	(300)	(2,000)	(600)	(336)	(5,400)	(6,000)	(1,710)	(1,820)	(500)	(7,000)	(1,625)	(800)	(1,000)		(29,091)	(11,891)
Unspecified	00000	300	(400)	(120)	(500)	(150)	(336)		(2,289)		-	(400)	(1,030)	(100)	(200)		(250)	(5,775)	5,400
Unspecified	00000	200	(400)	(120)	(500)	(150)	(336)	-	(2,289)	-	5 🗝 5	(400)	(824)	,,	(200)	-	,	(5,219)	(2,519)
Unspecified	00000	200	(400)	(120)	(500)	(150)	(336)		(2,289)		, <del>-</del>	(400)	(824)	-	(200)	5 <del>-</del> 1	-	(5,219)	
			-	-	-	-	-	-			-			2	1 121	-	-		
				-	-			-	-	-	-		-	-	-	-	-	-	
Total January	A GRADINES DE SON	9,680	(8,700)	(2,610)	(13,900)	(4,170)	(6,720)	(12,285)	(44,341)	(3,420)	(4,247)	(7,250)	(34,707)	(7,975)	(4,100)	(1,000)	(750)	(156,174)	(9,059)
Pacific Water Conference	37603	800	(500)	(150)	(1,700)	(510)	(4.222)	(2.060)	(2.725)			(200)	(6.100)	MINISTERNAL PROPERTY.					
AAU Volleyball Hawai'i Grand Prix	33417	2,500	(2,000)	(600)	(2,000)	(510) (600)	(1,232)	(3,060)	(2,725)		(2.240)	(300)	(6,180)	(1,800)		157	-	(18,557)	
Hawai'i State Judiciary Bar Exams	37554	2,300	(800)	(240)	(200)	(60)	(2,016)	(4,725)	(8,829)	-	(2,340)	(1,500)	(2,575)	(400)	(1,000)	_	9	(28,185)	
HPD Promotional Exams	38154	800	(600)	(180)	(1,000)	(300)	-0	.70	(2,953) (1,417)	-	(260)	(700)	(1,030)	(400)	(300)	-	-	(6,683)	
Conservation & Resources Enforcen		50	(200)	(60)	(200)	(60)			(1,145)	-	(260)	(300)	(2,060)		(500)	-	-	(6,617)	22,108
Unspecified	00000	300	(500)	(150)	(500)	(150)	(336)	-	(2,289)	-	-	(100) (400)	(1,030) (824)	(100)	(100) (200)	-	(250)	(2,895) (5,699)	5,386 5,476
Unspecified	00000	300	(500)	(150)	(500)	(150)	(336)	-	(2,289)		150	(400)	(1,030)	(100)	(200)	. 65	(250)	(5,555)	4,945
Unspecified	00000	300	(500)	(150)	(500)	(150)	(336)	-	(2,289)		-	(400)	(1,030)		(200)	-	-	(5,555)	4,645
Unspecified	00000	300	(500)	(150)	(500)	(150)	(336)	-	(2,289)	_	_	(400)	(9,270)		(200)			(13,795)	
Unspecified	00000	200	(500)	(150)	(500)	(150)	(336)	-	(2,289)	-	1-1	(400)	(1,030)	_	(200)			(5,555)	
Unspecified	00000	100	(500)	(150)	(500)	(150)	(336)	-	(2,289)		125	(400)	(1,030)	2	(200)			(5,555)	
Unspecified	00000	100	(500)	(150)	(500)	(150)	(336)	-	(2,289)	-		(400)	(1,030)	-	(200)	-	-	(5,555)	
			-		-	100		-	-		-			= 5	-	-	-	-	-
			(= 400)	()		-	-	-	-		200	-	· ·	-	-	-	- L -	-	-
Total February		6,000	(7,600)	(2,280)	(8,600)	(2,580)	(5,600)	(7,785)	(33,091)		(2,600)	(5,700)	(28,119)	(2,300)	(3,700)	-	(250)	(110,205)	145,435
Hawaiian Island Ministries	32939	4,500	(1,000)	(300)	(3,000)	(900)	(2,800)	(3,462)	(8,175)	-		(2,000)	(0.240)	(200)	(600)			(20.777)	53.704
Varsity Spirit Championships	34358	1,677	(500)	(150)	(1,500)	(450)	(560)	(3,402)	(2,616)	-	(624)	(2,000) (600)	(8,240) (5,150)	(300)	(600) (200)		-	(30,777) (12,350)	
Woman's Expo 2023	36658	8,000	(1,000)	(300)	(3,000)	(900)	(3,920)	(720)	(4,316)		(832)	(2,000)	(15,450)	(270)				(33,308)	
Hickam FCU	37169	1,000	(400)	(120)	(500)	(150)	(560)	(720)	(1,090)	-	(312)	(500)	(1,751)	(270)	(100)			(5,483)	
Honolulu Festival	23504	15,000	(1,500)	(450)	(3,500)	(1,050)	(2,016)	(9,000)	(11,990)	(760)	(936)	(3,000)	(10,300)	(2,600)		_		(47,902)	108,828
Spring Break Madness	36683	1,000	(1,500)	(450)	(1,500)	(450)	(2,800)	(1,755)	(4,796)	(,,,,	(1,040)	(800)	(8,240)	(2,000)	(1,000)	-	_	(24,331)	5,114
<b>Conservation &amp; Resources Enforcen</b>	38170	50	(200)	(60)	(200)	(60)	1.00 L		(1,145)	-		(100)	(824)	2	(100)	-	_	(2,689)	7,392
Unspecified	00000	300	(400)	(120)	(500)	(150)	(336)	-	(2,289)		-	(400)	(1,030)	(100)	(200)		(250)	(5,775)	
Unspecified	00000	300	(400)	(120)	(500)	(150)	(336)	-	(2,289)	-		(400)	(1,030)	,	(200)		00/	(5,425)	
Unspecified	00000	300	(400)	(120)	(500)	(150)	(336)		(2,289)	-		(400)	(1,030)	===	(200)	12	12	(5,425)	
Unspecified	00000	300	(400)	(120)	(500)	(150)	(336)	-	(2,289)	-	-	(400)	(1,030)		(200)	-	-	(5,425)	
Unspecified	00000	200	(400)	(120)	(500)	(150)	(336)	-	(2,289)	-		(400)	(1,030)	2	(200)	-	-	(5,425)	
Unspecified	00000	200	(400)	(120)	(500)	(150)	(336)	-	(2,289)	-	-	(400)	(1,030)	2	(200)		-	(5,425)	
Unspecified	00000	100	(400)	(120)	(500)	(150)	(336)	-	(2,289)	-	-	(400)	(824)	-	(200)		-	(5,219)	
Unspecified	00000	100	(400)	(120)	(500)	(150)	(336)		(2,289)	-		(400)	(824)	-	(200)	12	12	(5,219)	(2,719)
			-	-							0,70			7.	-	1.05	-	-	-
Total March		33,027	(9,300)	(2,790)	(17,200)	(5,160)	(15,344)	(14,937)	(52,440)	(760)	(3,744)	(12,200)	(E7 702\	(2.270)	(F.000\		(250)	(200.177)	105.404
Total Parcil	(0.52°C)(0.50°C)	LESSON LESSON	(5,500)	(2,750)	(17,200)	(3,100)	(13,344)	(14,53/)	(32,440)	(700)	(3,/44)	(12,200)	(57,783)	(3,270)	(5,000)	-	(250)	(200,177)	185,401

Definite

Licenser LOC
Pending 1st Option CHANGE 33000 SERIES TO POSITIVE NUMBER ON BUDGET INPUT (EVENT ALLOC) WORKSHEET

EVENT ALLOCATION	Definite		33007	33007	33013	33013	33014	33015	33016	33028	33030	33034	33035	33052	33075	33080	33100		
	THE REAL PROPERTY.				55015	33013	33011	55015	33010	33020	33030	33034	Contracted	Allocated	330/3	33080	33100		
				Facility P/R	Security	Security P/R	Contracted	Event Security	Contracted	Police/Fire	First Aid	Janitorial	Janitorial	Utilities	Engineering		Insurance	Total Service	Direct Event
Event Name	Event #	Attendance	Facility Wages	taxes benefits	Wages	taxes benefits	Security Labor	Wages	Facility Labor	Expense	Expense	Wages	Labor	Expense	Wages	IT Wages	Expense	Expenses	Income
American Roentgen Ray Society	37648	2,500	(1,800)	(540)	(4,000)	(1,200)	(2,912)		(5,014)	-	(2,860)	(2,500)	(9,270)	(650)	(800)	(1,400)	-	(32,946)	(24,596)
Preventing Trauma, Violence	37581	700	(500)	(150)	(800)	(240)	(1,344)	(346)	(2,398)		-	(1,600)	(4,326)	-	(200)	-	-	(11,904)	
Hapalua Marathon	29116	5,000	(1,000)	(300)	(2,000)	(600)	(896)	-	(1,079)	-	(433)	(600)	(4,120)	<u>-</u> 200	(500)	-	9	(11,528)	
First Hawaiian International Auto S Aloha Region Regionals		45,000 750	(500)	(150)	(2,300)	(690)	(2,464)	(2,250)	(8,066)	(1,900)	(1,612)	(1,100)	(18,861)	(12,750)	(600)	-	-	(53,243)	
Professional Community Day - Sess	37225 38175	150	(1,500) (100)	(450) (30)	(1,500) (200)	(450) (60)	(2,016) (336)	(1,170)	(3,741)		(1,127)	(700)	(7,531)	-	(1,000)	100		(21,185)	
Chopsticks and Wine	37872	1,000	(500)	(150)	(1,400)	(420)	(672)	(495)	(763) (1,308)		(208)	(100) (600)	(1,030) (3,090)	(225)	(100) (500)		-	(2,719)	
Hawai'i District Championships	38165	1,000	(1,500)	(450)	(2,000)	(600)	(3,920)	(2,025)	(6,714)		(650)	(700)	(7,531)	(225)	(1,000)	15		(9,568) (27,091)	
Kawaii Kon	00000	4,000	(2,000)	(600)	(3,000)	(900)	(3,920)	(4,846)	(4,316)	-	(953)	(1,000)	(15,450)	(545)	(600)	-		(38,131)	
Unspecified	00000	300	(400)	(120)	(500)	(150)	(336)	-	(2,289)	-	(,,,,	(400)	(1,030)	(100)	(200)		(250)	(5,775)	
Unspecified	00000	300	(400)	(120)	(500)	(150)	(336)	-	(2,289)		-	(400)	(1,030)	-	(200)	12	-	(5,425)	
Unspecified	00000	300	(400)	(120)	(500)	(150)	(336)	0 -	(2,289)	-	-	(400)	(1,030)	71	(200)	177		(5,425)	
Unspecified Unspecified	00000	300 300	(400) (400)	(120)	(500)	(150)	(336)	-	(2,289)	-		(400)	(1,030)	2	(200)	54	2	(5,425)	
Unspecified	00000	300	(400)	(120) (120)	(500) (500)	(150) (150)	(336)	-	(2,289)	-	-	(400)	(1,030)	=	(200)	-	-	(5,425)	
Unspecified	00000	200	(400)	(120)	(500)	(150)	(336)	-	(2,289) (2,289)	-	-	(400) (400)	(1,030)	-	(200)	-	-	(5,425)	
Unspecified	00000	200	(400)	(120)	(500)	(150)	(336)	-	(2,289)			(400)	(1,030) (824)	-	(200) (200)	-	-	(5,425)	
Unspecified	00000	200	(400)	(120)	(500)	(150)	(336)	-	(2,289)	_	-	(400)	(824)	2	(200)	107a	2	(5,219) (5,219)	
Unspecified	00000	100	(400)	(120)	(500)	(150)	(336)	20	(2,289)		-	(400)	(824)	-	(200)	2.00	-	(5,219)	
Unspecified	00000	100	(400)	(120)	(500)	(150)	(336)	-	(2,289)	-	-	(400)	(824)	-	(200)	040	-	(5,219)	
			-		_	-	-	-	-		-	-	-	-	-	-	-	-	-
Total April		62,700	(42.000)	(4.440)	(22 700)	(6.040)	(00 (00)			-		-			-	-	-	-	
Total April		62,700	(13,800)	(4,140)	(22,700)	(6,810)	(22,176)	(11,132)	(58,579)	(1,900)	(7,843)	(13,300)	(81,716)	(14,270)	(7,500)	(1,400)	(250)	(267,517)	203,251
Intl Symposium on Radiopharmace	34986	500	(1,000)	(300)	(1,500)	(450)	(1,288)	(796)	(4,709)			(800)	(4,120)		(500)	(1,000)		(16,463)	) (9,352)
Shinnyo-En Hawai'i	28707	2,000	(300)	(90)	(1,200)	(360)	(1,200)	(750)	(3,924)	1	(607)	(1,400)	(2,060)		(300)	(1,000)	-	(10,463)	
May Day 2023	36771	1,600	(800)	(240)	(700)	(210)	(560)	(1,440)	(3,052)		(607)	(500)	(2,060)	2	(500)			(10,669)	
Mothers Day Concert w/ Na Leo (He		500	(600)	(180)	(800)	(240)	(560)	(720)	(3,348)	-		(500)	(1,545)	-	(500)	-		(8,993)	
Na Hōkū Hanohano Awards	35689	1,000	(1,200)	(360)	(800)	(240)	(336)	(540)	(5,450)	~	(347)	(1,000)	(1,545)	-	(500)	6 <del>.</del> 0		(12,318)	
Aloha Region Summer Volleyball	37767	1,000	(1,500)	(450)	(2,000)	(600)	(2,016)	(1,350)	(4,316)	(202)	(1,127)	(800)	(7,531)	-	(1,000)	-	¥	(22,892)	
Jump Dance Convention  Myron B. Thompson Graduation	38045 00000	1,500 400	(700) (500)	(210)	(2,000) (600)	(600)	(896)	(3,240)	(2,175)	3	(243)	(600)	(5,150)	=	(300)		5	(16,113)	
Hawaii Baptist Academy Graduation	00000	2,000	(800)	(150) (240)	(800)	(180) (240)	(336) (1,120)	(415)	(1,465)	-	(260)	(600)	(1,030)	(200)	(300)	020	-	(5,161)	
Hawaii Technology Academy	00000	150	(500)	(150)	(500)	(150)	(336)	(415)	(1,962) (959)	5	(260)	(600) (500)	(2,060) (1,545)	(200)	(300) (200)		-	(8,997)	
Unspecified	00000	300	(400)	(120)	(500)	(150)	(336)	-	(2,289)	_	-	(400)	(1,030)	(100)	(200)	15	(250)	(4,840) (5,775)	
Unspecified	00000	300	(400)	(120)	(500)	(150)	(336)	12	(2,289)	2	-	(400)	(1,030)	(100)	(200)		(230)	(5,425)	
Unspecified	00000	300	(400)	(120)	(500)	(150)	(336)		(2,289)	-	-	(400)	(824)	2	(200)	-	2	(5,219)	
Unspecified	00000	300	(400)	(120)	(500)	(150)	(336)		(2,289)		27.3	(400)	(824)	-	(200)	0.00		(5,219)	
Unspecified	00000	300	(400)	(120)	(500)	(150)	(336)	)=	(2,289)	-	-	(400)	(824)	2	(200)	-	-	(5,219)	
Unspecified Unspecified	00000	200 200	(400) (400)	(120) (120)	(500) (500)	(150) (150)	(336)		(2,289)		15	(400)	(824)	-	(200)	-	-	(5,219)	
Unspecified	00000	100	(400)	(120)	(500)	(150)	(336) (336)	-	(2,289) (2,289)	~	-	(400) (400)	(824)	-	(200)	0.70	5	(5,219)	
Unspecified	00000	100	(400)	(120)	(500)	(150)	(336)	e e	(2,289)		-	(400)	(824) (824)	-	(200) (200)	-	-	(5,219)	
Unspecified	00000	100	(400)	(120)	(500)	(150)	(336)		(2,289)		-	(400)	(824)		(200)	15		(5,219) (5,219)	
			1 -		187 2.74	-		-	(2,205,		-	(100)	(021)	-	(200)	-	-	(3,213)	(2,319)
				-	-	-	-		,	E_	-	2	- 197			-	-		
Total May		12,850	(11,900)	(3,570)	(15,900)	(4,770)	(10,808)	(8,502)	(54,250)	(202)	(3,189)	(11,300)	(37,298)	(300)	(6,400)	(1,000)	(250)	(169,640)	84,036
The Luau Volleyball	37398	3,000	(1,500)	(450)	(2,000)	(600)	(4.256)	(4.050)	(6.3E0)		(4.226)	(4 500)	(7.530)	(100)	(1.000)		THE STATE OF	CONTRACTOR OF THE PARTY OF THE	
HPMG Professional Development Da		3,000	(1,000)	(300)	(600)	(180)	(4,256) (336)	(4,050)	(6,758) (1,090)	-	(1,236) (607)	(1,500) (600)	(7,529) (6,180)	(400)	(1,000) (300)	-		(31,279)	
Hawai'i Hotel & Restaurant Show	35828	3,500	(1,500)	(450)	(2,000)	(600)	(1,680)	(2,138)	(3,597)		(824)	(1,500)	(8,240)	(399)	(500)	11 <del>-</del>	-	(11,193) (23,428)	
Unspecified	00000	300	(400)	(120)	(500)	(150)	(336)	.2,2557	(2,289)	-	(021)	(400)	(1,030)	(100)	(200)	-	(250)	(5,775)	
Unspecified	00000	300	(400)	(120)	(500)	(150)	(336)	-	(2,289)	<u></u>	521	(400)	(1,030)	(75)	(200)	-	(250)	(5,750)	
Unspecified	00000	300	(400)	(120)	(500)	(150)	(336)	=	(2,289)	*		(400)	(1,030)	-	(200)	190	,	(5,425)	
Unspecified	00000	200	(400)	(120)	(500)	(150)	(336)		(2,289)		-	(400)	(1,030)	-	(200)		-	(5,425)	
Unspecified Unspecified	00000	200 100	(400) (400)	(120)	(500)	(150)	(336)	-	(2,289)	-	-	(400)	(1,030)	-	(200)	-	-	(5,425)	
Unspecified	00000	100	(400)	(120) (120)	(500) (500)	(150) (150)	(336) (336)		(2,289)		17.0	(400)	(1,030)	=	(200)	-	=	(5,425)	
Unspecified	00000	100	(400)	(120)	(500)	(150)	(292)	_	(2,289) (2,333)	-	120	(400) (400)	(1,030) (876)	*	(200)	-	-	(5,425)	
	55555	200	(.50)	(120)	(500)	(150)	(232)		(2,333)	Ē.	-	(400)	(8/6)	-	(200)	-	-	(5,271)	(2,506)
Y				-	-		-	-	-	_	-		-						
Total June	ACTION OF THE PARTY OF THE PART	11,100	(7,200)	(2,160)	(8,600)	(2,580)	(8,916)	(6,188)	(29,801)	-	(2,667)	(6,800)	(30,035)	(974)	(3,400)	-	(500)	(109,820)	36,992
Grand Total		352 357	(122 700)	(30,000)	(170 200)	(52.000)	(166 335)	(422	NEW PARKS										
Grand Total		353,257	(132,700)	(39,800)	(179,300)	(53,800)	(169,300)	(123,700)	(577,400)	(6,900)	(58,100)	(130,400)	(607,500)	(50,600)	(74,900)	(9,700)	(4,500)	(2,218,600)	1,582,999

License LOC
Pending 1st Option
Definite

	EVENT ALLOCATION	Definite		40810	40921		41805	41000		42060	42070		42205	42200		42605	42700	
		NESCHIOL I		40010	1 40921		Contracted	41990 Electrical		42060 Gross	42070 A/V		42205 Gross	42390 Internet		42605 Gross	42790 Rigging	
				Self Parking	Contracted Self		Electrical	Concessionair		Contracted	Concessionair		Contracted	Concessionaire		Contracted	Concessionair	
	Event Name	Event #	Attendance	Sales	Parking Labor	Net Parking	Sales		Net Electrical	A/V	e Share	Net A/V	Internet Sales	Share	Net Internet	Rigging Sales	e Share	Net Rigging
	Goldschmidt Conference	37251	2,500	500	500	-	2,500	1,500	1,000	10,000	8,000	2,000	30,000	30,000	-	-	-	-
	Monet	37891	60,000	275,000	25,000	250,000	-/	-	-	-	-	-	-	-	-	300,000	240,000	60,000
	Hawai'i Youth Symphony	36646	250	2,900	_	2,900	-	-	-	-		-	-		-	-		-
	Summer Bash	36694	2,500	2,500	400	2,100	-		-	(*)	-	-	540	-	-	-	-	-
•	Mrs. Philippines World	38108	300	2,500	400	2,100	-	0.70		-	-		(*)			-		153
	Pacific Rim Championships	37635	1,200	18,000	3,000	15,000	-	( <u>*</u> )	2	500	400	100	-	2		-	-	121
	Annual Native Hawaiian Convention		1,000	500		500			*	7	222.5		-	=		-		1.50
	Educational Leadership Institute	38066	1,000	7,500	700	6,800	-	-	-	14,000	11,200	2,800	-	-	-	-		-
	5-0 Volleyball Tournament Hawai'i State Judiciary Bar Exams	36694 37388	1,200	12,500	3,000	9,500	-	-	-	200	160	40	-			3-0	-	
	Na Kupuna Nights	38078	250 400	1,800 500	500	1,800	-	-	5	200	160	40		-				150 100
	PSI Seminars	37851	100	500	300	500	600	360	240	1,700	1,360	340	-	-	-	-	-	-
	Hawaii Home Buyers & Remodeling		1,000	4,300	600	3,700	-	500	210	1,000	800	200	-	2	-	2	2	-
	Aloha Region Friendship Tourname		800	5,760	1,860	3,900	-		-	500	400	100	-		-	-	-	
	Na Hoku Hanohano Awards	35690	1,000	4,800	300	4,500	-		_	-	-	-	-	2		5,000	4,000	1,000
	Conservation & Resources Enforcer	38170	50	300	-	300	-	1.0	-	-	-	-	-	-	_	-	-	-
	Unspecified	00000	300	1,000	-	1,000	-	-	-	5,000	4,000	1,000	1,000	1,000	-	35		-
	Unspecified	00000	200	500	-	500	-	-	-	2,000	1,600	400	500	500	-	-	-	(0)
	Unspecified	00000	100	500	1.00	500	-		-	2,000	1,600	400	500	500				-
				-	120	-	-	-	-	-	-	-	-	-	-		-	-
	T_1-17.1.		74 150	244 000	20.200	305.000	2.400	1.000	4 240	20000	20 520	7.200	22.000			207 222	244.000	
	Total July	No. Special Confession	74,150	341,860	36,260	305,600	3,100	1,860	1,240	36,900	29,520	7,380	32,000	32,000		305,000	244,000	61,000
	Second Look Meeting	37846	1,400	6,800	1,800	5,000				5,000	4,000	1,000	5,000	5,000	SHEET KANKENSES	THE PROPERTY OF THE PARTY OF TH		
	HPH Summer Student	37486	100	800	300	500	-	_		5,000	1,000	1,000	5,000	3,000		-		-
	RNDC USA Holiday Tradeshow	37896	900	3,000	500	2,500		-	-	1,800	1,440	360	1,100	1,100	-	-		-
	Storm Quality Workshops	37722	400	6,000	1,000	5,000	_	-	2	22,000	17,600	4,400	-,	-,	-		-	-
	Indo-Pacific Maritime Security Exch		300	3,000	500	2,500	-	-	-	,	-	-	-	-	-	-	2	-
	Office on Language Access	38141	100	500	-	500	-	-	-	1,000	800	200	1.5	-	670			15
	Lopez/Lee Wedding	38036	150	1,200	-	1,200	-	-	-	-	2	-	-	¥	-	-		-
	Fire Fighter Recruit Test	38146	750	1,000	300	700	7		-	-	-	-	-	-				-
	Comic Con Honolulu	37568	8,000	22,000	2,500	19,500	2,000	1,200	800	4,000	3,200	800	1,000	1,000	-	-	-	
	College Tournaments Hawaii - Volle		500	3,600	300	3,300		13-1	-	-		-	-	-	-	-	-	-
	Na Kupuna Nights	38079	400	500	500	-	-	-		10.000		2 000	.5	-	-	5	-	-
	Intl Society of Neurochemistry Conservation & Resources Enforcer	38116 38170	400 50	500 300	-	500 300	-	-	-	10,000	8,000	2,000	-	-	-	-	-	-
	Unspecified	00000	300	1,000		1,000	5705 cont		ē	5,000	4,000	1,000	1,000	1,000	1.50		-	979
	Unspecified	00000	200	500		500	-		-	2,000	1,600	400	500	500	-	-	-	
	Unspecified	00000	100	500		500	129		2	2,000	1,600	400	500	500	-	2		-
				-	-	-	-		-	-	-	-	-	-	-	-	-	200
					-	1.9		-		-		(7)	-	-	-	-		-
	Total August		14,050	51,200	7,700	43,500	2,000	1,200	800	52,800	42,240	10,560	9,100	9,100		-		
			All SASSES				With the second											
	Hula Halau O Kamuela 20th Annive		1,200	4,000	1,000	3,000	-		-	1,200	960	240	-		-	-	-	7-
	Worldwide Dreambuilders Rally Aloha Festivals - Float Building	38044 38088	1,300 200	6,800	1,800	5,000	188	10 <del>-</del> 11		5,000	4,000	1,000	5,000	5,000	-		- ·	1-1
	Hawai'i World Class Wedding Expo		3,150	6,000	600	5,400	5,000	3,000	2,000	300	240	60	76	5	(*)	5.		100m2 000m2
	Jurassic Adventure	37260	5,000	20,000	2,000	18,000	3,000	3,000	2,000	300	240	-		-	-	-		· ·
	Miss American Scholar Competition		500	4,200	2,180	2,020	-		2	- 2	- î	-						
	Hawaii Agriculture Conference	37612	400	7,400	900	6,500	(=)		-	15,000	12,000	3,000	-				-	-
	US National Sake Appraisal	38143	50	300	300	-,	200	120	2			-	2	2	-	- 2	-	-
	Okinawan Festival	35781	50,000	31,000	3,500	27,500	5,500	3,300	2,200	1,400	1,120	280	-	-	-	-	-	-
	Professional Community Day Session		150	1,000	-	1,000	-	-		500	400	100		-		-	-	
	Young At Heart Expo 2022	36324	4,000	12,000	1,500	10,500	2,500	1,500	1,000	3,800	3,040	760	20	2	-	· ·	-	0.20
	Hawaii Health Workforce Summit	38142	400	1,200	700	500	-	0.50	-	1,000	800	200	=	-	-	-	ē.	10m
	Na Kupuna Nights	38080	400	500	500		-	-	2	사 수 <u>교</u> 부	2	20	-	=	-	2	-	-
	Conservation & Resources Enforcer		50	300	1=72	300	l <del>=</del> 0	10 <del>-</del> 10	-		-		-		-	-	-	-
	Unspecified	00000	300	1,000	-	1,000	-	-	-	5,000	4,000	1,000	1,000	1,000	-	7	·**	
	Unspecified Unspecified	00000	300 200	500 500	( <del>-</del> )	500 500	-	-	-	5,000	4,000	1,000	1,000	1,000	-	-	-	-
	Unspecified	00000	100	500	-	500		1.5	5	2,000	1,600	400	500	500	(E)		180	55 <b>5</b> 5
	Unspecified	00000	100	500	-	500		-	-	-	-	-	-	-	-	-	_	
	Unspecified	00000	100	500	-	500	120	-	- 2	-	-	-		-	-	2	-	-
	www.retrafi.fdfAff.fd			-		-	-	-		200	-		-	-	-			
	8			-			-	-							070			
	Total September	tues and ser-	67,900	98,200	14,980	83,220	13,000	7,800	5,200	40,200	32,160	8,040	7,500	7,500			-	
					A. 1 . 1 . 1 . 1 . 1 . 1 . 1 . 1 . 1 . 1													

License LOC
Pending 1st Option
Definite

EVENT ALEGORITON	Deminte		40810	40921		41805	41990		42060	42070		42205	42390		42605	42790	
						Contracted	Electrical		Gross	A/V		Gross	Internet		Gross	Rigging	
				Contracted Self		Electrical	Concessionair		Contracted	Concessionair		Contracted	Concessionaire	N. 27 C.	Contracted	Concessionair	
Event Name		Attendance	Sales	Parking Labor		Sales	e Share	Net Electrical	A/V	e Share	Net A/V	Internet Sales	Share	Net Internet	Rigging Sales	e Share	Net Rigging
Stars of Oceania	38028 38030	300	1,200	700	500	-	1.5	-	1,000	800	200	-	-		-	-	-
Global Breadfruit Summit Applied Superconductivity Confere		300 1,800	1,200 500	700	500 500	2,500	1,500	1,000	1,000	800 8,000	200	20.000	20.000			-	-
Universal Show Queen Pageant	38054	1,000	5,000	1,000	4,000	2,300	1,300	1,000	10,000	8,000	2,000	30,000	30,000	_		-	-
Schools of the Future Conference	37576	1,500	14,000	2,000	12,000	5,000	3,000	2,000	5,000	4,000	1,000	5,000	5,000				-
Honolulu Board Of Realtors 100th		1,000	5,000	700	4,300	1,500	900	600	5,000		1,000	500	500			-	-
Water Resilience in Hawaii	38120	200	3,000	600	2,400	-	2	-	-	-	-		5	15		-	
United Nations World Habitat Day	38006	800	3,000	600	2,400	-	-	-	5,000	4,000	1,000	-	~	-		-	-
Gay Bowl XXI Closing Reception Professional Community Day - Sessional	37200 38173	800	3,000	600	2,400	-		-	-	-	-	=		:	E	17	2=0
Unspecified	00000	150 500	1,000 3,600	300	1,000 3,300	-	-	-	500	400	100	-	-	-		-	-
Na Kupuna Nights - Malio Concert		400	500	500	3,300	7 <u>-</u> 0		-		0	-	2	- 0			-	-
Conservation & Resources Enforce		50	300		300	-	-	-	-	-	-	-		-	-0 -	-	3 <del>=</del> 0
University of Phoenix Graduation	00000	1,000	1,200	300	900	-	-	-	-		-	1,500	1,500		- 5,800	4,640	1,160
Unspecified	00000	300	1,000	-	1,000		-		5,000		1,000	1,000	1,000	-	20 " 2	-	
Unspecified	00000	300	1,000		1,000		F1		5,000	4,000	1,000	1,000	1,000	-	£ .	-	-
Unspecified Unspecified	00000	300 200	1,000 500	-	1,000 500	-	-	-	2,000	1,600	400	-		-			-
Unspecified	00000	200	500		500	-	7. 2	7 <u>-</u> 7 <u>-</u> 0	1,000 1,000	800 800	200 200		*		# 	-	-
Unspecified	00000	200	500		500		0. •	-	1,000	-	-	5				.50 (80	
Unspecified	00000	100	500	2	500	-	-	-	-		-		1.7			-	
Unspecified	00000	100	500	-	500	-	-1			2	-		2		21 2	-	
			-		-	-	-	-	-		-	-	-	-	E) W	-	-
Total October		11,500	48,000	8,000	40,000	9,000	5,400	3,600	41,500	33,200	8,300	39,000	39,000		F 000	4.640	1 1 6 0
				C)GGG	10,000	3,000	3,100	5,000	41,500	33,200	4,300	39,000	39,000		- 5,800	4,640	1,160
American Medical Assn	26577	3,500	2,300	1,300	1,000	21,000	12,600	8,400	70,000	56,000	14,000	75,000	75,000		- 11,000	8,800	2,200
PBX-22	37813	2,000	7,000	800	6,200	9,000	5,400	3,600	10,000	8,000	2,000	1,200	1,200	-	e: •	1-0	0-1
Shawn Ray Hawaiian Classic HMSA Annual Meeting	38023 37810	1,000 1,000	5,000 5,000	1,000	4,000	-	-	-	12	-	-	-	-	-			
TRY Group 2022	37858	100	500	800	4,200 500	-			2,000	1,600	400	5,000	F 000	-	- 7,000	5,600	1,400
Unspecified	00000	1,000	7,200	3,300	3,900	-		-	500	400	100		5,000			-	-
Hawaii Food & Wine Festival	37900	500	4,800	700	4,100	-		-	-	-	-	-	-			-	-
Coin Show Expo	37334	1,000	3,500	900	2,600	-	2	-	-		-		-			-	-
Governor's Emergency Education R		400	3,000	500	2,500	(*)	-	-	2,000		400	-	12		20 2	2	
Miss Hawaii Teen USA & Miss Hawa		1,000	4,000	600	3,400	-	-	-	1,500	1,200	300	- 5		-		(=)	(5)
Aloha Region Thanksgiving Tourna College Hoops 2022	34540	500 1,000	3,600 2,000	300 800	3,300 1,200	-	-	-	200	160	40	-	-		1 200	060	240
Conservation & Resources Enforcer		50	300	-	300	-			200	160	40				- 1,200	960	240
Unspecified	00000	300	1,000		1,000	-	1.0	-	5,000	4,000	1,000	1,000	1,000			-	-
Unspecified	00000	300	1,000	626	1,000	-		-	2,000	1,600	400	-				-	-
Unspecified	00000	200	500	-	500	-	-	-	1,000	800	200	=	19	-	20 20	120	
Unspecified	00000	100	500	-	500	-		7 - 5	-	-	-	=	-	3-		-	7 <del>-</del> 1
Unspecified	00000	100	500		500	-	-	-	-	-		-	-	-		-	-
					- 9	-	-	-	-	- 1	-		-			-	-
Total November		14,050	51,700	11,000	40,700	30,000	18,000	12,000	94,200	75,360	18,840	82,200	82,200	-	19,200	15,360	3,840
Central Pacific Bank Holiday Party	37840	1,000	2,500	500	2,000		HALL STATE		10.000	0.000	2.000			WEARING !			
Honolulu Board Of Realtors Genera		1,000	5,000	600	2,000 4,400	1,500	900	600	10,000 4,800	8,000 3,840	2,000 960	500	500	15	<u></u>	-50	10.7
Honolulu Marathon Expo	21642	20,000	10,000	1,500	8,500	2,500	1,500	1,000	4,000	3,040	900	3,200	3,200			-	-
JROTC Military Ball	37335	1,000	3,000	600	2,400	-	-	-,000	100 m	2		5,200	5,200		a î	-	-
College Hoops 2022	34541	1,000	2,000	800	1,200			<del>-</del>	200	160	40		-		- 1,200	960	240
MabuHI Pacific Expo & Summit	37997	10,000	24,000	4,000	20,000	800	480	320	2,000	1,600	400	500	500	-		-	(45)
Aloha Region Christmas Festival	38125	500	3,600	300	3,300	5 <del>.</del> 5	10 <del>-1</del>	-	10 <del>-</del> 0	-	-	-	-		e =	920	-
Conservation & Resources Enforcer Holiday Concert with Na Leo (HCC)		50 500	6,000	1,000	5,000		-		-						5 5	1.5	
Unspecified	00000	300	1,000	1,000	1,000	3 <b>-</b> 3	-	-	5,000	4,000	1,000	1,000	1,000			-	-
Unspecified	00000	300	1,000		1,000	-	9 <b>=</b> 9	~	5,000	4,000	1,000	1,000	1,000			-	-
Unspecified	00000	200	500	-	500	-		-	2,000	1,600	400	-,	-,555	-		-	-
Unspecified	00000	100	500		500		-	-	-	-	-		-			(5)	
Unspecified	00000	100	500	( <b>*</b> )	500	( <del>=</del> )	0. <b>-</b> 0	-		-	-	-	-			140	-
			-	-	- :	-						-			2 5 2 2	-	-
Total December		26 250	E0 000	0.200	FO COO	4.000											
Total December		36,250	59,900	9,300	50,600	4,800	2,880	1,920	29,000	23,200	5,800	6,200	6,200		- 1,200	960	240

EVENT ALLOCATION	Definite		40810	40921		41805	41990		42060	42070		42205	42390		42605	42790	
	legical to the		10010	10321		Contracted	Electrical		Gross	A/V		Gross	Internet		Gross	Rigging	
_			Self Parking	Contracted Self		Electrical	Concessionair		Contracted	Concessionair		Contracted	Concessionaire		II I		A .
Event Name	Event #	Attendance	Sales	Parking Labor	Net Parking	Sales		Net Electrical	A/V	e Share	Net A/V	Internet Sales	Share	Net Internet	Contracted	Concessionair	Nat Biasia
Hawaii Dental Assn														Net Internet	Rigging Sales	e Share	Net Rigging
	36672	3,000	13,500	2,000	11,500	30,000	18,000	12,000	12,000	9,600	2,400	4,000	4,000	-	-	-	
The IAFOR International Conference		180	700	*	700	5	.50	-	3,200	2,560	640	-		-	-	-	
Unspecified	00000	300	500	-	500	-	2	-	5,000	4,000	1,000	1,000	1,000	-		-	
Navy Exchange Pearl Harbor Holida		500	2,500	500	2,000	7.		(-)	~	-	-	-	-	-	-	-	
Unspecified	00000	200	500	2	500	2	-	-	-	-	-	-			(70)	17.	
Unspecified	00000	100	500		500		-	0.00	-	-		-	-		-	-	
Professional Community Day - Sess		150	1,000	-	1,000	-	-	-	500	400	100		-	-		-	
Conservation & Resources Enforcer		50	300		300	-	-	-	8	-	-	·	-	-	-	-	
Zendesk	38216	3,000	3,000	800	2,200	10,000	6,000	4,000	120,000	96,000	24,000	25,000	25,000	-	-	-	
EssilorLuxottica-North America Sale		1,500	2,000	600	1,400	10,000	6,000	4,000	100,000	80,000	20,000	20,000	20,000	-	-	100	
Unspecified	00000	300	1,000		1,000		-	(40)	5,000	4,000	1,000	-	-	-	-	-	
Unspecified	00000	200	500	2	500	2	-	-	1,000	800	200			-	-	-	
Unspecified	00000	200	500	-	500		-	-	-	-	2		_	2	-	-	
			-	8	-	=	Ē	1070	-		e =	(E)	-	-	-	£.	
reflect days a series of the series			-	-	-	-	-	_	-	_		-	-		_	-	
Total January	2-1	9,680	26,500	3,900	22,600	50,000	30,000	20,000	246,700	197,360	49,340	50,000	50,000	-		-	
<b>大学等的关系,不是不是一个一个一个一个一个一个一个一个一个一个一个一个一个一个一个一个一个一个</b>	OHIS AND								K. B. L. C. S. C. C.			de trot to the				別談部 海自然初	
Pacific Water Conference	37603	800	15,000	1,500	13,500	12,000	7,200	4,800	3,000	2,400	600	1,200	1,200	EMORRAL DESCRIPTION -		en pulserens non e	The second second
AAU Volleyball Hawai'i Grand Prix	33417	2,500	25,000	4,000	21,000	/	.,,===	.,000	400	320	80	1,200	1,200		_		
Hawai'i State Judiciary Bar Exams	37554	250	1,800	450	1,350	2		-	200	160	40	2	120	2		0.20	
<b>HPD Promotional Exams</b>	38154	800	3,000	500	2,500	_			200	100	-10					-	
Conservation & Resources Enforcer		50	300	500	300						2		-	-	-	-	
Unspecified	00000	300	1,000	_	1,000				5,000	4,000	1,000	1.000	1.000	-	-		
Unspecified	00000	300	1,000	2	1,000		-		5,000	4,000				-	-	-	
Unspecified	00000	300	500	-	500	-	-	35.			1,000	1,000	1,000	-		-	
Unspecified	00000	300	500	ā.	500			-	5,000	4,000	1,000	-	-	-	-	-	
Unspecified	00000	200	500		500	-		1.5	1 000	- 000	200	583	5#S	-	-	-	
Unspecified	00000			-		-	-	-	1,000	800	200	-	-	-	-	-	
Unspecified	00000	100 100	500 500	5	500			-	-	(5)	-	-	-	-	-	-	
Unspecified	00000	100	500	-	500	-	-	-	-	-	5	-	-	-	.50	1.70	
			-	5	•	-	-	( <del>-</del> )	-	-	-	-	(2)	-	200	-	
													-		-		
Total February	250 500 50	6,000	49,600	6,450	43,150	12,000	7,200	4,800	19,600	15,680	3,920	3,200	3,200	-	-	-	
	22020	4.500	45.000											<b>随任公司的</b>			
Hawaiian Island Ministries	32939	4,500	15,000	2,500	12,500	2,000	1,200	800	11,000	8,800	2,200	500	500	-	-	-	
Varsity Spirit Championships	34358	1,677	3,000	1,200	1,800	20.5		-		-	-		-	-	-	40	
Woman's Expo 2023	36658	8,000	19,200	3,700	15,500	800	480	320	2,000	1,600	400	500	500	=	-	. 50	
Hickam FCU	37169	1,000	3,000	500	2,500	-	-	-	1,500	1,200	300	-	-	2	121	21	
Honolulu Festival	23504	15,000	21,000	4,000	17,000	3,500	2,100	1,400	11,000	8,800	2,200	17.1	-	-	24,000	19,200	4,80
Spring Break Madness	36683	1,000	8,000	2,000	6,000	-	-	-	500	400	100	500	500	-	-	-	
Conservation & Resources Enforcer		50	300	-	300	-		190	-	-			-	-	-	-	
Unspecified	00000	300	500	-	500	-	말	7 <u>-</u> 2	5,000	4,000	1,000	1,000	1,000	-		-	
Unspecified	00000	300	500	-	500	-	~	-	5,000	4,000	1,000	1,000	1,000	-	-	_	
Unspecified	00000	300	500	<u>=</u> :	500	- 2	2	-	5,000	4,000	1,000		_,,555	-	7.00		
Unspecified	00000	300	500	-	500	-			5,000	4.000	1,000	-	-		-	2	
Unspecified	00000	200	500		500		_	-	1,000	800	200	1-01					
Unspecified	00000	200	500	-	500	2	2	-	1,000	800	200			3		_	
Unspecified	00000	100	500	-	500	-	_	_	1,000	-	200	(5)	151	7.	958 494	- Tr	
Unspecified	00000	100	500	2	500	12	0		-		-		-	-		-	
	00000	100	500	_	500		ē					150	-	-	3.5		
						-		-	-	-	-	-	-	-	-	-	
Total March		33,027	73,500	13,900	59,600	6,300	3,780	2,520	40 000	20 400	0.600	3 500	3 500		24.000	10 200	4.00
Total Platell		33,027	73,300	13,500	39,000	0,300	3,780	2,520	48,000	38,400	9,600	3,500	3,500		24,000	19,200	4,800
	SESSION STATES	The Control of the Control of the	STATE OF THE PARTY														

**EVENT ALLOCATION** 

License LOC
Pending 1st Option
Definite

40810 40921 41805 41990 42060 42070 42205 42390 42605 42790 Contracted Electrical Gross A/V Gross Internet Gross Rigging Self Parking Contracted Self Electrical Concessionair Contracted Concessionaii Contracted Concessionaire Contracted Concessionai Event Name Event # Attendance Sales Parking Labor Net Parking Sales e Share Net Electrical e Share Net A/V e Share A/V Internet Sales Share Net Internet | Rigging Sales Net Rigging American Roentgen Ray Society 37648 2,500 2,000 1,500 500 3,500 2,100 1,400 60,000 48,000 12,000 105,000 105,000 **Preventing Trauma, Violence** 37581 700 8,400 3,100 5,300 11,500 9,200 2,300 29116 5.000 3.000 Hapalua Marathon 430 2,570 400 320 80 45,000 60,000 First Hawaiian International Auto S 32945 3,000 57,000 85,000 51,000 34,000 4,000 3,200 800 Aloha Region Regionals 37225 750 5,400 1,500 3,900 500 500 400 100 500 Professional Community Day - Sessi 1.000 1.000 38175 150 500 400 100 900 Chopsticks and Wine 37872 1,000 8,000 7,100 3,000 2,400 600 Hawai'i District Championships 38165 1,000 3,600 300 3,300 40 160 200 Kawaii Kon 00000 4,000 9,600 1,600 8,000 400 800 480 320 2.000 1.600 500 500 00000 300 1,000 Unspecified 1,000 5,000 4.000 1,000 1,000 1,000 Unspecified 00000 300 1,000 1,000 5,000 4,000 1,000 1,000 1,000 Unspecified 00000 300 1,000 1,000 5,000 1,000 4.000 00000 Unspecified 300 500 500 5,000 4,000 1,000 00000 300 500 500 Unspecified Unspecified 00000 300 500 500 Unspecified 00000 200 500 500 1,000 800 200 00000 500 500 Unspecified 200 1,000 800 200 00000 Unspecified 200 500 500 1,000 800 200 00000 100 500 500 800 Unspecified 1,000 200 Unspecified 00000 100 500 500 Total April 62,700 108,000 12,330 95,670 89,300 53,580 35,720 106,100 84,880 21,220 108,000 108,000 Intl Symposium on Radiopharmacei 34986 500 1,000 900 100 10,000 8,000 2,000 Shinnyo-En Hawai'i 28707 2,000 8,000 1,000 7,000 2,400 1.920 480 May Day 2023 36771 1,600 5,000 800 4,200 15,000 12,000 3,000 Mothers Day Concert w/ Na Leo (HC 37563 500 5,000 1,000 4.000 Na Hökü Hanohano Awards 1,000 4,800 300 4,500 5,000 4,000 1,000 37767 Aloha Region Summer Volleyball 1,000 7,200 3,600 3,600 250 200 50 **Jump Dance Convention** 38045 1,500 4,500 3,000 1.500 1,750 1,750 Myron B. Thompson Graduation 00000 400 3,360 500 2,860 2,500 2,000 500 2,000 Hawaii Baptist Academy Graduation 00000 2,000 500 1,500 2,500 2,000 500 1,280 Hawaii Technology Academy 00000 150 280 1,000 Unspecified 00000 300 1,000 1,000 5,000 4,000 1,000 1,000 1,000 400 320 Unspecified 00000 1,000 300 1,000 5,000 4,000 1,000 Unspecified 00000 300 1,000 1,000 5,000 4,000 1.000 Unspecified 00000 300 500 500 00000 300 500 500 Unspecified Unspecified 00000 200 500 500 1,000 800 200 Unspecified 00000 200 500 500 1,000 800 200 00000 100 500 500 Unspecified Unspecified 00000 100 500 500 00000 500 Unspecified 100 500 Total May 12,850 48,640 11,880 36,760 27,250 21,800 5,450 2,750 2,750 27,800 22,240 5,560 The Luau Volleyball 3,000 14,400 3,400 11,000 250 200 50 2,550 2,550 12,000 HPMG Professional Development Da 38094 3,000 2,000 10,000 Hawai'i Hotel & Restaurant Show 3,500 18.000 3,000 15,000 2,500 1,500 1,000 2,500 2,000 500 2,000 2,000 Unspecified 00000 300 1,000 1,000 5,000 4,000 1.000 1,000 1.000 00000 300 1,000 Unspecified 1,000 5,000 4,000 1,000 1,000 1.000 Unspecified 00000 300 1.000 1.000 5,000 4,000 1,000 00000 Unspecified 200 500 500 1,000 800 200 Unspecified 00000 200 500 500 1,000 800 200 00000 100 500 500 Unspecified 00000 500 Unspecified 100 500 Unspecified 00000 100 500 500 **Total June** 11,100 49,900 8,400 41,500 2,500 1,500 1,000 19,750 15,800 6,550 3,950 6,550 **Grand Total** 353,257 1,007,000 144,100 862,900 222,000 133,200 88,800 762,000 609,600 152,400 350,000 350,000 383,000 306,400 76,600

Acct#	Account Title					Budget
70005	Salaries-Exempt	See Facility Salary Detail	\$	372,200	\$	372,200
70006	Wages-Nonexempt	See Facility Salary Detail	\$	43,300	\$	43,300
70008	OT-Nonexempt	See Facility Salary Detail	\$	1,500	\$	1,500
70205	Bonus-Performance	See Facility Salary Detail	\$	24,800	\$	24,800
71005	Payroll Taxes	See Facility Salary Detail	\$	32,300	\$	32,300
71105	Benefits	See Facility Salary Detail	\$	41,600	\$	41,600
71205	401 (k)	See Facility Salary Detail	\$	12,500	\$	12,500
71505	Workers Compensation	See Facility Salary Detail	\$	10,200	\$	10,200
73060	Meetings & Conventions	IAVM (TO)	\$	-	\$	1,000
		Hawaii Tourism & Lodging Assn (TO)	\$	500		
		Miscellaneous	\$	500		
73065	Dues & Subscriptions	Waikiki Improvement Member	\$	1,300	\$	8,400
		HVCB Corporate Dues	\$	1,500		
		Chamber of Commerce	\$	1,000	16.27	
		PCMA	\$	500		
		ASAE	\$	500		
		Hawaii Lodging & Tourism Association	\$	500	100	
		Native Hawaiian Hospitality	\$	300		
		PBN	\$	300		
		IAAM	\$	500		
		IAVM	\$	500	W	
		MPI	\$	400		
		PATA	\$	300		
		SHRM Federal and State	\$	300		
		Venue Management	\$	200		
		AMEX (2)	\$	200		
		Other Trade Publications/Journals	\$	100	The same	
73295	Employee Training	Employee Training-Continuing Education, Speakers, Training	\$	5,000	\$	8,900
	·	Litmos On-line Training (ASM)	\$	3,900		
73905	Miscellaneous G & A	Other Miscellaneous Expense	\$	200	\$	200
90090	FF & E Expense		\$	400	\$	400
			V Edmin			
	500	JULY 1, 2022 TO JUNE 30, 2023			\$	557,300

	EXECUTIVE DEPARTMENT		Prior Year	Variance	Percentage
	500			Моге	Change
			FY 2022	/	Increase
Acct#	Account Title	Budget	Reforecast	(Less)	(Decrease)
70005	Salaries-Exempt	\$ 372,200	251,856	120,344	47.8%
70006	Wages-Nonexempt	\$ 43,300	41,570	1,730	4.2%
70008_	OT-Nonexempt	\$ 1,500	4,824	(3,324)	-68.9%
70205	Bonus-Performance_	\$ 24,800		24,800	
71005	Payroll Taxes	\$ 32,300	27,260	5,040	18.5%
71105	Benefits	\$ 41,600	20,554	21,046	102.4%
71205	401 (k)	\$ 12,500	11,356	1,144	10.1%
71505	Workers Compensation	\$ 10,200	4,610	5,590	121.3%
71705	Vacation Expense	\$ -	13,548	(13,548)	-100.0%
73055 _	Meals & Entertainment	\$ 	•	-	-
73060	Meetings & Conventions	\$ 1,000	1,000	-	<u>-</u>
73065	Dues & Subscriptions	\$ 8,400	8,400	-	-
73295	Employee Training	\$ 8,900	2,992	5,908	197.5%
73905	Miscellaneous G & A	\$ 200	100	100	100.0%
76145/6	COVID Expenses	\$ -	•	-	- ]
76140	Uniforms	\$ -		-	
90090	FF & E Expense	\$ 400	730	(330)	-45.2%
	Total	\$ 557,300	\$ 388,800	\$ 168,500	43.3%

			1 (			F
Prior Year	Variance	Percentage		Two Years	Variance	
	More	Change	1		More	
FY 2022	/	Increase		CY 2020	1	
Budget	(Less)	(Decrease)		Actual	(Less)	
323,300	48,900	15.1%		292,582	79,618	
42,900	400	0.9%		11,324	31,976	
-	1,500			6	1,494	Т
-	24,800			(2,647)	27,447	Ξ
29,600	2,700	9.1%		22,274	10,026	
42,100	(500)	-1.2%		29,061	12,539	Ξ
11,000	1,500	13.6%		14,044	(1,544)	
9,000	1,200	13.3%		4,805	5,395	Γ
-	-	•		22,096	(22,096)	
-	-			-	-	
2,000	(1,000)	-50.0%		1,356	(356)	
8,400				5,208	3,192_	
5,000	3,900	78.0%		177	8,723	
200	-			-	200	
	1			38	(38)	
-	,	-		-	-	
400	•	-		-	400	
\$ 473,900	\$ 83,400	17.6%		\$ 400,324	\$ 156,976	
		·				_

Percentage	Three Years	Variance	Percentage
Change	Prior	More	Change
Increase	CY 2019	/ /	Increase
(Decrease)	Actual	(Less)	(Decrease)
27.2%	180,864	191,336	105.8%
282.4%	39,458	3,842	9.7%
24900.0%	15_	1,485	9900.0%
-1036,9%	26,369	(1,569)	-6 <u>.0%</u>
45.0%	17,034	15,266	89.6%
43,1%	36,884	4,716	12.8%
-11.0%	12,216	284	2.3%
112.3%	1,664	8,536	513.0%
-100.0%	19,056	(19,056)	-10 <u>0.0%</u>
- ]	2,948	(2,948)	-100.0 <u>%</u>
-26.3%	15,377	(14,377)	-93.5%
61.3%	7,517	883_	11.7%
4928.2%	3,238	5,662	174.9%
-	-	200	-
-100.0%		-	-
	-	-	
-	-	400	-
39.2%	\$ 362,640	\$ 194,660	53.7%

Acct#	Account Title	Itemized Amounts / Descriptions		77.47	Budget
70005	Salaries-Exempt	See Facility Salary Detail	\$ 189,100	\$	189,100
70205	Bonus-Performance	See Facility Salary Detail	\$ 7,700	\$	7,700
71005	Payroll Taxes	See Facility Salary Detail	\$ 16,500	\$	16,500
71105	Benefits	See Facility Salary Detail	\$ 18,900	\$	18,900
71205	401 (k)	See Facility Salary Detail	\$ 5,700	\$	5,700
71505	Workers Compensation	See Facility Salary Detail	\$ 4,700	\$	4,700
73050	Payroll Fees	ADP Payroll @ \$800/mo	\$ 9,600	\$	45,600
		ADP Unemployment Cost Management \$1,000/yr	\$ 1,200		
		ABIMM Timeclocks @ \$375/mo	\$ 4,500		
		Affordable Care Act @ \$350/mo	\$ 4,500		
		Workday	\$ 25,800		
73065	Dues & Subscriptions	CPA (NL)	\$ 300	\$	400
		AMEX	\$ 100		
90090	FF & E Expense		\$ 400	\$	400
	505	JULY 1, 2022 TO JUNE 30, 2023		\$	289,000

HAWAII CONVENTION CENTER JULY 1, 2022 TO JUNE 30, 2023

	FINANCE DEPARTMENT		Prior Year	Variance	Percentage	Prior Year	Variance	Percentage	Two Years	Variance	Percentage	Three Years	Variance	Percentage
	505			More	Change		More	Change		More	Change	Prior	More	Change
			FY 2022	/	Increase	FY 2022	/	Increase	CY 2020	/	Increase	CY 2019	1	Increase
Acct#	Account Title	Budget	Reforecast	(Less)	(Decrease)	Budget	(Less)	(Decrease)	Actual	(Less)	(Decrease)	Actual	(Less)	(Decrease)
70005	Salaries-Exempt	\$ 189,100	192,277	(3,177)		181,800	7,300	4.0%	191,318	(2,218)		187,198	1,902	1.0%
70006	Wages-Nonexempt	\$ -	(2,390)	2,390	-100.0%			-	15,658	(15,658)		72,167	(72,167)	-100.0%
70008	OT-Nonexempt	\$ -	-		-	-	-	-	119	(119)	-100.0%	672	(672)	100.0%
70205	Bonus-Performance	\$ 7,700_	-	7,700	-	-	7,700_	-	-	7,700		18,559	(10,859)	-58.5%
71005	Payroll Taxes	\$ 16,500	15,421	1,079	7.0%	16,300	200	1.2%	13,557	2,943	21.7%	21,087	(4,587)	-21.8%
71105	Benefits	\$ 18,900	16,762	2,138	12.8%	30,900	(12,000)	-38.8%	26,759	(7,859)		42,523	(23,623)	
71205	401 (k)	\$ 5,700	5,613	87	1.5%	5,500	200_	3.6%	6,905	(1,205)		8,092	(2,392)	-29.6%
71505	Workers Compensation	\$ 4,700	3,502	1,198	34.2%	4,500	200	4.4%	4,419	281	6.4%	2,656	2,044	77.0%
71705	Vacation Expense	\$ -	13,797	(13,797)			-	-	22,050	(22,050)		20,417	(20,417)	-100.0%
72410	Armored Car Service	\$	308	(308)	-100.0%	-	-	-	84	(84)		813	(813)	
72905	Other Contracted Services	_ \$ -	-	-	-	-	-	-	1,362	(1,362)		6,197	(6,197)	-100.0%
73050	Payroll Fees	\$ 45,600	14,708	30,892	210.0%	19,300	26,300	136.3%	15,728	29,872	189.9%	14,221	31,379	220.7%
73060	Meetings & Conventions	\$ -	-	-		-	-	-	-			-	-	-
73065	Dues & Subscriptions	\$ 400	400_	-	-	400	-		-	400	-	206	194	94.2%
73295	Employee Training	<u>  \$ -</u>	-		-	-	-	-	-	-	-	23	(23)	-100.0%
73905	Miscellaneous G & A	\$ -	-	-	-		-	-	-	-		16	(16)	-100.0%
76140	Uniforms	\$ -	_	_	-	-			-	-	-	-	•	-
79020	Expenses Prior to AEG Contract	\$ -		-	-	-		-		-	-	-	-	-
90090	FF & E Expense	\$ 400	402	(2)	-0.5%	400	-	-	-	400	-	993	(593)	
	<u>Total</u>	\$ 289,000	\$ 260,800	\$ 28,200	10.8%	\$ 259,100	\$ 29,900	11.5%	\$ 297,959	\$ (8,959)	-3.0%	\$ 395,840	\$ (106,840)	-27.0%

Acct#	Account Title	Itemized Amounts / Descriptions		Budget
70005	Salaries-Exempt	See Facility Salary Detail	\$ 389,900	\$ 389,900
70025	Janitorial-Exempt	See Facility Salary Detail	\$ 108,400	\$ 108,400
70026	Janitorial-Nonexempt	See Facility Salary Detail	\$ 320,800	\$ 320,800
70027	Janitorial-Overtime	See Facility Salary Detail	\$ 5,200	\$ 5,200
70035	Maintenance-Exempt	See Facility Salary Detail	\$ 171,600	\$ 171,600
70036	Maintenance-Nonexempt	See Facility Salary Detail	\$ 400,900	\$ 400,900
70037	Maintenance-OT	See Facility Salary Detail	\$ 3,600	\$ 3,600
70050	Landscaping-Exempt	See Facility Salary Detail	\$ 58,000	\$ 58,000
70051	Landscaping-Nonexempt	See Facility Salary Detail	\$ 157,300	\$ 157,300
70080	Security-Exempt	See Facility Salary Detail	\$ 385,400	\$ 385,400
70081	Security-Nonexempt	See Facility Salary Detail	\$ 780,300	\$ 904,000
		See Facility Salary Detail - Event Security OC	\$ 123,700	
70091	IT/Telcom-Exempt	See Facility Salary Detail	\$ 194,500	\$ 194,500
70205	Bonus-Performance	See Facility Salary Detail	\$ 35,300	\$ 35,300
71005	Payroll Taxes	See Facility Salary Detail	\$ 278,900	\$ 278,900
71105	Benefits	See Facility Salary Detail	\$ 580,300	\$ 580,300
71205	401 (k)	See Facility Salary Detail	\$ 46,100	\$ 46,100
71505	Workers Compensation	See Facility Salary Detail	\$ 76,000	\$ 208,000
		Reserve for WC Claims (3) Prior to ASM, \$11k/month	\$ 132,000	
72005	Contracted Security	Contracted Security Labor for Events	\$ 169,300	\$ 169,300
72025	Contracted Cleaning Labor-Event	Contracted Cleaning Labor for Events	\$ 607,500	\$ 607,500
72026	Contracted Cleaning Labor-HCC	Contracted Labor Cleaning for Special Projects-Bldg	\$ 27,300	\$ 27,300
72027	Contracted Bldg Cleaning Svc	Glass Cleaning, HBM (3x yr)	\$ 17,000	\$ 40,000
		Lobby Steel Tree Cleaning & Interior Glass, HBM annually	\$ 17,000	
		Pressure Wash, HBM selective exterior areas	\$ 6,000	
72905	Other Contracted Services	Contracted Parking Labor for Events	\$ 144,100	\$ 299,100
		Pest Control Services (\$1,100/mo)	\$ 13,200	
		Other pest services (ferel animal trapping)	\$ 1,000	
		Envision Mitel Phone Switch (main phone system)	\$ 2,000	
		Utility Bill Management, Cass @ \$50/mo + \$4.50 processing	\$ 700	
		ASM Allocation for Services (IT, Payroll, Encore)	\$ 131,200	

Acct#	Account Title	Itemized Amounts / Descriptions				Budget
73060	Meetings & Conventions	IAVM (MT & MFK)	\$	4,000	\$	4,200
		Landscaping Industry Council of HI Conference (MI)	\$	200	l	
73065	Dues & Subscriptions	Intl Assn of Venue Mgrs-June (MT & MFK)	\$	1,000	\$	2,500
	·	HI Hotel Visitor Industry Security Assn-Dec (MF)	\$	150		
		Landscape Industry Council of HI - Jan (MI)	<b>\$</b> ·	50		
		Natl Assn Landscape Prof PLANET - Dec (MI), e/o yr	\$	200		
		HLTA - Housekeeping Council - (IV, CL)	\$	150		
		HLTA - Engineering Council (GC)	\$	150		
		Electrician's License, (MD, JB), e/3rd yr	\$	612		
		Miscellaneous	\$	188		
73275	Computer Expense	Network Cabling, Jacks, Switches	\$	1,000	\$	20,000
		Battery Back-ups	\$	2,000		:
		Network Switches	\$	2,000		
		New computers; end of life replacement	\$	10,000		
		Liftnet Upgrade - new server	\$	2,000		
		Reader Board Repairs	\$	1,000		
		Miscellaneous	\$	2,000		
73295	Employee Training	Forklift, Boomlift, Scissors Lift	\$	-	\$	22,000
		Fork lift, 10 pax @ \$157.50	\$	1,600		
		Scissors lift, 15 pax @ \$247.50	\$	3,720		
		Boom Lift, 15 pax @ \$247.50	\$	3,750		
		Reachmaster Lift FS121, \$1500/session, 7 pax	\$	1,500		
		Fall Protection - Competent User, 4 pax	\$	4,200		
•		Building Operator Certification, Engin 1 pax	\$	1,600		
		Refrigeration Training, Engin 1 pax	\$	1,500		
		Fall Protection - End User, 16 pax	\$	2,730		
		Respirator Fit Test/Medical - 1 pax	\$	200		
		CPR, First Aid, AED, \$35/pax, 5 pax	\$	200		
		Security - Active Shooter Training	\$	1,000		
73905	Miscellaneous G & A	Miscellaneous @ \$150 mthly	\$	1,200	\$	2,700
		Business Center - retail product inventory	\$	1,500		
74005	Trash Removal-Green Waste	Trash Removal-Green Waste@ \$333 mthly	\$	4,000	\$	4,000
74010	Trash Removal	Trash Removal @ \$5,000 mthly	\$	60,000	\$	60,000
74030	Water Feature	Water Feature Supplies @ \$250 mthly	\$	3,000	\$	3,000

Acct#	Account Title	Itemized Amounts / Descriptions			Budget
74035	Landscaping	Coconut Tree Trimming-3x/yr Mar, July, Oct	\$ 9,900	\$	41,900
	, -	Other Tree Trimming	\$ 16,000		
		Removal plumeria trees - I-level	\$ 10,000		
		Plant Rotation	\$ 3,000		
		Landscaping equipment repairs, \$250/mo	\$ 3,000		
74055	Equipment Rental	Parking Ticket Dispenser, \$550/mo	\$ 6,600	\$	7,600
		Miscellaenous	\$ 1,000		
74105	Vehicle Maintenance	Vehicle Maintenance	\$ 2,400	\$	2,400
75005	Gen Bldg Repairs & Maintenance	General Building Repairs @ \$8,000/mo	\$ 90,000	\$	213,900
		Fire Alarm Maintenance & Testing	\$ 72,000		
		Fire Alam System Repairs	\$ 25,000		
		Fire Extinguisher Testing, annually	\$ 4,500		
		Fire Sprinkler Pump Inspection, annually	\$ 2,000		
		Fire Sprinkler IT Server Room Halon, annually	\$ 600		
		Wet Sprinkler Testing, annual	\$ 1,600		
		LEED - Air Quality Test, annual	\$ 5,000		
		Generator maintanence; 2x year	\$ 8,500		
		Main Air Compressor maintenance, annual	\$ 3,000		
		Boiler maintenance, quarterly \$430/qtr	\$ 1,700		
75065	Telecom Equipment and Supplies	Equipment replacement	\$ 5,000	\$	7,000
		Telephone Repars and Supplies	\$ 2,000		
75070	Elevator Escalator	Elevator/Escalator Maintenance @ \$25,715/mo; \$26,744/mo	\$ 314,800	\$	453,200
		Repairs @ \$5,000/mo	\$ 60,000		
		Wheelchair lift, #320, PM and repairs, annual	\$ 1,000		
		Liftnet Upgrade - TKE labor, \$5500	\$ 5,500		
		TKE expense to assist with State Internal Audit	\$ 67,000		
		Inspection Fees - St of HI, annual	\$ 4,900		
75095	HVAC Systems	York International HVAC @ \$5,754/mo	\$ 70,800	\$	148,800
	·	Repairs @ \$4,000/mo	\$ 48,000		
		Replacement Parts @ \$2,500/mo	\$ 30,000		
75100	Machinery & Equipment	Machinery & Equipment Repair, \$2,000/mo	\$ 24,000	\$	44,500
	· · ·	Hskp Ride-on Machine maintenance, annual	\$ 500	'	•
		Reachmaster Inspection	\$ 5,000		
		Reachmaster Repair	\$ 15,000		

Acct#	Account Title	Itemized Amounts / Descriptions	Itemized Amounts / Descriptions							
75105	Maintenance Agreements	Question Pro, survey, annual	\$	12,000	\$	233,000				
		Postage	\$	700		•				
		Firewall-software/maintenance (PaloAlto)	\$	2,500						
		Abila Cloud License	\$	8,200						
		MIP Accounting License	\$	6,700						
		Microix Accounting License	\$	2,100						
		USI Software License (Ungerboeck) - License, Hosting, Maint	\$	32,000						
		Blade Server, Smart Array, Blade Server-MA, hardware support	\$	2,000						
		Reader Board License (4 Winds)	\$	11,000						
		Engineering Maint Tracking software (Altum)	\$	5,100						
		Microsoft License (ASM) @\$625/user	\$	43,800						
		Go To Meeting	\$	1,500						
		RFP Software	\$	5,000						
		AutoCAD	\$	500						
		Nitro PDF	\$	700						
		Floorplan Program License (Sketch-up)	\$	1,700	[					
		Security Camera/Access Control maintenance, \$5,000/mo	\$	60,000						
		Upgrade to Cloud: USI cost	\$	6,000						
		Upgrade to Cloud: 4 Winds cost	\$	30,000						
		House Sound (HI Sound System)	\$	1,500						
76005	General Building Supplies	General Building @ \$2,000 mthly	\$	24,000	\$	30,500				
		Trash Can Covers	\$	2,500						
		Restroom Caddies	\$	4,000						
76030	Bulbs & Lamps	Bulbs & Lamps @ \$2,400 mthly	\$	28,800	\$	28,800				
76040	Electrical	Electrical @ \$1,800 mthly	\$	21,600	\$	21,600				
76045	Fuel Propane	Fuel Propane @ \$400 mthly	\$	4,800	\$	4,800				
76065	Plumbing	Plumbing @ \$2,600 mthly	\$	31,200	\$	41,200				
		Large diameter pipe replacement @ \$333/mo	\$	4,000						
		Water valve replacement @ \$500/mo	\$	6,000						
76070	Building Chemicals	Chemicals @ \$1,500 mthly	\$	18,000	\$	18,000				
76075	Small Tools	Small Tools @ \$50 mthly	\$	600	\$	600				
76080	First Aid	First Aid @ \$50 mthly	\$	600	\$	900				
		AED replacements; pads, batteries	\$	300						
76090	HVAC Supplies	HVAC Filters @ \$200 mthly	\$	2,400	\$	109,800				
		MERV 13 filters	\$	27,800						
		MERV 15 bag	\$	36,100						
		TRISORB filters	\$	43,500						

Acct#	Account Title	Itemized Amounts / Descriptions		Budget
76110	Paint	Paint @ \$300 mthly	\$ 3,600	\$ 3,600
76115	Janitorial Supplies	Janitorial @ \$7,900 mthly	\$ 94,800	\$ 94,800
76140	Uniforms	Replacement @ \$450 mthly	\$ 5,400	\$ 5,400
76150	Security	Security @ \$400 mthly	\$ 4,800	\$ 4,800
76155	Signage	Signage @ \$750 mthly	\$ 9,000	\$ 9,000
76160	Landscaping Supplies	Landscaping Supplies, \$825 mthly	\$ 9,900	\$ 9,900
76165	Parking Supplies	Parking Supplies @ \$200 mthly	\$ 2,400	\$ 5,000
		Parking Tickets	\$ 2,600	
81025	Allocated Janitorial-Event		\$ (130,400)	\$ (130,400)
81035	Allocated Maintenance-Event		\$ (74,900)	\$ (74,900)
81080	Allocated Security-Event		\$ (233,100)	\$ (233,100)
81082	Allocated Security-Event OC		\$ (123,700)	\$ (123,700)
81090	Allocated IT/Telcom-Event		\$ (9,700)	\$ (9,700)
81405	Allocated Contract Svc Janitorial		\$ (607,500)	\$ (607,500)
81605	Allocated Contract Security		\$ (169,300)	\$ (169,300)
90090	FF & E Expense		\$ 8,000	\$ 8,000
	510	JULY 1, 2022 TO JUNE 30, 2023		\$ 5,703,300

	OPERATIONS DEPARTMENT		Prior Year	Variance	Percentage	Prior Year	Variance	Percentage	Two Years	Variance	Percentage	Three Years	Variance	Percentage
	510		FY 2022	More ,	Change Increase	FY 2022	More /	Change Increase	CY 2020	More /	Change Increase	Prior CY 2019	More /	Change Increase
Acct#	Account Title	Budget	Reforecast	(Less)	(Decrease)	Budget	(Less)	(Decrease)	Actual	(Less)	(Decrease)	Actual	(Less)	(Decrease)
70005	Salaries-Exempt	\$ 389,900	182,251	207,649	113.9%	272,000	117,900	43.3%	186,667	203,233	108.9%	180,104	209,796	116.5%
70005	Wages-Nonexempt	\$ -	-	-	-	-			-	-	-	31,970	(31,970)	-100.0%
70008	OT-Nonexempt	\$ -	-	-				-	-	-		-	-	
70025	Janitorial-Exempt	\$ 108,400	97,523	10,877	11.2%	100,200	8,200	8.2%	50,912	57,488	112.9%	45,848	62,552	136.4%
70026	Janitorial-Nonexempt	\$ 320,800	193,966	126,834	65.4%	228,000	92,800	40.7%	208,440	112,360	53.9% 89.7%	193,374 3,522	127,426 1,678	65.9% 47.6%
70027	Janitorial-Overtime	\$ 5,200 \$ 171,600	2,332 162,135	2,868 9,465	123.0% 5.8%	3,700 165,000	1,500 6,600	40.5% 4.0%	2,741 147,157	2,459 24,443	16.6%	147,797	23,803	16.1%
70035 70036	Maintenance-Exempt Maintenance-Nonexempt	\$ 171,600 \$ 400,900	295,118	105,782	35.8%	394,800	6,100	1.5%	283,519	117,381	41,4%	545,274	(144,374)	-26.5%
70037	Maintenance-OT	\$ 3,600	1,460	2,140	146.6%	3,600	0,200	-	760	2,840	373.7%	9,715	(6,115)	-62.9%
70050	Landscaping-Exempt	\$ 58,000	50,668	7,332	14.5%	51,700	6,300	12.2%	49,627	8,373	16.9%	49,923	8,077	16.2%
70051	Landscaping-Nonexempt	\$ 157,300	59,336	97,964	165.1%	102,800	54,500	53.0%	45,882	111,418	242.8%	91,322	65,978	72.2%
70052	Landscaping-OT	\$ -	250 454	25.246	- 10.10/		14.000	4.00	350,030	25 261	10.1%	331,850	53,550	16.1%
70080	Security-Exempt	\$ 385,400	350,154 551,784	35,246 352,216	10.1% 63.8%	370,600 795,010	14,800 108,990	4.0% 13.7%	350,039 625,541	35,361 278,459	44.5%	606,661	297,339	49.0%
70081 70082	Security-Nonexempt Security-OT	\$ 904,000	47,332	(47,332)	-100.0%	793,010	100,990	13.770	9,126	(9,126)	-100.0%	16,106	(16,106)	-100.0%
70091	IT/Telcom-Exempt	\$ 194,500	185,805	8,695	4.7%	187,000	7,500	4.0%	183,852	10,648	5.8%	181,512	12,988	7.2%
70092	IT/Telcom-Nonexempt	\$ -	-		-	-	-	-	-	-	-	3,686	(3,686)	-100.0%
70093	IT/Telcom-OT	\$ -	-		-	-	-	-	-		-		-	
70205	Bonus-Performance	\$ 35,300	-	35,300		-	35,300		(1)		-3530100.0%	58,769	(23,469)	-39.9%
71005	Payroll Taxes	\$ 278,900	207,231	71,669	34.6%	262,000	16,900 16,600	6.5% 2.9%	178,188 413,921	100,712	56.5% 40.2%	213,517 465,791	65,383 114,509	30.6% 24.6%
71105 71205	Benefits 401 (k)	\$ 580,300 \$ 46,100	415,555 41,824	164,745 4,276	39.6% 10.2%	563,700 39,800	6,300	15.8%	40,638	166,379 5,462	13.4%	36,200	9,900	27.3%
71505	Workers Compensation	\$ 208,000	187,934	20,066	10.7%	140,600	67,400	47.9%	179,418	28,582	15.9%	88,540	119,460	134.9%
71705	Vacation Expense	\$ -	93,104	(93,104)	-100.0%	-	-	-	140,913	(140,913)	-100.0%	143,019	(143,019)	
72005	Contracted Security	\$ 169,300	374,632	(205,332)	-54.8%	59,600	109,700_	184.1%	33,268	136,032	408.9%	142,941	26,359	18.4%
72025	Contracted Cleaning Labor-Event	\$ 607,500	376,851	230,649	61.2%	194,000	413,500	213.1%	110,631	496,869	449.1%	542,791	64,709	11.9%
72026	Contracted Cleaning Labor-HCC	\$ 27,300	7,894	19,406	245.8%	33,000	(5,700)	-17.3%	10,794	16,506	152,9%	37,210	(9,910)	-26.6%
72027	Contracted Bldg Cleaning Svc	\$ 40,000	22,100	17,900	81.0%	34,700	5,300	15.3%	8,280	31,720	383.1%	16,024	23,976	149.6%
72205 72905	Contracted Landscaping Other Contracted Services	\$ 299,100	9,257 213,589	(9,257) 85,511	-100.0% 40.0%	826,700	(527,600)	-63.8%	233,844	65,256	27.9%	288,948	10,152	3.5%
73045	Mileage	\$ 299,100	213,309	65,511	70.070	- 020,700	(327,000)	- 05.670	233,047	- 03,230	-	67	(67)	
73055	Meals & Entertainment	\$ -	-		-	-	-	- 1	-	-	-	-	· · ·	-
73060	Meetings & Conventions	\$ 4,200	_ :	4,200	-	300	3,900	1300.0%	223	3,977	1783.4%	5,001_	(801)	
73065	Dues & Subscriptions	\$ 2,500	1,476	1,024	69.4%	1,800	700	38.9%	1,523	977	64.1%	864	1,636	189.4%
73230	Licenses & Fees	\$ -				10.000	-	-		40.025		c 700	- 44 201	- 250 204
73275	Computer Expense	\$ 20,000	1,993 2,707	18,007	903.5%	12,000	8,000 16,000	66.7% 266.7%	6,075 10,987	13,925 11,013	229.2% 100.2%	5,709 5,962	14,291 16,038	250.3% 269.0%
73295 73905	Employee Training Miscellaneous G & A	\$ 22,000 \$ 2,700	500	19,293 2,200	712.7% 440.0%	6,000 1,700	1,000	58.8%	10,967	2,660	6650.0%	305	2,395	785.2%
74005	Trash Removal-Green Waste	\$ 4,000	4,130	(130)	-3.1%	3,600	400	11.1%	3,298	702	21.3%	8,210	(4,210)	
74010	Trash Removal	\$ 60,000	54,412	5,588	10.3%	60,000	-	-	64,954	(4,954)	-7.6%	67,849	(7,849)	-11.6%
74030	Water Feature	\$ 3,000	1,977	1,023	51.7%	3,000		-	3,730	(730)	-19.6%	2,627	373	14.2%
74035_	Landscaping	\$ 41,900	30,880	11,020	35.7%	32,900	9,000	27.4%	27,745	14,155	51.0%	4,729	37,171	786.0%
74055	Equipment Rental	\$ 7,600	500	7,100	1420.0%	6,000	1,600	26.7%		7,600	-	524	7,076	1350.4%
74060	Small Equipment	\$ 2,400	4,166	(1,766)	-42.4%	2,400	-	-	452	1,948	431.0%	186	2,214	1190.3%
74105 74905	Vehicle Maintenance Miscellaneous Operating Exp	\$ 2,400 \$ -	4,100	(1,700)	-42,476	2,400		<del>-</del>	- 732	1,970	- 431.070	- 100	- 2,217	- 1150.576
75005	Gen Bldg Repairs & Maintenance	\$ 213,900	185,862	28,038	15.1%	185,900	28,000	15.1%	149,291	64,609	43.3%	115,412	98,488	85.3%
75065	Telecom Equipment and Supplies	\$ 7,000	3,415	3,585	105.0%	5,500	1,500	27.3%	1,998	5,002	250.4%	3,225	3,775	117.1%
75070	Elevator Escalator	\$ 453,200	377,527	75,673	20.0%	378,100_	75,100	19.9%	226,001	227,199	100.5%	320,087	133,113	41.6%
75095	HVAC Systems	\$ 148,800	170,045	(21,245)	-12.5%	127,800	21,000	16.4%	75,674	73,126	96.6%	87,612	61,188	69.8%
75100	Machinery & Equipment	\$ 44,500	6,936	37,564	541.6%	32,000	12,500	39.1%	27,652	16,848	60.9%	25,962	18,538	71.4% 170.9%
75105	Maintenance Agreements	\$ 233,000	123,611	109,389	88.5%	119,100_	113,900	95.6% 27.1%	96,213 7,927	136,787 22,573	142.2% 284.8%	86,018 41,789	146,982 (11,289)	-27.0%
76005 76030	General Building Supplies Bulbs & Lamps	\$ 30,500 \$ 28,800	23,212 20,336	7,288 8,464	31.4% 41.6%	24,000 28,800	6,500	2/.1%	8,703	20,097	230.9%	12,987	15,813	121.8%
76040	Electrical	\$ 20,600	13,426	8,174	60.9%	14,400	7,200	50.0%	1,978	19,622	992.0%	5,427	16,173	298.0%
76045	Fuel Propane	\$ 4,800	4,210	590	14.0%	4,800	,,-39	-	6,762	(1,962)	-29.0%	10,425	(5,625)	-54.0%
76145/6		\$ -	11,873	(11,873)	-100.0%	10,000	(10,000)		41,003	(41,003)	-100.0%	-		
76065	Plumbing	\$ 41,200	33,536	7,664	22.9%	31,200	10,000	32.1%	13,306	27,894	209.6%	16,111	25,089	155.7%
76070_	Building Chemicals	\$ 18,000	12,072	5,928	49.1%	13,200	4,800	36.4%	14,055	3,945	28.1%	11,984	6,016 481	50.2% 404.2%
76075	Small Tools	\$ 600	506	94	18.6%	900			745 369	(145) 531	-19.5% 143.9%	1,493	(593)	-39.7%
76080 76090	First Aid HVAC Supplies	\$ 900 \$ 109,800	614 18,000	286 91,800	46.6% 510.0%	39,000	70,800		45,600	64,200	140.8%	19,612	90,188	459.9%
76110	Paint Paint	\$ 3,600			160.9%	3,600		- 101.070	(172)	3,772	-2193.0%	2,815	785	
. , 5115	1	, , 2,550	, -,,,,,	, -,		,			. , =/1					

	OPERATIONS DEPARTMENT		Prior Year	Variance	Percentage	Prior Year	Variance	Percentage	Two Years	Variance	Percentage	Three Years	Variance	Percentage
	510			More	Change		More	Change		More	Change	Prior	More	Change
			FY 2022	1	Increase	FY 2022	/	Increase	CY 2020	/	Increase	CY 2019	/	Increase
Acct#	Account Title	Budget	Reforecast	(l.ess)	(Decrease)	Budget	(Less)	(Decrease)	Actual	(Less)	(Decrease)	Actual	(Less)	(Decrease)
76115	Janitorial Supplies	\$ 94,800	48,875	45,925	94.0%	84,000	10,800	12.9%	52,985	41,815	78.9%	66,367	28,433	42.8%
76120	Janitorial Chemicals	\$ -		_	-	-	-	-	-	-	-	-		-
76135	Laundry	\$ -	-	-	-	-	-	-		-	-	-	-	-
76140	Uniforms	\$ 5,400	2,576	2,824	109.6%	9,800	(4,400)	-44.9%	1,808	3,592	198.7%	11,637	(6,237)	-53.6%
76150	Security	\$ 4,800	4,815	(15)	-0.3%	4,800	-		2,500	2,300	92.0%	3,702	1,098	29.7%
76155	Signage	\$ 9,000	3,000	6,000	200.0%	9,000	-	-	-	9,000	-	9,349	(349)	-3.7%
76160	Landscaping Supplies	\$ 9,900	7,197	2,703	37.6%	8,400	1,500	17.9%	1,968	7,932	403.0%	11,207	(1,307)	-11.7%
76165	Parking Supplies	\$ 5,000	3,031	1,969	65.0%	5,000	•	-	2,856	2,144	75.1%	3,254	1,746	53.7%
79020	Expenses Prior to AEG Contract	\$ -	-	-		-		-	-	-	-	-	-	
79905	Miscellaneous Expenses	\$ -		-	-	-	-		-	-		-	-	
81025	Allocated Janitorial-Event	\$ (130,400)	(120,928)	(9,472)	7.8%	(232,000)	101,600	-43.8%	(180,391)	49,991	-27.7%	(80,020)	(50,380)	63.0%
81030	Allocated Electricians-Event	\$ -	-	•	-	-	-	-	(25,256)	25,256	-100.0%	(23,347)	23,347	-100.0%
81035	Allocated Maintenance-Event	\$ (74,900)	(83,219)	8,319	-10.0%	(171,300)	96,400	-56.3%	(42,948)	(31,952)	74.4%	(33,206)	(41,694)	125.6%
81040	Allocated Trash Removal	\$ -	(12,825)	12,825	-100.0%	-	-	- 1	(3,150)	3,150	-100.0%	(12,150)	12,150	-100.0%
81080	Allocated Security-Event	\$ (233,100)	(378,885)	145,785	-38.5%	(942,100)	709,000	-75.3%	(1,039,358)	806,258	-77.6%	(327,187)	94,087	-28.8%
81082	Allocated Security-Event OC	\$ (123,700)	(65,869)	(57,831)	87.8%	(112,310)	(11,390)	10.1%	(76,195)	(47,505)	62.3%	(102,052)	(21,648)	21.2%
81090	Allocated IT/Telcom-Event	\$ (9,700)	(19,608)	9,908	-50.5%	(59,800)	50,100	-83.8%	(169,700)	160,000	-94.3%	(461)	(9,239)	2004.1%
81190	Allocated Contract Police/Fire/First Aid	\$ (6,900)	(6,734)	(166)	2.5%	-	(6,900)	-	(2,732)	(4,168)	152.6%	(23,403)	16,503	-70.5%
81195	Allocated Contracted Parking	\$ -	-	•	-		-	-	(24,144)	24,144	-100.0%	(119,533)	119,533	-100.0%
81405	Allocated Contract Svc Janitorial	\$ (607,500)	(379,939)	(227,561)	59.9%	(194,000)	(413,500)	213.1%	(109,420)	(498,080)	455.2%	(524,078)	(83,422)	15.9%
81505	Allocated Insurance	\$ -	-			-	-	-	-	-	-	-	-	- 1
81605	Allocated Contract Security	\$ (169,300)	(178,485)	9,185	-5.1%	(59,600)	(109,700)	184.1%	(25,073)	(144,227)	575.2%	(134,629)	(34,671)	25.8%
81905	Allocated Other Expenses	\$ -	(176,325)	176,325	-100.0%	(626,400)	626,400	-100.0%	(66,486)	66,486	-100.0%	-	-	- 1
90090	FF & E Expense	\$ 8,000	6,986	1,014	14.5%	8,000	-	-	1,174	6,826	581.4%	17,127	(9,127)	-53.3%
										·				
ſ	Total	\$ 5,703,300	\$ 3,892,800	\$ 1,810,500	46.5%	\$ 3,708,600	\$ 1,994,700	53.8%	\$ 2,628,727	\$ 3,074,573	117.0%	\$ 4,078,102	\$ 1,625,198	39.9%
- t	<del></del>													

HAWAII CONVENTION CENTER
JULY 1, 2022 TO JUNE 30, 2023
EVENT MANAGEMENT DEPARTMENT
520

Acct#	Account Title	Itemized Amounts / Descriptions		Budget
70005	Salaries-Exempt	See Facility Salary Detail	\$ 399,000	\$ 399,000
70006	Wages-Nonexempt	See Facility Salary Detail	\$ 51,900	\$ 51,900
70008	OT-Nonexempt	See Facility Salary Detail	\$ 1,800	\$ 1,800
70085	Facility-Exempt	See Facility Salary Detail	\$ 62,400	\$ 62,400
70086	Facility-Nonexempt	See Facility Salary Detail	\$ 172,000	\$ 172,000
70087	Facility-OT	See Facility Salary Detail	\$ 3,000	\$ 3,000
70205	Bonus-Performance	See Facility Salary Detail	\$ 14,600	\$ 14,600
71005	Payroll Taxes	See Facility Salary Detail	\$ 61,900	\$ 61,900
71105	Benefits	See Facility Salary Detail	\$ 130,200	\$ 130,200
71205	401 (k)	See Facility Salary Detail	\$ 16,400	\$ 16,400
71505	Workers Compensation	See Facility Salary Detail	\$ 16,900	\$ 16,900
72405	Contracted Facility Set-Up	Contracted Set-Up Labor for Events	\$ 577,400	\$ 577,400
72905	Other Contracted Services	Contracted Event First Aid for Events	\$ 58,100	\$ 60,100
		Contracted Labor - Projects	\$ 2,000	
73060	Meetings & Conventions	IAVM (SP)	\$ 2,000	\$ 2,000
73065	Dues & Subscriptions	PCMA (SP)	\$ 500	\$ 1,000
		IAVM (SP)	\$ 500	
73105	Printing & Stationary	Miscellaneous Event Related	\$ 200	\$ 200
73905	Miscellaneous G & A	Client Mahalo (Leis, Flowers, Cookies, etc.) @ \$350/mo	\$ 4,200	\$ 4,200
74055	Equipment Rental	Event Related Equipment Rental	\$ 500	\$ 5,500
		Linen Rental	\$ 5,000	
76015	Gen Building Supplies Facility	Water Bottles, 40 bottles/wk	\$ 12,200	\$ 21,200
		Boothline Tape	\$ 1,000	
		Cone Cups	\$ 1,000	
		Misc Event Related	\$ 7,000	
76135	Laundry	Laundry Cleaning: Table Skirts/Linen	\$ 50,000	\$ 50,000
76140	Uniforms	HCC Uniforms	\$ 500	\$ 500
81085	Allocated Facility-Event		\$ (172,500)	\$ (172,500)
81190	Allocated Contract Police/Fire/First Aid		\$ (58,100)	(58,100)
81305	Allocated Contract Svc Facilities		\$ (577,400)	(577,400)
90090	FF & E Expense		\$ 1,000	\$ 1,000
	520	JULY 1, 2022 TO JUNE 30, 2023		\$ 845,200

HAWAII CONVENTION CENTER JULY 1, 2022 TO JUNE 30, 2023

	EVENT MANAGEMENT DEPARTMENT			Prior Year	Variance	Percentage	Prior Year	Variance	Percentage	Two Years	Variance	Percentage	Three Years	Variance	Percentage
	520				More	Change		More	Change		More	Change	Prior	More	Change
				FY 2022	/	Increase	FY 2022	/	Increase	CY 2020	/	Increase	CY 2019	1	Increase
Acct#	Account Title		Budget	Reforecast	(Less)	(Decrease)	Budget	(Less)	(Decrease)	Actual	(Less)	(Decrease)	Actual	(Less)	(Decrease)
70005	Salaries-Exempt	\$	399,000	257,411	141,589	55.0%	269,700	129,300	47.9%	181,787	217,213	119.5%	433,218	(34,218)	-7.9%
70006	Wages-Nonexempt	\$	51,900	27,132	24,768	91.3%	-	51,900	-	14,482	37,418	258.4%	28,815	23,085	80.1%
70008	OT-Nonexempt	\$	1,800	396	1,404	354.5%	-	1,800	-	1,764	36	2.0%	973	827	85.0%
70085	Facility-Exempt	\$	62,400	58,272	4,128	7.1%	60,000	2,400	4.0%	51,673	10,727	20.8%	31,115	31,285	100.5%
70086	Facility-Nonexempt	\$	172,000	43,456	128,544	295.8%	116,100	55,900	48.1%	65,002	106,998	164.6%	137,568	34,432	25.0%
70087	Facility-OT	\$	3,000	4,064	(1,064)	-26,2%	i	3,000	-	1,867	1,133	60.7%	19,298	(16,298)	-84.5%
70205	Bonus-Performance	\$	14,600	*	14,600			14,600	-	(3,382)	17,982	-531.7%	24,067	(9,467)	-39.3%
71005	Payroll Taxes	\$	61,900	33,749	28,151	83.4%	41,900	20,000	47.7%	25,566	36,334	142.1%	54,763	7,137	13.0%
71105	Benefits	\$	130,200	88,174	42,026	47.7%	112,800	17,400	15.4%	78,327	_51,873	66.2%	96,459	33,741	35.0%
71205	401 (k)	\$	16,400	10,904	5,496	50.4%	12,400	4,000	32.3%	8,846	7,554	85.4%	14,810	1,590	10.7%
71505	Workers Compensation	\$	16,900	10,236	6,664	65.1%	11,000	5,900	53.6%	11,437	5,463	47.8%	7,593	9,307	122.6%
71705	Vacation Expense	\$		15,775	(15,775)	-100.0%	-	-	-	22,029	(22,029)	-100.0%	34,166	(34,166)	-100.0%
72405	Contracted Facility Set-Up	\$	577,400	201,349	376,051	186.8%	426,691	150,709	35.3%	128,880	448,520	348.0%	562,344	15,056	2.7%
72905	Other Contracted Services	\$	60,100	33,103	26,997	81.6%	20,000	40,100	200.5%	25,824	34,276	132.7%	89,638	(29,538)	-33.0%
73055	Meals & Entertainment	\$	-			-	•	-	-	-			64	(64)	-100.0%
73060	Meetings & Conventions	\$	2,000	500	1,500	300.0%	500	1,500	300.0%	-	2,000	-	-	2,000	
73065	Dues & Subscriptions	\$	1,000	1,000		-	1,000	-	-	495	505	102.0%	553	447	80.8%
73105	Printing & Stationary	\$	200	200	-	-	200	-	-	- ,	200	-	-	200	
73295	Employee Training	\$	-	-	-	-	1	-	-	-	-	-	4,108	(4,108)	-100.0%
73905	Miscellaneous G & A	\$	4,200	1,000	3,200	320.0%	1,000	3,200	320.0%	330	3,870	1172.7%	2,069	2,131	103.0%
74055	Equipment Rental	\$	5,500	5,500	-	-	5,500	-	-	4,303	1,197	27.8%	11,351	(5,851)	-51.5%
76015	Gen Building Supplies Facility	\$	21,200	14,674	6,526	44.5%	10,200	11,000	107.8%	16,573	4,627	27.9%	46,283	(25,083)	-54.2%
76145/6	COVID Expenses	\$	-	5,000	(5,000)	-100.0%	5,000	(5,000)	-100.0%	993	(993)	-100.0%	-	-	-
76135_	Laundry	\$	50,000	16,666	33,334	200.0%	50,000	-	-	6,156	43,844	712.2%	19,100	30,900	161.8%
76140	Uniforms	_\$_	500	500 (		-	500	-	-	296	204	68.9%	268	232	86.6%
79020	Expenses Prior to AEG Contract	\$		-	-	-	-		- ]				-	-	-
81085	Allocated Facility-Event	\$	(172,500)	(135,695)	(36,805)	27.1%	(228,600)	56,100	-24.5%	(123,073)	(49,427)	40.2%	(111,636)	(60,864)	54.5%
81190	Allocated Contract Police/Fire/First Aid	\$	(58,100)	(29,496)	(28,604)	97.0%	(18,000)	(40,100)	222.8%	(18,573)	(39,527)	212.8%	(79,425)	21,325	-26.8%
81305	Allocated Contract Svc Facilities	\$	(577,400)	(200,595)	(376,805)	187.8%	(426,691)	(150,709)	35.3%	(117,964)	(459,436)		(545,073)	(32,327)	5.9%
81905	Allocated Other Expenses	\$	-	-	-	-	-	-		(135)	135	-100.0%	(3,583)	3,583	-100.0%
90090	FF & E Expense	\$	1,000	4,225	(3,225)	-76.3%	1,000	-	-	-	1,000	-	- [	1,000	-
															<del></del>
	Total	\$	845,200	\$ 467,500	\$ 377,700	80.8%	\$ 472,200	\$ 373,000	79.0%	\$ 383,503	\$ 461,697	120.4%	\$ 878,906	\$ (33,706)	-3.8%

Acct#	Account Title	Itemized Amounts / Descriptions	Itemized Amounts / Descriptions							
73010	Professional Fees-Legal	Employee Related	\$	2,500	\$	5,000				
		Contract Related	\$	2,500		-				
73015	Professional Fees-Other	Help Wanted Ads	\$	1,000	\$	3,200				
		Pre-employment Testing	\$	1,000						
		Contract Legal Advertisement @ \$300 qtrly	\$	1,200						
73035	Bank Service Charges	Bank Service Charges less Earnings Credit	\$	12,000	\$	12,000				
73065	Dues & Subscriptions	Star Advertiser	\$	400	\$	400				
73070	Postage	Postage Meter Refill	\$	1,500	\$	1,500				
73095	Rental Office Equipment	Postage Meter Rental @ \$500/qtr	\$	2,000	\$	7,000				
ll		Toshiba Copier Usage contract @ \$5,000 annual	\$	5,000						
73100	Office Supplies	Office Supplies @ \$350/mo	\$	4,200	\$	4,200				
73105	Printing & Stationary	Business Cards	\$	1,000	\$	2,500				
		HCC letterhead/envelopes/labels	\$	1,000						
[		Miscellaneous Printing @ Kinko's	\$	500						
73190	Coporate Travel	Corporate Visit	\$	2,000	<b>\$</b>	2,000				
73215	Promotional	Pre and Post Cons, Citywides	\$	2,200	\$	5,200				
		Tastings \$3,000 (1)	\$	3,000						
73230	Licenses & Fees	HCC Filing Fees	\$	400	\$	6,900				
		Business Registration	\$	400						
		Assembly Permit, HFD - Nov	\$	400						
		HEER Tier II Report, annual	\$	200						
		Auto Registration	\$	1,000						
		GBAC Re-certification, annual	\$	2,000						
		SESAC	\$	2,500						
73255	Sales & Use Tax	Use Tax @ \$650 mthly	\$	7,800	\$	7,800				
73265	Credit Card Discounts	Credit Card Service Charges @ \$1,200/mo	\$	14,400	\$	14,400				
73290	Employee Relations	Miscellaneous Employee	\$	5,000	\$	5,000				
73905	Miscellaneous G & A	Floral Arrangement for Boardroom/Reception	\$	200	\$	400				
]		Miscellaneous	\$	200						

Acct#	Account Title	Itemized Amounts / Descriptions		Budget
77040	Insurance	General Liability	\$ 154,000	\$ 171,000
		Employer Practice Liability	\$ 9,100	
		Auto-ASM	\$ 3,100	
		Auto-St of HI	\$ 300	
		Event Insurance	\$ 4,500	
78005	Electricity	Electricity	\$ 2,216,900	\$ 2,216,900
78012	Cable TV Services	Cable, Spectrum	\$ 2,600	\$ 2,600
78105	Gas & Fuel	Gas Company @ \$3,500 mthly	\$ 42,000	\$ 42,000
78205	Telephone	Cell/iPad Service, AT&T @ \$1700/mo	\$ 20,400	\$ 50,400
		Cell, Verizon @ \$100/mo	\$ 1,200	
		Wavecomm Svc, Hawn Telcom @ \$1,000/mo	\$ 12,000	
		LD Charges, Hawn Telcom @ \$1,000/mo	\$ 12,000	
		Centrex/HATS, Hawn Telcom @ \$400/mo	\$ 4,800	
78305	Water & Sewage	Water @ \$9,000 mthly	\$ 108,000	\$ 300,000
		Sewer @ \$16,000 mthly	\$ 192,000	
79005	Community Relations		\$ 5,000	\$ 110,000
		Museum Cases, 3 exhibits @ \$35,000/each	\$ 105,000	
79020	Expenses Prior to AEG Contract	Collection Agency	\$ 2,400	\$ 2,400
79905	Miscellaneous Expenses		\$ 10,000	\$ 10,000
80010	Incentive Fee	Performance Incentives	\$ 228,400	\$ 228,400
80205	Management Fee Client	Base Fee	\$ 228,400	\$ 228,400
81090	Allocated IT/Telcom-Event	Telephone Allocated	\$ (1,125)	\$ (1,125)
81205	Allocated Utilities	Utilities Allocated	\$ (49,475)	(49,475)
81505	Allocated Insurance	Event Related Insurance Allocations	\$ (4,500)	\$ (4,500)
	555	JULY 1, 2022 TO JUNE 30, 2023		\$ 3,384,500

HAWAII CONVENTION CENTER
ULY 1, 2022 TO JUNE 30, 2023
OVERHEAD DEPARTMENT

55 55	OVERHEAD DEPARTMENT		Prior Year	Variance I	Percentage	Prior Year	Variance	Percentage	Two Years	Variance	Percentage	Three Years	Variance	Percentage
51			l li			17707 7007		9	Two rears				More	Change
	23			More	Change	E . 2022	More	Change	04.2020	More	Change	Prior CY 2019	More ,	Increase
			FY 2022	/ .	Increase	FY 2022	,/ ,	Increase	CY 2020	_ ,/ 、	Increase		/ /	iii
Acct#	Account Title	Budget	Reforecast	(Less)	(Decrease)	Budget	(Less)	(Decrease)	Actual	(Less)	(Decrease)	Actual	(Less)	(Decrease)
73010	Professional Fees-Legal	\$ 5,000	5,009	(9)	-0.2%	5,000	-		6,540	(1,540)	-23.5%	4,197	803	19.1%
73015	Professional Fees-Other	\$ 3,200	13,199	(9,999)	-75.8%	13,200	(10,000)	-75.8%	2,645	555	21.0%	44,808	(41,608)	-92.9%
73035	Bank Service Charges	\$ 12,000	10,256	1,744	17.0%	10,800	1,200	11.1%	10,170	1,830	18.0%	4,722	7,278	154.1%
	Dues & Subscriptions	\$ 400	400		-	400	-	-	89	311	349.4%	_735_	(335)	-45,6%
	Postage	\$ 1,500	1,555	(55)	-3.5%	1,000	500	50.0%	122	1,378	1129.5%	1,888	(388)	-20.6%
73095	Rental Office Equipment	\$ 7,000	6,457	543	8.4%	6,500	500	7.7%	13,489	(6,489)	-48.1%	24,536	(17,536)	-71.5 <u>%</u>
73100	Office Supplies	\$ 4,200	2,992	1,208	40.4%	6,000	(1,800)	-30.0%	3,232	968	30.0%	9,298	(5,098)	-54.8%
73105	Printing & Stationary	\$ 2,500	2,500	-	-	2,500	•	-	179	2,321	1296.6%	1,334	1,166	87.4%
73190	Coporate Travel	\$ 2,000	1,000	1,000	100.0%	1,000	1,000	100.0%	1,542	458	29.7%	2,879	(879)	-30.5%
73215	Promotional	\$ 5,200	5,200		-	5,200	-	-	-	5,200	-	-	5,200	-
73230	Licenses & Fees	\$ 6,900	4,700	2,200	46.8%	4,700	2,200	46.8%	3,710	3,190	86.0%	3,724	3,176	85.3%
73255	Sales & Use Tax	\$ 7,800	7,800	-	-	7,800		-	4,363	3,437	78.8%	14,522	(6,722)	-46.3 <u>%</u>
73265	Credit Card Discounts	\$ 14,400	14,645	(245)	-1.7%	10,800	3,600	33.3%	9,982	4,418	44.3%	24,522	(10,122)	-41.3%
73290	Employee Relations	\$ 5,000	5,819	(819)	-14.1%	5,000	-	-	8,452	(3,452)	-40.8%	23,370	(18,370)	-78.6%
	Employee Training	\$ -	-	-	-	-	-	-	-	-		-	-	-
	Miscellaneous G & A	\$ 400	4,653	(4,253)	-91.4%	400	-	-)	14,294	(13,894)	-97.2%	(11,737)	12,137	-103.4%
77040	Insurance	\$ 171,000	142,190	28,810	20.3%	112,000	59,000	52.7%	52,001	118,999	228.8%	(635)	171,635	-27029.1%
78005	Electricity	\$ 2,216,900	1,880,738	336,162	17.9%	1,556,100	660,800	42.5%	1,488,952	727,948	48.9%	2,180,361	36,539	1.7%
	Cable TV Services	\$ 2,600	2,640	(40)	-1.5%	2,600	-		2,610	(10)	-0.4%	2,485	115	4.6%
78105	Gas & Fuel	\$ 42,000	25,726	16,274	63.3%	30,000	12,000	40.0%	19,830	22,170	111.8%	59,360	(17,360)	-29.2%
78205	Telephone	\$ 50,400	39,743	10,657	26.8%	40,800	9,600	23.5%	41,130	9,270	22.5%	44,335	6,065	_13.7%
	Water & Sewage	\$ 300,000	266,279	33,721	12.7%	265,200	34,800	13.1%	258,804	41,196	15.9%	289,359	10,641	3.7%
	Community Relations	\$ 110,000	5,000	105,000	2100.0%	5,000	105,000	2100.0%	- "	110,000	-	13,005	96,995	745.8%
79020	Expenses Prior to AEG Contract	\$ 2,400	9,106	(6,706)	-73.6%	1,600	800	50.0%	1,400	1,000	71.4%	2,600	(200)	-7.7%
79905	Miscellaneous Expenses	\$ 10,000	3,329	6,671	200.4%	10,000	-	•	-	10,000	-		10,000	-
80010	Incentive Fee	\$ 228,400	89,440	138,960	155.4%	223,600	4,800	2.1%	-	228,400	-	158,400	70,000	44.2%
80205	Management Fee Client	\$ 228,400	223,600	4,800	2.1%	223,600	4,800	2.1%	218,800	9,600	4.4%	132,000	96,400	73.0%
81090	Allocated IT/Telcom-Event	\$ (1,125)	(500)	(625)	125.0%	(1,075)	(50)	4.7%	-	(1,125)	-	-	(1,125)	-
81205	Allocated Utilities	\$ (49,475)	(44,971)	(4,504)	10.0%	(42,425)	(7,050)	16.6%	(35,755)	(13,720)	38.4%	(88,147)	38,672	-43.9%
81505	Allocated Insurance	\$ (4,500)	(2,510)	(1,990)	79.3%	-	(4,500)	-	(939)	(3,561)	379.2%	(4,055)	(445)	11.0%
81905	Allocated Other Expenses	\$ -	(_,=,===)	-,-,-,	-	-	-	-	, - ,	-	-		-	-
	FF & E Expense	\$ -	-	-	-	-	-	-	-	-	-	•	-	-
<u> </u>											•			
<del></del>	Total	\$ 3.384.500	\$ 2,725,995	\$ 658,505	24.2%	\$ 2,507,300	\$ 877,200	35.0%	\$ 2,130,744	\$ 1,253,756	58.8%	\$ 2,937,866	\$ 446,634	15.2%

6/20/2022

HAWAII CONVENTION CENTER
JULY 1, 2022 TO JUNE 30, 2023
OTHER INCOME
300

Account Title	Itemized Amounts / Descriptions	Itemized Amounts / Descriptions						
Parking Sales-Daily	Dark day parking	\$	4,000	\$	4,000			
Parking Sales-Parking Cards	Contractor Employee Parking @ \$3,000/annually	\$	3,000	\$	3,000			
Interest Income	Bank Earned Interest @ \$500 mthly	\$	6,000	\$	6,000			
Vending Machine Commissions	Vending Commission @ \$500/mthly	\$	6,000	\$	6,000			
Massage Chair Commissions	Massage Chair Commission @ \$50/mthly	\$	600	\$	600			
ATM Commissions	ATM Commission @ \$25/mthly	\$	300	\$	300			
Rent-Other	DBEDT Office Lease @ \$2,800/mo	\$	33,600	\$	33,600			
Miscellaneous Income	Miscellaneous	\$	12,000	\$	12,000			
300	JULY 1, 2022 TO JUNE 30, 2023	<del></del>		\$	65,500			

HAWAII CONVENTION CENTER JULY 1, 2022 TO JUNE 30, 2023 OTHER INCOME

Total

	JULY 1, 2022 TO JUNE 30, 2023					
	OTHER INCOME			Prior Year	Variance	Percentage
	300				More	Change
	<u> </u>			FY 2022	/	Increase
Acct#	Account Title		Budget	Reforecast	(Less)	(Decrease)
60005	Parking Sales-Daily	\$	4,000	3,168_	832	26.3%
60015	Parking Sales-Parking Cards	\$	3,000	2,820	180	6.4%
60020	Parking Sales-HTA	\$	-	-		-
60025	Parking Sales-Employee	\$	-		_	-
60615	Advertising Income-Display Rack	\$	-	-	-	-
62005	Interest Income	. \$	6,000	6,904	(904)	-13.1%
62010	Vending Machine Commissions	\$	6,000	4,988	1,012	20.3%
62012	Massage Chair Commissions	\$	600	610	(10)	-1.6%
62015	Telephone Commissions	\$	-	-	-	-
62017	ATM Commissions	\$	300	367	(67).	-18.3%
62020	Recycling Income	\$	-	-	1	-
62022	Rent-Other	\$	33,600	29,650	3,950	13.3%
62024	Miscellaneous Income	\$_	12,000	24,393	(12,393)	-50.8%
-						

\$ 65,500 | \$ 72,900 | \$ (7,400)

-10.2%

		_		
Pr	ior Year	ΓV	'ariance	Percentage
			More	Change
F	Y 2022		1	Increase
E	Budget		(Less)	(Decrease)
	-		4,000	-
	-		3,000	-
			-	-
	-		-	
	-		-	-
	12,000		(6,000)	-50.0%
	-		6,000	-
	-		600	
	-		-	
			300	-
			-	
	-		33,600	-
	5,000	L	7,000	140.0%
\$	17,000	\$	48,500	285.3%

Two Years	Variance	Percentage		Three Years	Variance	Percentage
	Моге	Change	ŀ	Prior	More	Change
CY 2020	/ /	Increase		CY 2019	1	Increase
Actual	(Less)	(Decrease)		Actual	(Less)	(Decrease)
161	3,839	2384.5%	Ī	3,728	272	7.3%
6,150	(3,150)	-51.2%	[	21,460	(18,460)	-86.0 <u>%</u>
1,950	(1,950)	-100.0%	[	6,175	(6,175)	-100.0%
3,717	(3,717)	-100.0%	[	21,212	(21,212)	-100 <u>.0%</u>
-	-	- }	[		-	<u> </u>
35,247	(29,247)	-83.0%	(	140,611	(134,611)	-95,7%
3,413	2,587	75.8%	[	11,168	(5,168)	-46 <u>.3%</u>
468	132	28.2%	- [	3,098	(2,498)	-80.6 <u>%</u>
	-	- ]	- {		-	
1,743	(1,443)	-82.8%		5,526	(5,226)	-9 <u>4.6%</u>
_	-	-			-	-
24,000	9,600	40.0%			33,600	-
7,381	4,619	62.6%	Į	22,713	(10,713)	-47,2%
\$ 84,230	\$ (18,730)	-22.2%		\$ 235,691	\$ (170,191)	-72.2%

HAWAII CONVENTION CENTER JULY 1, 2022 TO JUNE 30, 2023 **F&B ALLOCATION Goldschmidt Conference** Monet Hawai'i Youth Symphony **Summer Bash** Mrs. Philippines World Na Kupuna Nights **PSI Seminars** Unspecified Unspecified Unspecified Second Look Meeting **HPH Summer Student** Lopez/Lee Wedding **Fire Fighter Recruit Test** Comic Con Honolulu

Licensed LOC Pending 1st Option

23.0% **Definite 2nd Option** 40010 40015 40030 40210 40215 40230 40235 40290 Concessions Concessions Bar Concessions Bar Catering Food | Catering Bar NA Catering Bar Catering Other Catering Service NA Bev Sales | Alcohol Sales Beverage Sales | Alcohol Sales Sales Charge Total Revenue Event Name Event # Attendance Food Sales Sales 325,000 10,000 15,000 430,500 37251 2,500 80,500 120,000 60,000 70,000 20,000 30,000 37891 36646 250 15.000 36694 2,500 10,000 5,000 1,500 2,000 38108 300 500 24,000 30,000 Pacific Rim Championships 37635 1,200 6,000 1,000 70.000 27.000 97,000 **Annual Native Hawaiian Convention** 38109 38066 1,000 80,000 5,600 19,688 105,288 **Educational Leadership Institute** 36694 1,200 15,000 5,000 20.000 5-0 Volleyball Tournament 690 Hawai'i State Judiciary Bar Exams 37388 250 3,000 3,690 690 4,690 38078 400 1,000 2,000 1,000 37851 100 Hawaii Home Buyers & Remodeling Expo 2022 36480 1,000 16.000 12,000 4,000 **Aloha Region Friendship Tournament** 38123 800 1,000 10,000 5,500 1,265 17,465 Na Hoku Hanohano Awards 35690 700 **Conservation & Resources Enforcement Acaden** 50 38170 300 8,050 43,050 00000 35,000 30,750 5,750 00000 200 25,000 2,300 12,300 10,000 00000 100 **Total July** 74,150 131,000 41,200 42,500 555,500 16,600 15,000 27,000 118,933 947,733 37846 1,400 460 2,460 37486 100 2,000 900 25,000 6,000 5,750 36,750 **RNDC USA Holiday Tradeshow** 37896 **Storm Quality Workshops** 37722 400 50,000 5,000 12,650 67,650 **Indo-Pacific Maritime Security Exchange** 300 6,000 6,000 12,000 38056 38141 100 Office on Language Access 10,348 38036 150 1,000 6,000 800 800 1,748 38146 750 25.000 37568 8,000 15,000 5,000 5,000 500 12,000 College Tournaments Hawaii - Volleyball 38016 9,000 3,000 Na Kupuna Nights 400 1,000 2,000 1,000 690 4,690 38079 34,270 183,270 400 129,000 10,000 10,000 **Intl Society of Neurochemistry** 38116 **Conservation & Resources Enforcement Academ** 38170 50 8,050 43,050 00000 300 35.000 Unspecified 5,750 30.750 00000 200 25,000 Unspecified Unspecified 100 10,000 2,300 12,300 00000 16,800 10,800 6,000 71,668 440,268 **Total August** 14,050 30,000 14,000 7,000 284,000 Hula Halau O Kamuela 20th Anniversary 37622 1,200 500 15,000 40,000 5,000 10,350 70,850 **Worldwide Dreambuilders Rally** 38044 1,300 38088 Aloha Festivals - Float Building 200 Hawai'i World Class Wedding Expo 37680 3,150 37260 5,000 4,000 2,000 6,000 **Jurassic Adventure** Miss American Scholar Competition 37598 500 8,000 8,000 21,265 37612 400 10,000 2,000 2,500 5,000 500 1,265 **Hawaii Agriculture Conference US National Sake Appraisal** 38143 50 25,000 35,000 **Okinawan Festival** 35781 50,000 10,000 **Professional Community Day Session 1** 38172 150 4,000 Young At Heart Expo 2022 36324 4,000 2,000 2,000 400 **Hawaii Health Workforce Summit** 38142 38080 400 1,000 2,000 1,000 690 4,690 Na Kupuna Nights **Conservation & Resources Enforcement Academ** 50 38170 35,000 8,050 43,050 Unspecified 00000 300 43,050 8,050 Unspecified 00000 300 35,000 5,750 30.750 00000 200 25,000 Unspecified 00000 100 10,000 2,300 12,300 Unspecified 100 Unspecified 00000 00000 100 Unspecified **Total September** 67,900 16,000 6,500 36,500 152,000 6,500 25,000 36,455 278,955

HAWAII CONVENTION CENTER JULY 1, 2022 TO JUNE 30, 2023 F&B ALLOCATION Stars of Oceania Global Breadfruit Summit Water Resilience in Hawaii Unspecified University of Phoenix Graduation Unspecified Unspecified Unspecified Unspecified Unspecified Unspecified Unspecified Unspecified **American Medical Assn** PBX-22 Shawn Ray Hawaiian Classic **HMSA Annual Meeting** TRY Group 2022 Unspecified Hawaii Food & Wine Festival Coin Show Expo

Licensed LOC Pending 1st Option

Definite 2nd Option 23.0% 40030 40010 40015 40210 40215 40230 40235 40290 Concessions Concessions Bar Concessions Bar Catering Food Catering Bar NA Catering Bar Catering Other Catering Service Alcohol Sales Sales Sales Charge Event Name Event # Attendance Food Sales NA Bev Sales Beverage Sales | Alcohol Sales Total Revenue 38028 300 9,000 11,070 2,070 300 38030 9.000 2,070 11,070 Applied Superconductivity Conference 33676 1,800 375,000 30,000 20,000 97,750 522,750 5,000 2,000 **Universal Show Queen Pageant** 38054 1,000 15,000 22,000 37576 1,500 131.000 34.000 3,000 1.500 38.640 208.140 Schools of the Future Conference Honolulu Board Of Realtors 100th Anniversary 37842 1,000 8,000 84,860 60,000 2,000 600 14,260 38120 200 6.000 1,380 7,380 **United Nations World Habitat Day** 38006 800 27,000 6,210 33,210 **Gay Bowl XXI Closing Reception** 37200 800 1,500 15,000 44,000 2,500 10,695 73,695 **Professional Community Day - Session 2** 38173 150 4,500 1,035 5,535 00000 500 Na Kupuna Nights - Malio Concert 38082 400 1.000 2,000 1,000 690 4,690 **Conservation & Resources Enforcement Academ** 38170 50 00000 1,000 2.500 3,075 575 00000 300 35,000 8,050 43,050 300 00000 35,000 8,050 43,050 00000 300 00000 200 25,000 5,750 30,750 200 00000 5,750 25,000 30,750 00000 200 00000 100 10,000 2,300 12,300 00000 100 Total October 11,500 5,000 3,500 39,000 800,000 69,500 23,000 2,100 205,275 1,147,375 26577 3,500 5,000 3,500 325,000 12,000 1,000 3,500 77,740 427,740 37813 2,000 1,000 70,000 2,500 16,675 90,175 38023 1,000 3,000 2,000 2,000 7.000 37810 1,000 16,500 3,795 20,295 37858 100 00000 1,000 18,000 4,500 22,500 500 37900 60,000 60,000 1,000 500 37334 115 615 Governor's Emergency Education Relief Fund SI 38132 400 5,000 1,150 6,150 Miss Hawaii Teen USA & Miss Hawaii USA 2023 1.000 38104 **Aloha Region Thanksgiving Tournament** 16,000 38124 500 4.000 20,000 College Hoops 2022 34540 1,000 800 200 1,000 **Conservation & Resources Enforcement Acaden** 38170 50 300 Unspecified 00000 40,000 9,200 49,200 Unspecified 00000 300 40.000 9,200 49,200 00000 200 Unspecified 20.000 4,600 24,600 Unspecified 00000 100 10,000 2,300 12,300 Unspecified 00000 100 10,000 2,300 12,300 **Total November** 14,050 42,800 14,200 3,000 536,500 15,000 1,000 63,500 127,075 803,075 Central Pacific Bank Holiday Party 37840 1,000 60,000 1,000 5,000 15,180 81,180 Honolulu Board Of Realtors General 37606 1,200 72,000 2,500 91,635 17,135 Honolulu Marathon Expo 21642 20,000 5,000 2,500 7,500 **JROTC Military Ball** 37335 1,000 50,000 5,000 12,650 67,650 College Hoops 2022 34541 1.000 800 200 1,000 **MabuHI Pacific Expo & Summit** 37997 10,000 **Aloha Region Christmas Festival** 38125 500 16,000 4,000 20,000 **Conservation & Resources Enforcement Acaden** 38170 50 Holiday Concert with Na Leo (HCC Event) 500 10,000 38098 2,500 12,000 3,000 690 28,190 Unspecified 00000 300 50.000 11,500 61,500 300 Unspecified 00000 50,000 11,500 61,500 200 Unspecified 00000 30,000 6,900 36,900 Unspecified 00000 100 10,000 2,300 12,300 00000 100 Unspecified 2,300 12,300 10,000 **Total December** 36,250 31,800 9,200 12,000 335,000 8,500 5,000 80,155 481,655

Licensed LOC
Pending 1st Option
Definite 2nd Option

F&B ALLOCATION	Definite	2nd Option			40000			40000		23.0%	
	v-	)(	40010	40015	40030	40210	40215	40230	40235	40290	
						0		6.1			
			Concessions	Concessions Bar	Concessions Bar	Catering Food	Catering Bar NA	Catering Bar	Catering Other	Catering Service	
Event Name	Event #	Attendance	Food Sales	NA Bev Sales	Alcohol Sales	Sales	Beverage Sales	Alcohol Sales	Sales	Charge	Total Revenue
Hawaii Dental Assn	36672	3,000	5,000	1,000			-				6,000
The IAFOR International Conference on Educat		180	-			10,000	500			2,415	12,915
Unspecified	00000	300	V 6								-
Navy Exchange Pearl Harbor Holiday Party	38140	500	•		-	25,000	2,500	2,500	•	6,900	36,900
Unspecified	00000	200									•
Unspecified	00000	100			•		•			•	
Professional Community Day - Session 3	38174 38170	150 50	•		•						
Conservation & Resources Enforcement Academ Zendesk	38216	3,000				500,000	50,000	25,000		132,250	707,250
EssilorLuxottica-North America Sales Conferen		1,500				250,000	25,000	10,000		65,550	350,550
Unspecified	00000	300				40.000	23,000	10,000		9,200	49,200
Unspecified	00000	200				40,000				9,200	49,200
Unspecified	00000	200				10,000				5,200	15,200
S. ISP COLLEGE	55000	200						75			
Total January		9,680	5,000	1,000	•	865,000	78,000	37,500		225,515	1,212,015
				21.2							
Pacific Water Conference	37603	800	•		•	167,000	3,500	10,500	700	41,630	223,330
AAU Volleyball Hawai'i Grand Prix	33417	2,500	25,000	6,000		-				•	31,000
Hawai'i State Judiciary Bar Exams	37554	250				3,000				690	3,690
HPD Promotional Exams	38154	800	•	•	•				•		
Conservation & Resources Enforcement Academ		50		•	***	-		•	•	-	
Unspecified	00000	300				40,000				9,200	49,200
Unspecified	00000	300				40,000			•	9,200	49,200
Unspecified Unspecified	00000	300 300				20,000	•			4,600 4,600	24,600 24,600
Unspecified	00000	200	•			10,000				2,300	12,300
Unspecified	00000	100				10,000				2,300	12,300
Unspecified	00000	100									
Onspecified	00000	100									
			-	-	-		-				
Total February		6,000	25,000	6,000		300,000	3,500	10,500	700	72,220	417,920
		new Torrest Car	Control Control								
Hawaiian Island Ministries	32939	4,500	16,000	5,000			•		•	•	21,000
Varsity Spirit Championships	34358	1,677	6,000	2,000	-					-	8,000
Woman's Expo 2023	36658	8,000	3,000	800	800	3,000	2.000			690	8,290
Hickam FCU Honolulu Festival	37169 23504	1,000 15,000	9,000	2,500	3,000 1,000	70,000 5,000	2,000 1,600	-		16,560 1,518	91,560 20,618
Spring Break Madness	36683	1,000	16,000	4,000	1,000	5,000	1,000			1,516	20,000
Conservation & Resources Enforcement Academ		50	10,000	4,000							20,000
Unspecified	00000	300				40.000				9,200	49,200
Unspecified	00000	300				40,000		_		9,200	49,200
Unspecified	00000	300			_	30,000			-	6,900	36,900
Unspecified	00000	300				30,000				6,900	36,900
Unspecified	00000	200	-			20,000				4,600	24,600
Unspecified	00000	200		-		20,000				4,600	24,600
Unspecified	00000	100	_						•		
Unspecified	00000	100	-	-	-		•				
			-	-							
	Harrier (					-	•				-
Total March		33,027	50,000	14,300	4,800	258,000	3,600			60,168	390,868
							(1895年2月19日)				

F&B ALLOCATION Hapalua Marathon **Aloha Region Regionals Chopsticks and Wine** Kawaii Kon Unspecified Shinnyo-En Hawai'i May Day 2023

HAWAII CONVENTION CENTER JULY 1, 2022 TO JUNE 30, 2023 Licensed LOC Pending 1st Option Definite 2nd Option

40010 40015 40030 40210 40215 40230 40235 40290 Concessions Concessions Bar Concessions Bar Catering Food | Catering Bar NA Catering Bar Catering Other Catering Service Sales Event # Attendance Food Sales NA Bev Sales | Alcohol Sales Sales Beverage Sales | Alcohol Sales Charge Total Revenue Event Name American Roentgen Ray Society 37648 2,500 2,000 358,000 200 82,340 442,540 15,000 20,700 110,700 37581 700 75,000 **Preventing Trauma, Violence** 29116 5.000 First Hawaiian International Auto Show 45,000 8,000 4,000 5,000 2,000 1,610 20,610 32945 37225 750 18,000 4,500 22,500 **Professional Community Day - Session 4** 38175 150 1,000 2,000 30,000 460 32,460 37872 Hawai'i District Championships 38165 1.000 16,000 4,000 20,000 00000 4,000 30,000 15,000 50,000 5,000 00000 300 00000 300 40,000 9,200 49,200 300 00000 40,000 9,200 49,200 00000 300 30,000 6,900 36,900 300 00000 30,000 6,900 36,900 00000 300 20,000 4.600 24,600 200 4,600 24,600 00000 20,000 200 00000 00000 200 100 00000 00000 100 Total April 62,700 74,000 17,500 15,000 620,000 15,000 2,000 30,200 146,510 920,210 Intl Symposium on Radiopharmaceutical Science 500 110,000 10,000 7,000 29,210 156,210 28707 2,000 36771 1,600 12,000 6.000 25,000 5.750 50.750 2,000 Mothers Day Concert w/ Na Leo (HCC Event) 37563 1,000 5,000 50,000 3,000 12,190 71,190 500 Na Hōkū Hanohano Awards 35689 1,000 700 10,000 5,500 1,265 17,465 Aloha Region Summer Volleyball 37767 1,000 16,000 4,000 20,000 **Jump Dance Convention** 38045 1,500 10,000 3,000 13,000 Myron B. Thompson Graduation 00000 400 Hawaii Baptist Academy Graduation 00000 2,000 00000 150 Hawaii Technology Academy Unspecified 00000 300 40,000 9,200 49,200 Unspecified 00000 300 40,000 9,200 49,200 Unspecified 00000 300 40,000 9,200 49,200 00000 300 Unspecified 40,000 9,200 49,200 00000 300 Unspecified 200 5,750 30,750 Unspecified 00000 25,000 200 Unspecified 00000 Unspecified 00000 100 00000 100 Unspecified 00000 100 Unspecified Total May 12,850 38,000 10,700 21,000 375,500 13,000 7,000 90,965 556,165 The Luau Volleyball 37398 3,000 16,000 4,000 20,000 **HPMG Professional Development Day** 3,000 8,000 2,000 2,300 12,300 38094 Hawai'i Hotel & Restaurant Show 35828 3,500 2,400 500 2,500 5.000 300 1,150 11.850 Unspecified 00000 300 40,000 9,200 49,200 Unspecified 00000 300 40,000 9,200 49,200 Unspecified 00000 300 30,000 6,900 36,900 200 6,900 36,900 Unspecified 00000 30,000 00000 200 20,000 4,600 24,600 Unspecified 100 2,311 Unspecified 00000 10,000 12,311 Unspecified 00000 100 Unspecified 00000 100 **Total June** 11,100 300 42,561 18,400 4,500 2,500 183,000 2,000 253,261 **Grand Total** 248,000 154,800 1,277,500 353,257 467,000 142,600 183,300 5,264,500 111,800 7,849,500

23.0%

HAWAII CONVENTION CENTER Licensed LOC Pending 1st Option JULY 1, 2022 TO JUNE 30, 2023 23.5% F&B ALLOCATION Definite 2nd Option 23.0% 17.0% 17.0% 23.0% 17.0% 17.0% 40110 40115 40130 40310 40315 40330 40356 COS-COS-COS-Concessions Concessions Bar-Concessions COS-Catering COS-Catering COS-Catering Total Cost of F&B Gross Contracted Labor-F&B F&B Net Income Event # Attendance Food NA Bev Alcohol Food Bar NA Bev Alcohol Sales Margin Event Name 37251 2,500 74,750 1,700 2,550 79,000 351,500 101,168 250,333 **Goldschmidt Conference** 24,600 95,400 28,200 67,200 60,000 16,100 3,400 5,100 37891 Monet 36646 250 Hawai'i Youth Symphony 3,525 8,325 850 3,150 11,850 36694 2,500 2,300 **Summer Bash** 1,190 300 255 340 1.660 470 38108 85 Mrs. Philippines World 6,540 7,050 37635 1,200 5,520 1,020 23,460 16,410 Pacific Rim Championships 16,100 80,900 27,000 53.900 1,000 16,100 **Annual Native Hawaiian Convention** 38109 38066 1.000 18,400 952 19,352 85,936 24,743 61,193 **Educational Leadership Institute** 1,200 4,300 15,700 4,700 11,000 5-0 Volleyball Tournament 36694 3,450 850 37388 250 690 690 3,000 867 2,133 Hawai'i State Judiciary Bar Exams 38078 400 170 460 170 800 3,890 1,102 2,788 Na Kupuna Nights 37851 100 **PSI Seminars** Hawaii Home Buyers & Remodeling Expo 2022 36480 1,000 3,760 3,440 12,560 8,800 **Aloha Region Friendship Tournament** 38123 800 2,760 680 1,700 1,265 3,084 14,381 10,277 Na Hoku Hanohano Awards 35690 1,000 119 4,104 **Conservation & Resources Enforcement Academ** 38170 50 24.883 300 8.050 8.050 35.000 10.117 Unspecified 00000 00000 200 5,750 5,750 25,000 7,226 17,774 Unspecified 10,000 2,891 00000 100 2,300 2,300 7,110 Unspecified 770,237 226,922 543,315 **Total July** 74,150 30,130 7,004 7,225 127,765 2,822 2,550 177,496 37846 1,400 Second Look Meeting 37486 100 460 460 2,000 578 1,422 **HPH Summer Student** 31,000 8,636 900 5,750 5,750 22,364 **RNDC USA Holiday Tradeshow** 37896 400 850 12,350 55,300 15,898 39,402 37722 11,500 **Storm Quality Workshops** 2,400 9,600 2,820 6,780 Indo-Pacific Maritime Security Exchange 38056 300 1,380 1,020 38141 100 Office on Language Access 150 170 1,380 136 136 1,822 8,526 2,432 6,094 Lopez/Lee Wedding 38036 750 **Fire Fighter Recruit Test** 38146 Comic Con Honolulu 37568 8,000 3,450 850 850 5,150 19,850 5,875 13,975 2,820 College Tournaments Hawaii - Volleyball 38016 500 2,070 510 2,580 9,420 6,600 1,102 2.788 **Na Kupuna Nights** 38079 400 170 460 170 800 3.890 **Intl Society of Neurochemistry** 38116 400 29,670 1,700 1,700 33,070 150,200 43,068 107,132 **Conservation & Resources Enforcement Acaden** 50 38170 24.883 300 8,050 8,050 35,000 10,117 Unspecified 00000 5,750 25,000 17,774 200 5,750 7,226 Unspecified 00000 2,300 10,000 2,891 Unspecified 00000 100 2,300 7,110 359,786 **Total August** 14,050 6,900 2,380 1,190 65,320 2,856 1,836 80,482 103,463 256,323 1,200 2,550 9,200 12,685 58,165 16,650 41,515 Hula Halau O Kamuela 20th Anniversary 37622 85 850 **Worldwide Dreambuilders Rally** 38044 1,300 Aloha Festivals - Float Building 38088 200 Hawai'i World Class Wedding Expo 37680 3,150 37260 5,000 920 1,260 4.740 1,410 3,330 340 **Jurassic Adventure** 500 1,360 1,360 6,640 1,880 4,760 Miss American Scholar Competition 37598 400 2,300 1,150 85 4,300 16,965 4,997 11,968 **Hawaii Agriculture Conference** 37612 340 425 **US National Sake Appraisal** 38143 50 **Okinawan Festival** 35781 50,000 1,700 1,700 33,300 8,225 25,075 **Professional Community Day Session 1** 38172 150 Young At Heart Expo 2022 36324 4,000 460 340 800 3,200 940 2,260 **Hawaii Health Workforce Summit** 38142 400 400 460 170 800 1,102 2,788 Na Kupuna Nights 38080 170 3,890 **Conservation & Resources Enforcement Academ** 38170 50 24.883 300 8,050 8.050 35.000 10,117 Unspecified 00000 300 8,050 8,050 35,000 10,117 24,883 Unspecified 00000 5,750 25,000 200 17,774 Unspecified 00000 5,750 7,226 100 2,300 10,000 2,891 Unspecified 00000 2.300 7,110 100 Unspecified 00000 00000 100 Unspecified 47,055 231,900 65,554 **Total September** 67,900 3,680 1,105 6,205 34,960 1,105 166,346

Licensed LOC HAWAII CONVENTION CENTER JULY 1, 2022 TO JUNE 30, 2023 Pending 1st Option 23.0% 17.0% 17.0% 23.0% 23.5% F&B ALLOCATION Definite 2nd Option 17.0% 17.0% 40110 40115 40130 40310 40315 40330 40356 COS-COS-COS-Concessions Concessions Bar Concessions COS-Catering COS-Catering COS-Catering Total Cost of F&B Gross Contracted Bar NA Bev Alcohol Sales Labor-F&B F&B Net Income **Event Name** Event # Attendance Food NA Bev Alcohol Food Margin 38028 300 2.070 2.070 9.000 2,601 6,399 Stars of Oceania 300 2,070 9,000 **Global Breadfruit Summit** 38030 2.070 2,601 6,399 428,000 122,846 33676 1,800 86,250 5,100 3,400 94,750 305,154 **Applied Superconductivity Conference** 5,170 38054 1,000 1,150 340 2,550 4,040 17,960 12,790 Universal Show Oueen Pageant 30,130 5,780 510 36,420 171,720 48,913 122,807 37576 1,500 Schools of the Future Conference 1,000 1,360 13,800 15,500 69,360 19,942 49,418 Honolulu Board Of Realtors 100th Anniversary 37842 340 1,380 6,000 1,734 4,266 Water Resilience in Hawaii 38120 200 1,380 27,000 7.804 19.196 **United Nations World Habitat Day** 38006 800 6.210 6.210 17,318 **Gay Bowl XXI Closing Reception** 37200 800 255 2,550 10,120 425 13,350 60,345 43,027 38173 150 1,035 1,035 4,500 1,301 3,199 **Professional Community Day - Session 2** 500 Unspecified 00000 Na Kupuna Nights - Malio Concert 38082 400 170 460 170 800 3,890 1,102 2,788 **Conservation & Resources Enforcement Acaden** 38170 50 University of Phoenix Graduation 00000 1,000 575 575 2,500 723 1,777 Unspecified 00000 300 8,050 8.050 35,000 10,117 24.883 Unspecified 00000 300 8,050 8,050 35,000 10,117 24,883 00000 300 Unspecified 00000 200 5,750 25,000 7,226 17,774 Unspecified 5,750 200 25,000 7,226 Unspecified 00000 5,750 5,750 17,774 Unspecified 00000 200 10,000 Unspecified 00000 100 2,300 2,300 2,891 7,110 00000 100 Unspecified **Total October** 184,000 208,100 939,275 269,633 669,642 11,500 1,150 595 6,630 11,815 3,910 American Medical Assn 26577 3,500 1,150 595 74,750 2,040 170 78,705 349,035 100,519 248,516 170 PBX-22 37813 2,000 16,100 425 16,695 73,480 21,191 52,289 690 340 340 1,370 5,630 1,645 3,985 Shawn Ray Hawaiian Classic 38023 1,000 **HMSA Annual Meeting** 1,000 3,795 3,779 16,516 4,728 11,788 37810 (16)TRY Group 2022 37858 100 Unspecified 00000 1,000 4,140 765 4,905 17,595 5.288 12.308 Hawaii Food & Wine Festival 37900 500 60,000 24,100 35,900 37334 1,000 85 85 530 145 385 Coin Show Expo Governor's Emergency Education Relief Fund SI 38132 400 1,150 1,150 5,000 1,445 3,555 Miss Hawaii Teen USA & Miss Hawaii USA 2023 38104 1,000 4.360 4,700 10,940 **Aloha Region Thanksgiving Tournament** 38124 500 3.680 680 15.640 College Hoops 2022 34540 1,000 184 34 218 782 235 547 **Conservation & Resources Enforcement Acaden** 38170 50 Unspecified 300 9,200 9,200 40,000 11,562 28,438 00000 300 9,200 40,000 11,562 Unspecified 00000 9,200 28.438 00000 200 4,600 -20,000 5,781 14,219 Unspecified 4,600 100 2,300 10,000 2,891 Unspecified 00000 2,300 7,110 Unspecified 00000 100 2,300 2,300 10,000 2,891 7,110 **Total November** 14,050 2,414 123,395 2,550 170 138,867 664,208 198,682 465,526 9,828 510 66,360 19,077 47,283 Central Pacific Bank Holiday Party 37840 1,000 13.800 170 850 14.820 **Honolulu Board Of Realtors General** 37606 1,200 16,560 425 16,985 74,650 21,534 53,116 21642 20,000 1,150 425 1,575 5,925 1,763 Honolulu Marathon Expo 4.163 **JROTC Military Ball** 37335 1,000 11,500 850 12,350 55,300 15,898 39,402 184 34 218 782 235 547 College Hoops 2022 34541 1,000 MabuHI Pacific Expo & Summit 37997 10,000 Aloha Region Christmas Festival 38125 500 3,680 680 4,360 15,640 4,700 10,940 Conservation & Resources Enforcement Acaden 38170 50 Holiday Concert with Na Leo (HCC Event) 38098 500 2,300 425 2,040 690 5,455 22,735 6,625 16,110 300 50.000 14,453 Unspecified 00000 11,500 11,500 35,548 300 14,453 35,548 Unspecified 00000 11,500 11,500 50,000 30,000 21,329 Unspecified 00000 200 6,900 6,900 8,672 10.000 Unspecified 00000 100 2,300 2,300 2,891 7,110 Unspecified 00000 100 2,300 2,300 10,000 2,891 7,110 113,189 Total December 36,250 77,050 850 90,263 391,392 278,203 7,314 1,564 2,040 1,445

	Licensed	LOC 1st Option										
		2nd Option	23.0%	17.0%	17.0%	23.0%	17.0%	17.0%			23.5%	
			40110	40115	40130	40310	40315	40330			40356	1
			COS- Concessions	COS- Concessions Bar-	COS- Concessions	COS-Catering	COS-Catering	COS-Catering	Total Cost of	F&B Gross	Contracted	
Event Name	Event #	Attendance	Food	NA Bev	Alcohol	Food	Bar NA Bev	Alcohol	Sales	Margin	Labor-F&B	F&B Net Income
	36672	3,000	1,150	170	AICOTO	1000	Dai 14A DCV	Acortor	1,320	4,680	1,410	3,270
Hawaii Dental Assn The IAFOR International Conference on Educat		180	1,150	170		2,300	85		2,385	10,530	3,035	7,495
Unspecified	00000	300	<u> </u>			2,300	-		2,303	10,550	3,033	7,155
Navy Exchange Pearl Harbor Holiday Party	38140	500				5,750	425	425	6,600	30,300	8,672	21,629
Unspecified	00000	200				-	-	-	-	-	-	,
Unspecified	00000	100	-								-	
Professional Community Day - Session 3	38174	150	-								2.5	
Conservation & Resources Enforcement Acaden	38170	50		-	-			-	-		-	-
Zendesk	38216	3,000	-	-		115,000	8,500	4,250	127,750	579,500	201,204	378,296
EssilorLuxottica-North America Sales Conferen	38122	1,500	-			57,500	4,250	1,700	63,450	287,100	82,379	204,721
Unspecified	00000	300	-			9,200			9,200	40,000	11,562	28,438
Unspecified	00000	200	-		-	9,200		•	9,200	40,000	11,562	28,438
Unspecified	00000	200		•	-		-			· · · · · · · · · · · · · · · · · · ·	· ·	
				•			•				•	
Total January		9,680	1,150	170	<u> </u>	198,950	13,260	6,375	219,905	992,110	319,824	672,286
					A 14-16 A 14-16 A							
Pacific Water Conference	37603	800	-	·	-	38,410	595	1,785	40,790	182,540	52,483	130,057
AAU Volleyball Hawai'i Grand Prix	33417	2,500	5,750	1,020					6,770	24,230	7,285	16,945
Hawai'i State Judiciary Bar Exams	37554	250				690			690	3,000	867	2,133
HPD Promotional Exams	38154	800							•	-	•	
Conservation & Resources Enforcement Acaden	38170	50				0.200			0.200	40.000	11.562	20.420
Unspecified	00000	300 300				9,200		•	9,200	40,000	11,562	28,438
Unspecified	00000	300				9,200 4,600			9,200 4,600	40,000 20,000	11,562 5,781	28,438 14,219
Unspecified	00000	300				4,600			4,600	20,000	5,781	14,219
Unspecified Unspecified	00000	200				2,300			2,300	10,000	2,891	7,110
Unspecified	00000	100				2,300			2,300	10,000	2,031	7,110
Unspecified	00000	100										
onspecified	00000	100										
			-	-	-		-		-		-	<u> </u>
Total February	State of the state	6,000	5,750	1,020	-	69,000	595	1,785	78,150	339,770	98,211	241,559
Hawaiian Island Ministries	32939	4,500	3,680	850				on the state of th	4,530	16,470	4,935	11,535
Varsity Spirit Championships	34358	1,677	1,380	340					1,720	6,280	1,880	4,400
Woman's Expo 2023	36658	8,000	690	136	136	690			1,652	6,638	1,948	4,690
Hickam FCU	37169	1,000			510	16,100	340		16,950	74,610	21,517	53,093
Honolulu Festival	23504	15,000	2,070	425	170	1,150	272		4,087	16,531	4,845	11,686
Spring Break Madness	36683	1,000	3,680	680					4,360	15,640	4,700	10,940
Conservation & Resources Enforcement Acaden	38170	50								-		
Unspecified	00000	300		-		9,200			9,200	40,000	11,562	28,438
Unspecified	00000	300	-	-	· ·	9,200		-	9,200	40,000	11,562	28,438
Unspecified	00000	300	•			6,900			6,900	30,000	8,672	21,329
Unspecified	00000	300	-	-		6,900			6,900	30,000	8,672	21,329
Unspecified	00000	200	-			4,600			4,600	20,000	5,781	14,219
Unspecified	00000	200	-	-	-	4,600			4,600	20,000	5,781	14,219
Unspecified	00000											the state of the s
	00000	100	•	•			•	•	•	-		
Unspecified			•	-			-	•	-	-	-	
	00000	100	-		:		-			-		

HAWAII CONVENTION CENTER Licensed LOC JULY 1, 2022 TO JUNE 30, 2023 Pending 1st Option F&B ALLOCATION Definite 2nd Option 23.0% 17.0% 17.0% 23.0% 17.0% 17.0% 23.5% 40110 40115 40130 40310 40315 40330 40356 COS-COS-COS-Concessions Concessions Bar Concessions COS-Catering COS-Catering COS-Catering Total Cost of F&B Gross Contracted Bar NA Bev Labor-F&B Event Name Event # Attendance Food NA Bev Alcohol Food Alcohol Sales Margin F&B Net Income 82,340 82,800 359,740 103,997 255,743 American Roentgen Ray Society 37648 2,500 460 17,250 2,550 90,900 Preventing Trauma, Violence 37581 700 19,800 26,015 64,886 5,000 Hapalua Marathon 29116 32945 45,000 1,840 680 1,150 340 4,010 16,600 4,843 11,757 First Hawaiian International Auto Show 4,905 17,595 5,288 12,308 **Aloha Region Regionals** 37225 750 4,140 765 **Professional Community Day - Session 4** 38175 150 460 460 32,000 7,628 24,372 **Chopsticks and Wine** 37872 1,000 **Hawai'i District Championships** 38165 1.000 3,680 680 4,360 15,640 4,700 10.940 00000 4,000 6,900 850 2,550 10,300 39,700 11,750 27,950 Kawaii Kon 00000 300 Unspecified Unspecified 00000 300 9.200 9,200 40,000 11,562 28,438 28,438 Unspecified 00000 300 9,200 9,200 40,000 11,562 Unspecified 00000 300 6.900 6.900 30.000 8,672 21,329 Unspecified 00000 300 6,900 6,900 30,000 8,672 21,329 00000 300 4,600 4,600 20,000 5,781 14,219 Unspecified Unspecified 00000 200 4,600 4,600 20,000 5,781 14,219 Unspecified 00000 200 Unspecified 200 00000 Unspecified 00000 100 00000 100 Unspecified Total April 62,700 17,020 2,975 2,550 142,600 2,550 340 168,035 752,175 216,249 535,926 128,020 Intl Symposium on Radiopharmaceutical Science 34986 500 25,300 1,700 1,190 28,190 36,709 91,311 Shinnyo-En Hawai'i 28707 2,000 1,600 2,760 340 1,020 5,750 9,870 40,880 11,926 28,954 36771 May Day 2023 Mothers Day Concert w/ Na Leo (HCC Event) 37563 500 170 850 11,500 510 13,030 58,160 16,730 41,430 10,277 119 1,700 1,265 3,084 14,381 4,104 Na Hökü Hanohano Awards 35689 1,000 3,680 15.640 4,700 10,940 Aloha Region Summer Volleyball 37767 1.000 680 4,360 10,190 **Jump Dance Convention** 38045 1,500 2,300 510 2,810 3,055 7,135 00000 400 Myron B. Thompson Graduation Hawaii Baptist Academy Graduation 00000 2,000 00000 150 Hawaii Technology Academy Unspecified 00000 300 9,200 9,200 40,000 11,562 28,438 Unspecified 00000 300 9,200 9,200 40,000 11,562 28,438 300 9,200 Unspecified 00000 9,200 40.000 11,562 28,438 Unspecified 00000 300 9,200 9,200 40,000 11,562 28,438 00000 300 Unspecified 200 5,750 5,750 25,000 7,226 17,774 Unspecified 00000 200 Unspecified 00000 100 Unspecified 00000 Unspecified 00000 100 00000 100 Unspecified Total May 12,850 103,894 452,271 130,699 321,572 8,740 1,819 3,570 86,365 2,210 1,190 10,940 The Luau Volleyball 37398 3,000 3,680 680 4,360 15,640 4,700 **HPMG Professional Development Day** 38094 3,000 1,840 340 2,180 10,120 2,891 7,230 35828 3,500 552 85 425 1,150 2,212 2,785 6,853 Hawai'i Hotel & Restaurant Show 9,638 00000 300 9,200 40,000 11,562 28,438 Unspecified 9,200 300 9,200 40,000 11,562 28,438 Unspecified 00000 9,200 Unspecified 00000 300 6,900 6.900 30.000 8.672 21.329 Unspecified 00000 200 6,900 6,900 30,000 8,672 21,329 00000 200 4,600 4,600 20,000 5,781 14,219 Unspecified Unspecified 00000 100 2,252 2,302 10,009 2,896 7,113 Unspecified 00000 100 Unspecified 00000 100 **Total June** 11,100 4,232 765 425 42,042 340 47,854 205,407 59,519 145,888 **Grand Total** 353,257 107,394 24,242 31,161 1,210,787 42,160 19,006 1,434,800 6,414,700 1,893,800 4,520,901

## HAWAII CONVENTION CENTER JULY 1, 2022 TO JUNE 30, 2023 FOOD & BEVERAGE DEPARTMENT 535

Acct#	Account Title	Itemized Amounts / Descriptions		Budget
70005	Salaries-Exempt	See Facility Salary Detail	\$ 915,700	\$ 915,700
70205	Bonus-Performance	See Facility Salary Detail	\$ 23,200	\$ 23,200
71005	Payroll Taxes	FICA, Medicare, SUI, FUTA @ 10.9%	\$ 102,300	\$ 102,300
71105	Benefits	Health Insurance, Dental, 401k @ 8.5%	\$ 77,800	\$ 77,800
71505	Workers Compensation	Workers Compensation @ 3.95%	\$ 37,100	\$ 37,100
72905	Other Contracted Services	Kitchen Hood Cleaning,	\$ 6,500	\$ 25,700
		Kitchen Hood Fire Supressions Inspection, semi-annual	\$ 3,200	
		Grease Trap clear/removal, Pacific Biodiesel	\$ 3,700	
		Pest Control Services, Orkin \$733/mo	\$ 8,800	
		Boiler/Pump maintenance, qtrly	\$ 2,000	
		Boiler Inspection, DLIR, bi-annual	\$ 1,500	
73035	Bank Service Charges		\$ 600	\$ 600
73050	Payroll Fees		\$ 700	\$ 700
73060	Meetings & Conventions	IAVM (HF)	\$ 2,000	\$ 2,000
73065	Dues & Subscriptions	IAVM	\$ 500	\$ 500
73070	Postage		\$ 500	\$ 500
73095	Rental Office Equipment	Toshiba Copier Leases @ \$400/month	\$ 4,800	\$ 4,800
73100	Office Supplies		\$ 2,000	\$ 2,000
73190	Coporate Travel	Corporate Site Visits, \$2500/visit	\$ 2,500	\$ 2,500
73215	Promotional	Employee F&B Discounts	\$ 4,400	\$ 49,400
		HTA Costs > \$1,200/mo	\$ 45,000	
73230	Licenses & Fees	Liquor License	\$ 8,400	\$ 8,400
73265	Credit Card Discounts	Credit Card Service Charges, 0.45% of sales	\$ 28,900	\$ 28,900
73275	Computer Expense	Computer Services	\$ 49,200	\$ 70,200
		Bypass	\$ 21,000	
73295	Employee Training	Manager Training (2), \$2500/training	\$ 5,000	\$ 5,000

## HAWAII CONVENTION CENTER JULY 1, 2022 TO JUNE 30, 2023 FOOD & BEVERAGE DEPARTMENT 535

Acct#	Account Title	Itemized Amounts / Descriptions				Budget			
73905	Miscellaneous G & A		\$	1,000	\$	1,000			
74010	Trash Removal	Eco-Feed Waste Disposal	\$	6,000	\$	6,000			
74060	Small Equipment	Various Small Equipment Needed	\$	8,000	\$	8,000			
75005	Gen Bldg Repairs & Maintenance	General Building Repairs F&B	\$	42,500	\$	42,500			
75105	Maintenance Agreements	Sketch-up Floorplan Program License	\$	700	\$	700			
76005	General Building Supplies	Paper Supplies, 1.8% of sales	\$	141,300	\$	149,100			
		Floral, 0.1% of sales	\$	7,800					
76115	Janitorial Supplies	F&B Cleaning Supplies, 0.5% of sales	\$	39,200	\$	39,200			
76135	Laundry	Linen Cleaning	\$	6,000	\$	6,000			
76140	Uniforms	Replacement	\$	500	\$	500			
77040	Insurance	GL Business Insurance 0.98% of sales	\$	64,400	\$	64,400			
78205	Telephone	Cell Service, AT&T @ \$250/mo	\$	3,000	\$	3,000			
	535 JULY 1, 2022 TO JUNE 30, 2023								

E

HAWAII CONVENTION CENTER
JULY 1, 2022 TO JUNE 30, 2023
FOOD & BEVERAGE DEPARTMENT

	JULY 1, 2022 TO JUNE 30, 2023														
	FOOD & BEVERAGE DEPARTMENT			Prior Year	Variance	Percentage	Prior Year	Variance	Percentage	Two Years	Variance	Percentage	Three Years	Variance	Percentage
	535				More	Change		More	Change	1 1	More	Change	Prior	More	Change
				FY 2022	/	Increase	FY 2022	/	Increase	CY 2020	/ /	Increase	CY 2019	/	Increase
Acct#	Account Title		Budget	Reforecast	(Less)	(Decrease)	Budget	(Less)	(Decrease)	Actual	(Less)	(Decrease)	Actual	(Less)	(Decrease)
70005	Salaries-Exempt	\$	915,700	666,587	249,113	37.4%	757,500	158,200	20.9%	563,484	352,216	62.5%	960,326	(44,626)	-4.6%
70205	Bonus-Performance	\$	23,200	-	23,200	-	-	23,200	-	(18,303)	41,503	-226.8%	7,016	16,184	230.7%
71005	Payroll Taxes	\$	102,300	56,637	45,663	80.6%	82,600	19,700	23.8%	49,075	53,225	108.5%	79,210	23,090	29.2%
71105	Benefits	\$	77,800	49,455	28,345	57.3%	64,400	13,400	20.8%	52,759	25,041	47.5%	83,263	(5,463)	
71505	Workers Compensation	\$	37,100	25,783	11,317	43.9%	29,900	7,200	24.1%	23,573	13,527	57.4%	38,268	(1,168)	
72410	Armored Car Service	\$	-	500	(500)	-100.0%	500	(500)	-100.0%	375	(375)	-100.0%	1,066	(1,066)	-100.0%
72905	Other Contracted Services	\$	25,700	8,796	16,904	192.2%	29,100	(3,400)	-11.7%	9,907	15,793	159.4%	18,139	7,561	41.7%
73010	Professional Fees-Legal	\$	-	1,573	(1,573)	-100.0%	-	-		1,867	(1,867)	-100.0%	563	(563)	-100.0%
73015	Professional Fees-Other	\$	~	132	(132)	-100.0%	-	-	-	-	-	<u> -                                   </u>	1,562	(1,562)	-100.0%
73035	Bank Service Charges	\$	600	379	221	58.3%	1,000	(400)	-40.0%	1,382	(782)	-56.6%	1,619	(1,019)	
73050	Payroll Fees	\$	700	462	238	51.5%	500	200	40.0%	1,135	(435)	-38.3%	712	(12)	
73055	Meals & Entertainment	\$	-	98	(98)	-100.0%		-	-	277	(277)	-100.0%	1,457	(1,457)	-100.0%
73060	Meetings & Conventions	\$_	2,000	-	2,000	•	-	2,000		-	2,000	-	-	2,000	
73065	Dues & Subscriptions	\$	500	-	500	<u>-</u>	-	500	_	3,495	(2,995)	-85.7%	-	500	<u> </u>
73070	Postage	\$	500	316	184	58.2%	500	-		819	(319)	-38.9%	876	(376)	-42.9%
73095	Rental Office Equipment	\$	4,800	805	3,995	496.3%	7,200	(2,400)	-33.3%	3,600	1,200	33.3%	5,400	(600)	-11.1%
73100	Office Supplies	\$_	2,000	1,407	593	42.1%	1,000	1,000	100.0%	2,693	(693)	-25.7%	5,545	(3,545)	-63.9 <u>%</u>
73105	Printing & Stationary	\$	-	-	-	-	-			-	-	-	-	-	
73190	Coporate Travel	\$	2,500	-	2,500	-	-	2,500	-	1,789	711	39.7%	7,768	(5,268)	-67.8%
73215	Promotional	\$	49,400	5,154	44,246	858.5%	22,400	27,000	120.5%	46,238	3,162	6.8%	74,542	(25,142)	
73230	Licenses & Fees	\$	8,400	6,500	1,900	29.2%	6,500	1,900	29.2%	4,169	4,231	101.5%	5,559	2,841	51.1%
73255	Sales & Use Tax	\$	-	-	-	-			-	-	-	-	-	-	-
73265	Credit Card Discounts	\$	28,900	13,505	15,395	114.0%	12,000	16,900	140.8%	16,406	12,494	76.2%	31,919	(3,019)	-9.5%
73275	Computer Expense	\$	70,200	47,988	22,212	46.3%	40,000	30,200	75.5%	27,949	42,251	151.2%	23,828	46,372	194.6%
73295	Employee Training	\$	5,000	-	5,000	-	-	5,000	-	-	5,000	-	-	5,000	
73905	Miscellaneous G & A	\$	1,000	568	432	76.1%	1,000	-	-	5,552	(4,552)	-82.0%	12,140	(11,140)	
74010	Trash Removal	\$	_6,000_	3,082	2,918	94.7%	5,000	1,000	20.0%	11,952	(5,952)	-49.8%	38,170	(32,170)	
74055_	Equipment Rental	\$		-	-	-	-	-	-	4,374	(4,374)	-100.0%	5,000	(5,000)	
74060	Small Equipment	\$	8,000	6,093	1,907	31.3%	8,000	-	-	1,797	6,203	345.2%	17,941	(9,941)	-55.4%
75005	Gen Bldg Repairs & Maintenance	\$	42,500	64,583	(22,083)	-34.2%	20,000	22,500	112.5%	32,953	9,547	29.0%	57,470	(14,970)	-26.0%
75105	Maintenance Agreements	\$	700	-	700	-	-	700	-		700	-	-	700	
76005	General Building Supplies	\$	149,100	52,960	96,140	181.5%	62,500	86,600	138.6%	50,367	98,733	196.0%	171,719	(22,619)	-13.2%
76145/6	COVID Expenses	. \$		300	(300)	-100.0%	7,500	(7,500)	-100.0%	-	-	-	-		
76115	Janitorial Supplies	\$	39,200	12,141	27,059	222.9%	16,500	22,700	137.6%	11,146	28,054	251.7%	58,409	(19,209)	-32.9%
76135	Laundry	\$	6,000	4,262	1,738	40.8%	3,000	3,000	100.0%	10,848	(4,848)	-44.7%	42,669	(36,669)	-85.9%
76140	Uniforms	. \$	500_	581	(81)	-13.9%	500	-		469	31	6.6%	3,183	(2,683)	-84.3%
77040	Insurance	\$	64,400	15,137	49,263	325.4%	26,900	37,500	139.4%	17,062	47,338	277.4%	85,431	(21,031)	-24.6%
78205	Telephone	\$	3,000	2,916	84	2.9%	2,400	600	25.0%	3,911	(911)	-23.3%	4,109	(1,109)	-27.0%
	Total	\$	1,677,700	\$ 1,048,700	\$ 629,000	60%	\$ 1,208,400	\$ 469,300	39%	\$ 943,120	\$ 734,580	78%	\$ 1,844,879	\$ (167,179)	-9%