

Vision Insights U.S. Traveler Profiles July 2023

August 7, 2023





Vision Insights Syndicated Survey

- DBEDT subscribes to Vision Insight's Brand Health and Profiles databases for the U.S., Japan, Canada, Australia, and Korea
- Consumers are surveyed each day
- DBEDT receives access to new data each week for selected traveler profile segments for the US., Japan, Canada, Australia, and Korea

Segment Definitions

Avid Traveler \$100k+

- Gross household income is \$100k+
- Age is 25-54
- Either
 - Took an international vacation by air in the last 12 months
 - Likely/very likely to book an air trip in the next 12 months
 - Most recent leisure destination was Hawaii or Alaska
 - Next leisure destination is Hawai'i or Alaska

Long-Distance Air Traveler under 55

- Took an international vacation by air in the last 12 months
- State of residence is not Hawai'i
- Under the age of 55

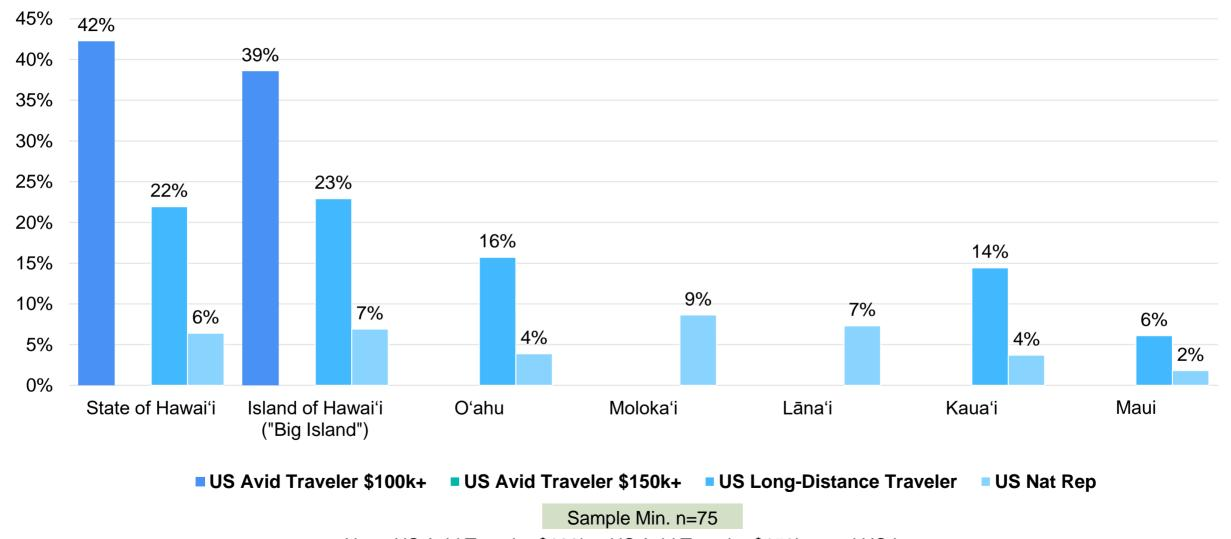
Avid Traveler \$150k+

- Gross household income is \$150k+
- 2+ persons per household
- Age is 25-54
- Either
 - Took an international vacation by air in the last 12 months
 - Likely/very likely to book an air trip in the next 12 months
 - Most recent leisure destination was Hawai'i or Alaska
 - Next leisure destination is Hawai'i or Alaska

Nationally Representative Sample (Nat Rep)

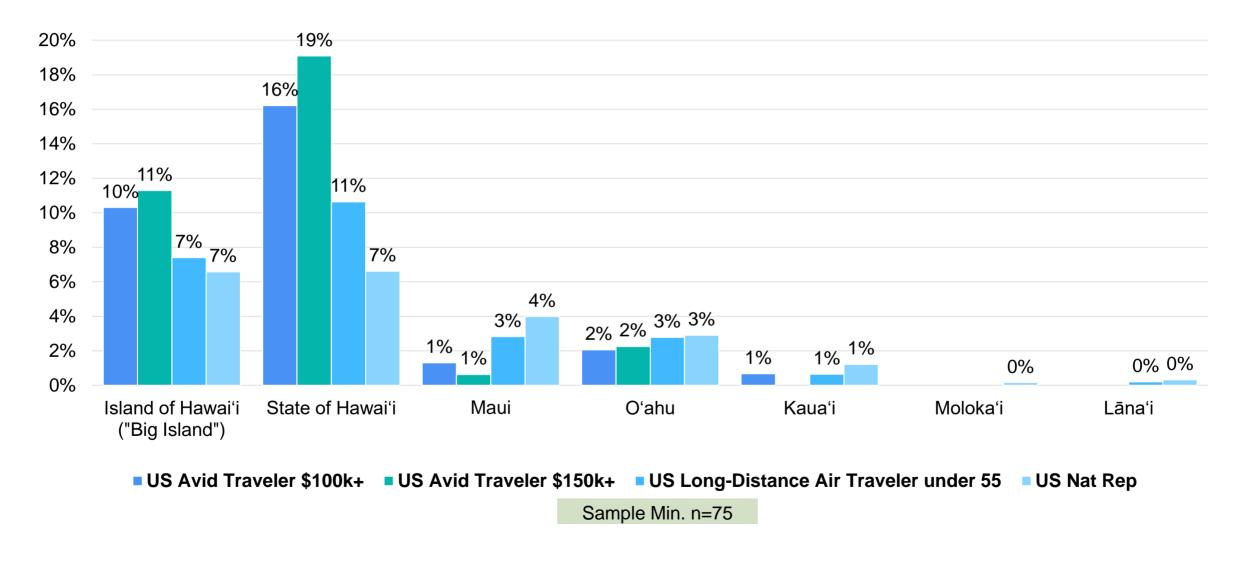
 Representative of U.S. adults in terms of age, gender, social class and education

U.S. - Leisure Trip In Past 12 Months



Note: US Avid Traveler \$100k+, US Avid Traveler \$150k+, and US Long-Distance Traveler sample size is too small for select islands

U.S. – Next Destination for Leisure Trip



Top 10 States of Residence by Segment

US Avid Traveler \$100K 25-54

US Avid Traveler \$150K 25-54, 2+ household

US Long-Distance Air Traveler Under 55

US Nat Rep

%
52.8%
14.7%
4.5%
4.1%
3.3%
2.2%
1.5%
1.2%
0.9%
0.3%

	%
New York	11.8%
Texas	8.4%
Florida	6.9%
California	6.8%
Pennsylvania	4.7%
Illinois	4.0%
Washington	2.3%
Virginia	1.8%
New Jersey	1.7%
Colorado	0.8%

	%
New York	26.0%
California	9.8%
Texas	6.2%
Florida	6.0%
Georgia	4.6%
Illinois	4.4%
Pennsylvania	3.4%
Washington	3.2%
Virginia	0.9%
Minnesota	0.8%
00=	

	%
New York	11.8%
Texas	8.4%
Florida	6.9%
California	6.8%
Pennsylvania	4.7%
Georgia	4.5%
North Carolina	4.2%
Illinois	4.0%
Ohio	3.5%
Virginia	1.8%
n_1 000	

Sample Size:

n=255

n=162

n=605

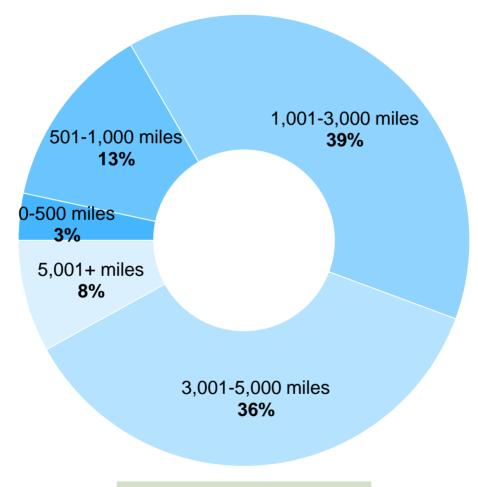
n=1,889

U.S. - Total Annual Holiday Spend

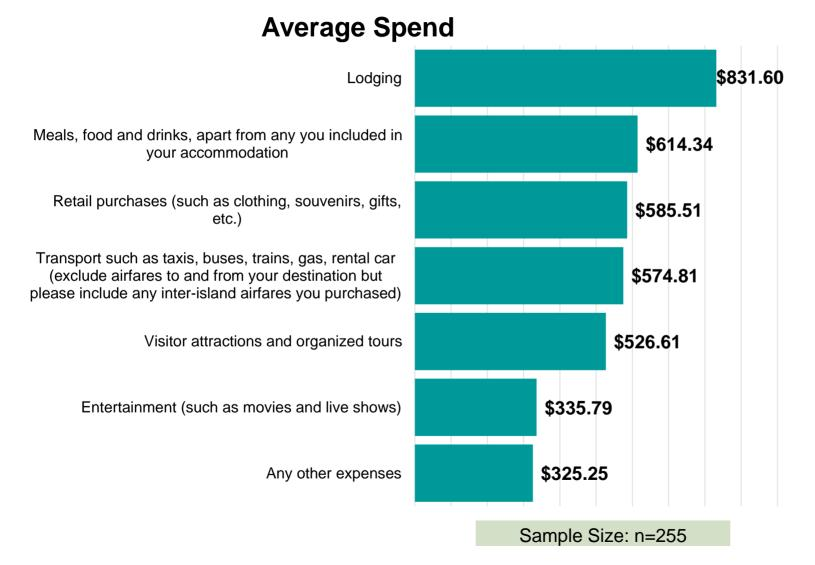


U.S. Avid Travelers \$100k+: Annual Vacation

Distance Travelled on Annual Vacation



U.S. Avid Travelers \$100k+: Annual Vacation



Spend Per Person Per Day

6.8

Ave # Nights on Annual Vacation

4.0

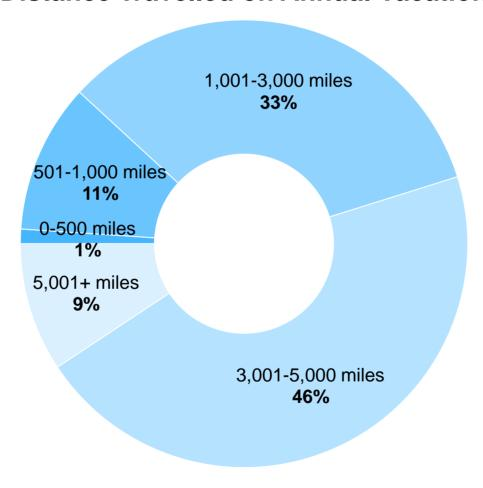
Ave # of People on Annual Vacation



Ave. Per Person Per Day Spend

U.S. Avid Travelers \$150k+: Annual Vacation

Distance Travelled on Annual Vacation



U.S. Avid Travelers \$150k+: Annual Vacation

Average Spend



Spend Per Person Per Day

7.3

Ave # Nights on Annual Vacation

4.1

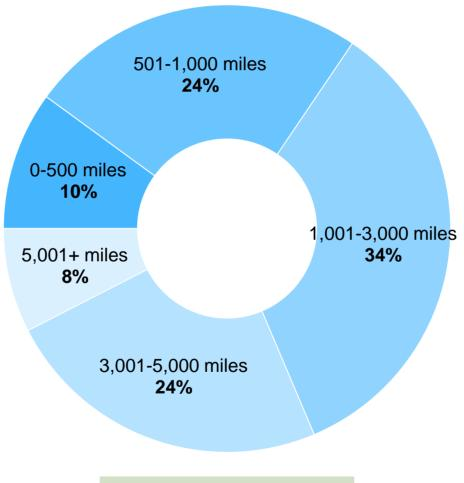
Ave # of People on Annual Vacation



Ave. Per Person Per Day Spend

U.S. Long-Distance Travelers: Annual Vacation

Distance Travelled on Annual Vacation



U.S. Long-Distance Travelers: Annual Vacation



Spend Per Person Per Day

5.6

Ave # Nights on Annual Vacation

3.0

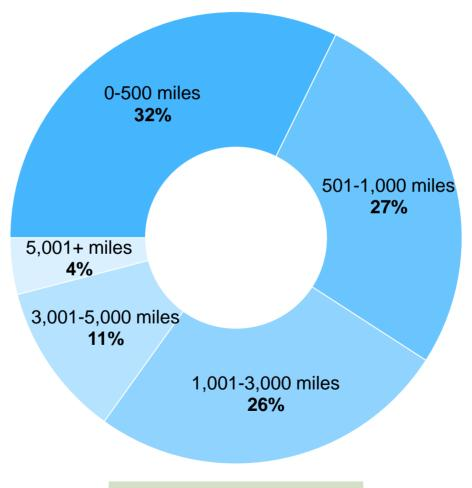
Ave # of People on Annual Vacation



Ave. Per Person Per Day Spend

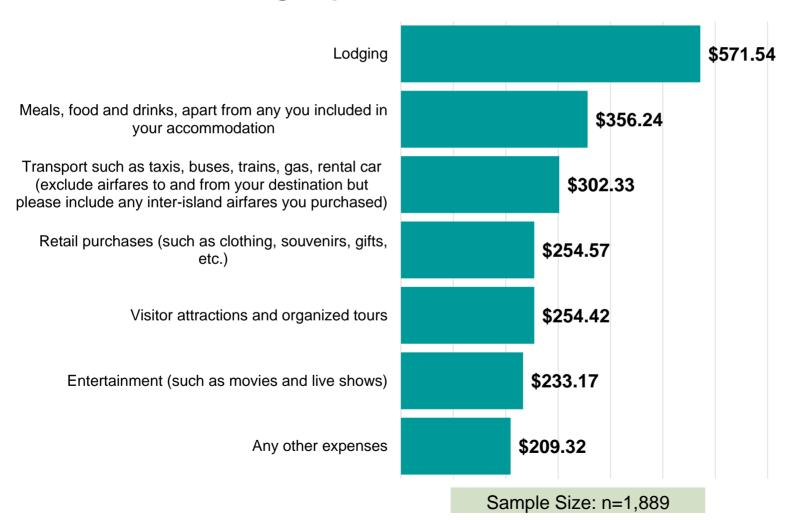
U.S. Nat Rep: Annual Vacation

Distance Travelled on Annual Vacation



U.S. Nat Rep: Annual Vacation

Average Spend



Spend Per Person Per Day

5.6

Ave # Nights on Annual Vacation

3.0

Ave # of People on Annual Vacation

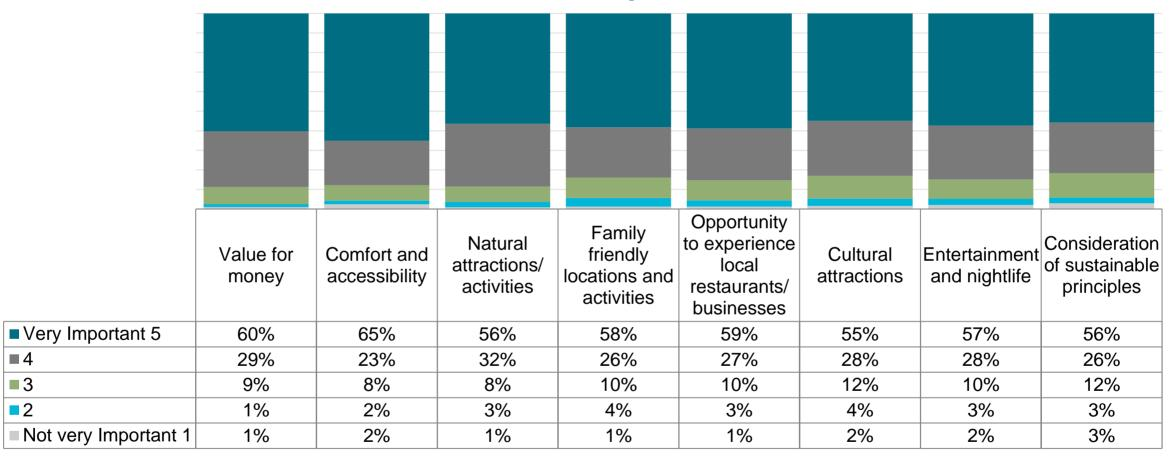


Ave. Per Person Per Day Spend

U.S. - Importance of Travel Factors

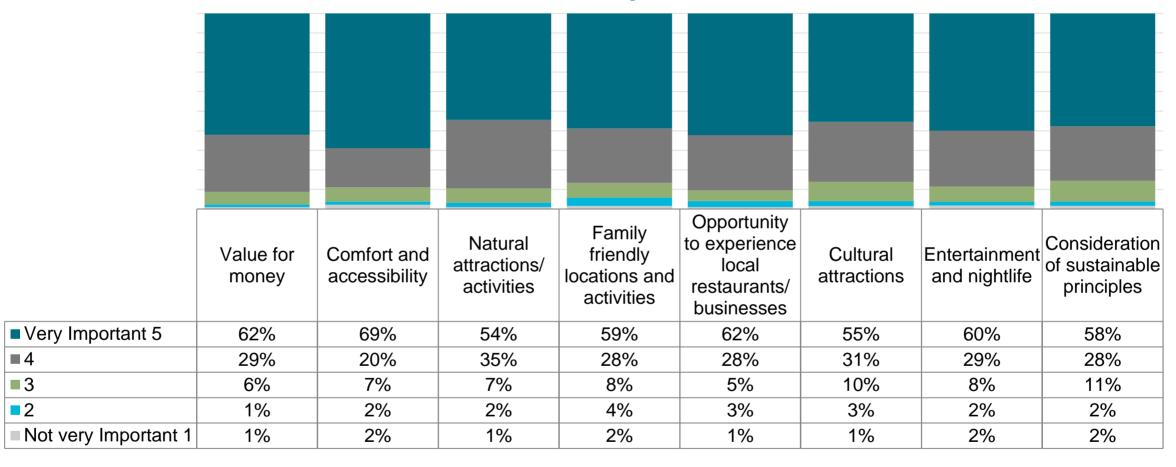
	Very Important 5			
	US: Avid Traveler \$100k+	US: Avid Traveler \$150k+	US: Long-Distance Air Traveler under 55	US Market
Value for money	60%	62%	56%	59%
Comfort and accessibility	65%	69%	55%	54%
Natural attractions/activities	56%	54%	53%	45%
Family friendly locations and activities	58%	59%	51%	43%
Opportunity to experience local restaurants/businesses	59%	62%	50%	43%
Cultural attractions	55%	55%	46%	38%
Entertainment and nightlife	57%	60%	48%	33%
Consideration of sustainable principles	56%	58%	45%	29%
Sample Size:	n=255	n=162	n=605	n=1,889

U.S. Avid Travelers \$100k+: Importance of Travel Factors



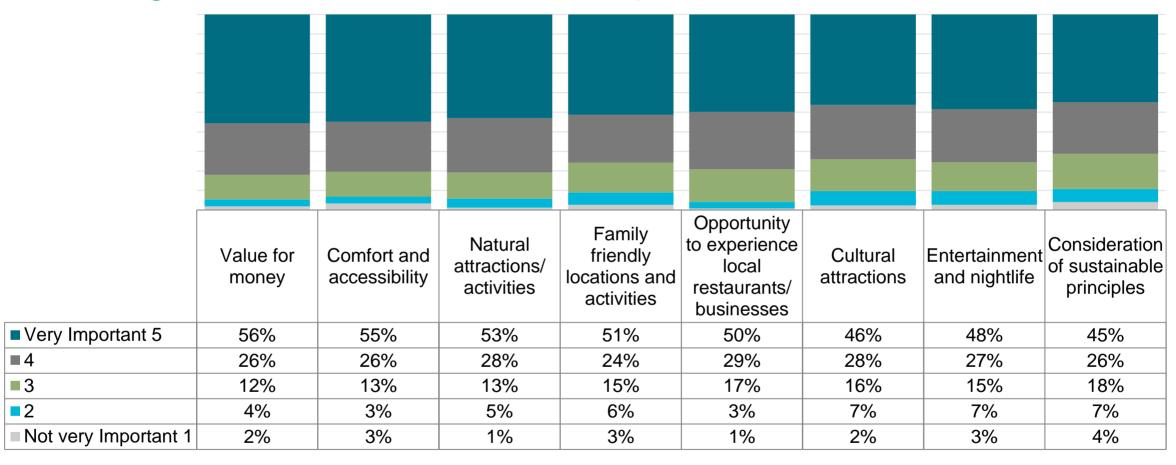
■ Not very Important 1 ■ 2 ■ 3 ■ 4 ■ Very Important 5

U.S. Avid Travelers \$150k+: Importance of Travel Factors



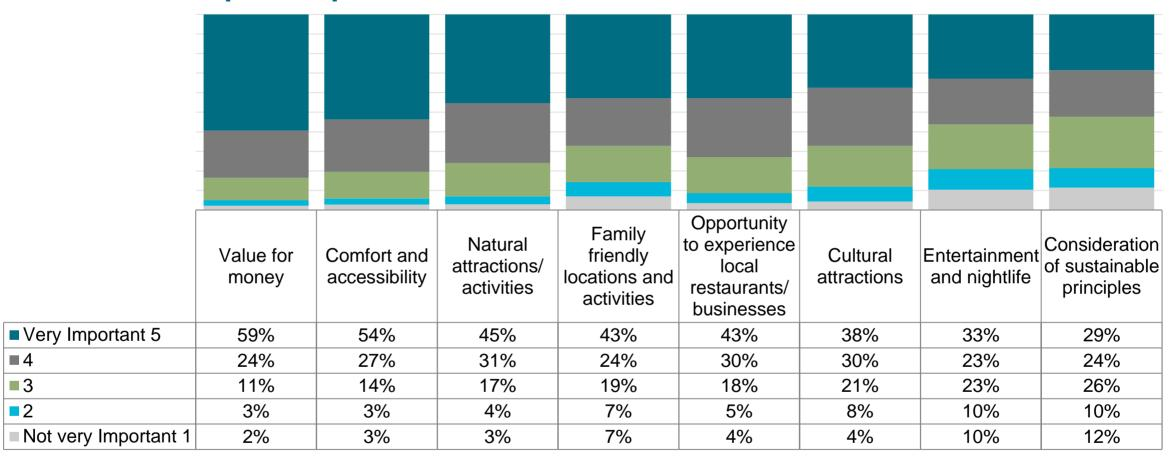
■ Not very Important 1 ■ 2 ■ 3 ■ 4 ■ Very Important 5

U.S. Long Distance Travelers: Importance of Travel Factors



■ Not very Important 1 ■ 2 ■ 3 ■ 4 ■ Very Important 5

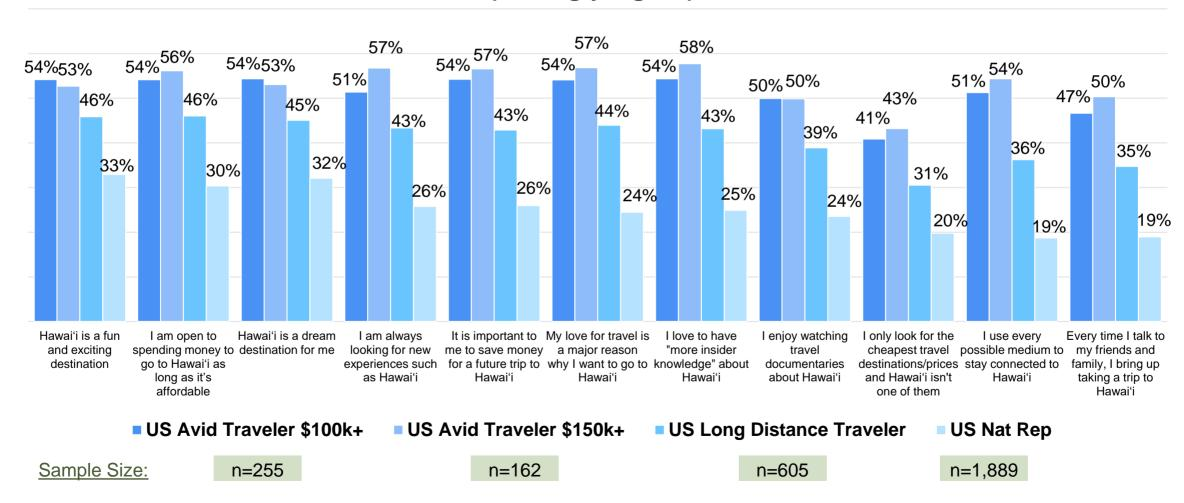
U.S. Nat Rep: Importance of Travel Factors



■ Not very Important 1 ■ Very Important 5

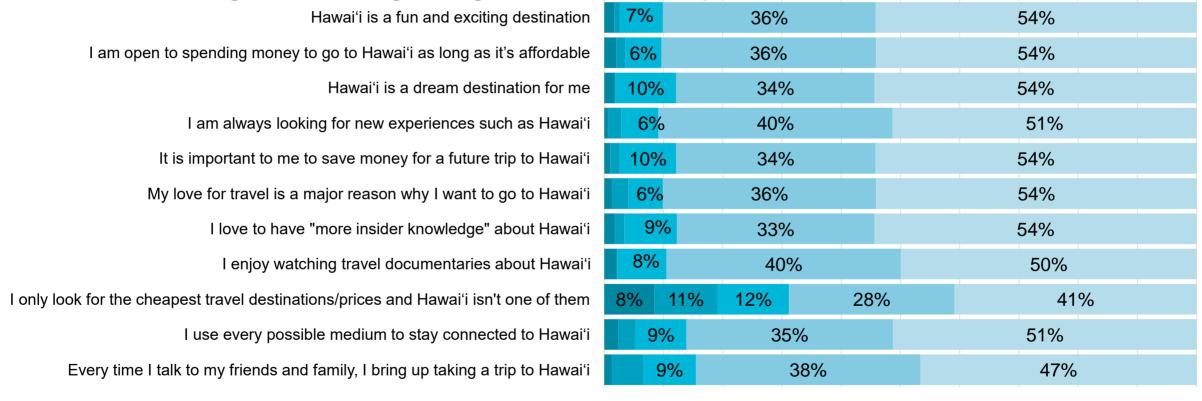
U.S. - Hawai'i as an Aspirational Destination

Agreement Regarding Hawai'i as a Travel Destination (Strongly Agree)



U.S. Avid Travelers \$100k+: Hawai'i as an Aspirational Destination

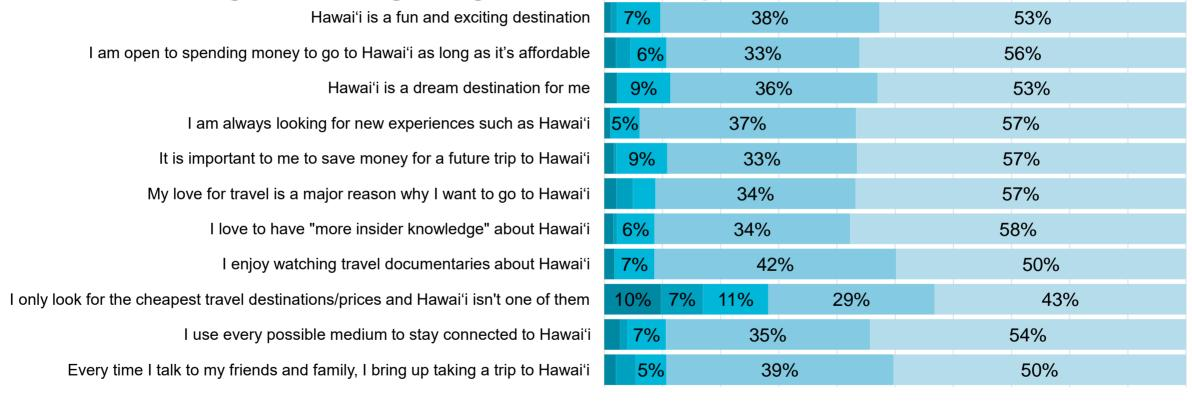
Agreement Regarding Hawai'i as an Aspirational Destination



■ Strongly disagree ■ Disagree ■ Neither agree nor disagree ■ Agree ■ Strongly agree

U.S. Avid Travelers \$150k+: Hawai'i as an Aspirational Destination

Agreement Regarding Hawai'i as an Aspirational Destination



Sample Size: n=162

■ Neither agree nor disagree

Strongly agree

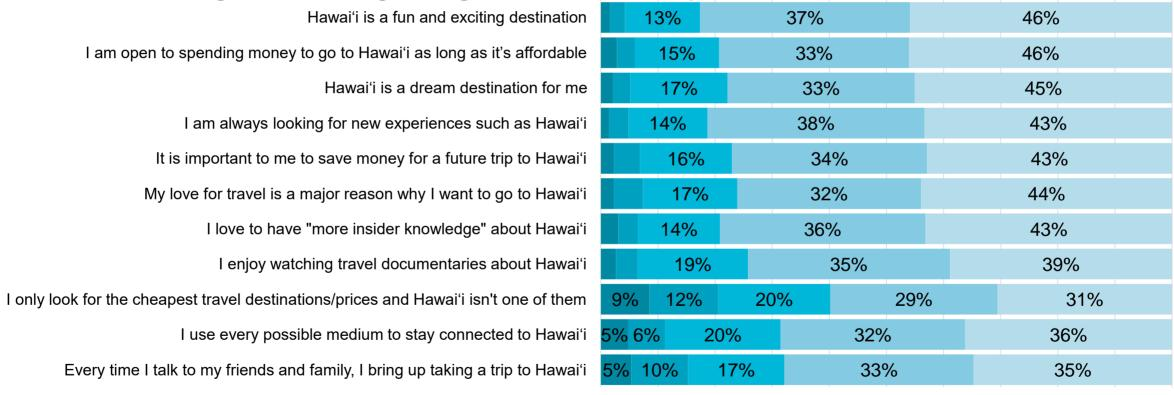
Agree

Disagree

Strongly disagree

U.S. Long Distance Traveler: Hawai'i as an Aspirational Destination

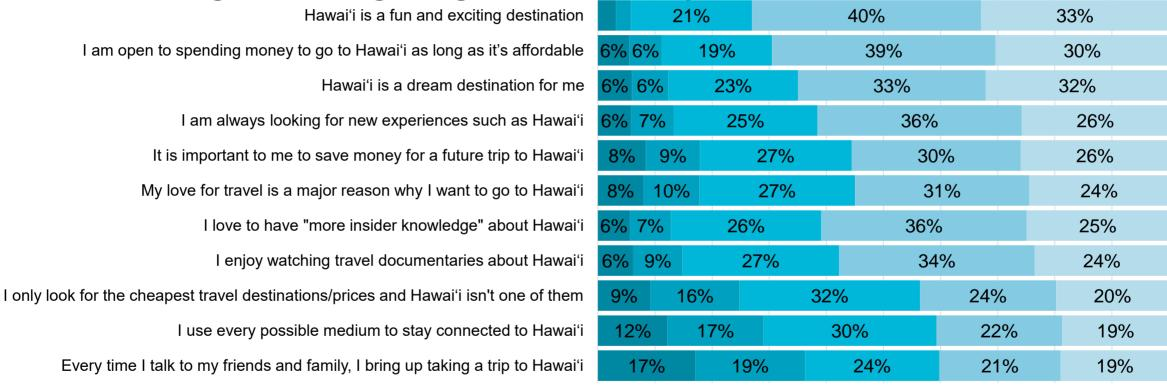
Agreement Regarding Hawai'i as an Aspirational Destination



■ Strongly disagree ■ Disagree ■ Neither agree nor disagree ■ Agree ■ Strongly agree

U.S. Nat Rep: Hawai'i as an Aspirational Destination

Agreement Regarding Hawai'i as an Aspirational Destination



■ Strongly disagree ■ Disagree ■ Neither agree nor disagree ■ Agree ■ Strongly agree

U.S. - Sustainability and Travel Responsibility Statements

Agreement Regarding Sustainable Practices While Traveling (Strongly Agree)

Feel personal responsibility to take care of the places I visit

Practice 'leave no trace' when traveling to protect the environment

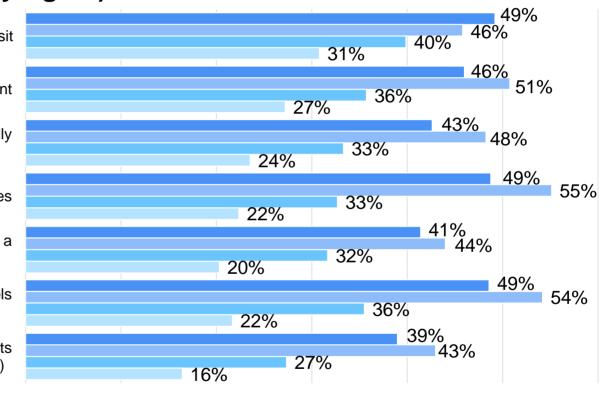
Care about the environment and take extra steps to travel in an environmentally responsible way

Prioritize comfort and value for money over environmentally friendly 'green' practices

Take the time to learn about local norms and standards prior to travelling to a destination to reduce my impact on the environment/historic sites

Would like to have information about the sustainable management policies of hotels and guesthouses when booking accommodation

Would be willing to pay more for tourism destinations that have explicit components that are environmentally friendly (e.g., reduction of waste, water, and energy use)



■ US Avid Traveler \$100k+

US Avid Traveler \$150k+

US Long Distance Traveler

US Nat Rep

Sample Size:

n=255

n=162

n=605

n=1,889

U.S. - Sustainability and Travel Responsibility Statements

Agreement Regarding Sustaining Local Culture While Traveling (Strongly Agree)

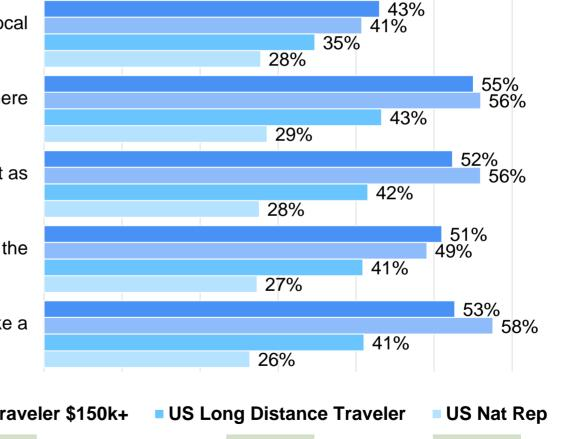
I prefer to shop at local markets and/or make purchases from local artisans & crafts people while traveling

I would like to be offered locally sourced food and drink where possible

Sustaining the local culture and community is as important as sustaining the environment to me

I seek out meaningful experiences with the local population in the places I visit

When I travel, I want to understand the destination and 'live like a local' through informed decisions



■ US Avid Traveler \$100k+

US Avid Traveler \$150k+

Sample Size:

n=255

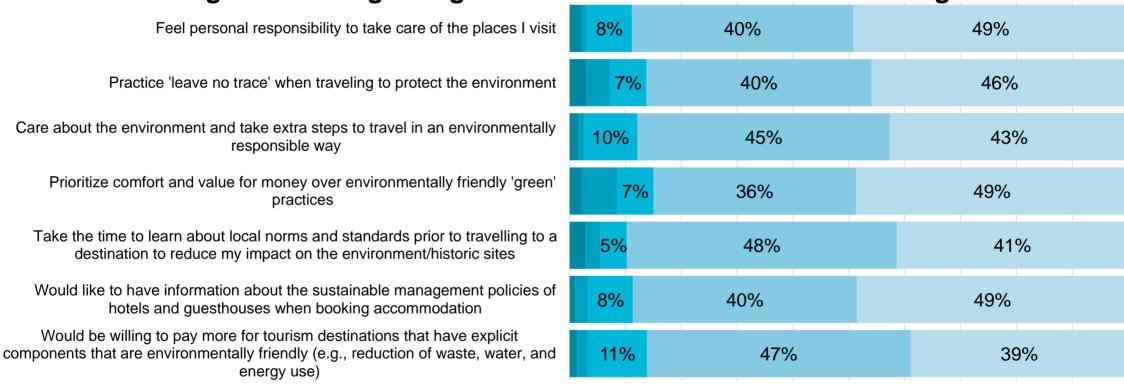
n=162

n=605

n=1.889

U.S. Avid Travelers \$100k+: Sustainability and Travel Responsibility Statements

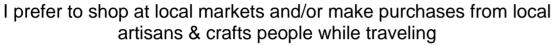
Agreement Regarding Sustainable Practices While Traveling



Strongly disagree Disagree ■ Neither agree nor disagree Aaree Strongly agree

U.S. Avid Travelers \$100k+: Sustainability and Travel Responsibility Statements

Agreement Regarding Sustaining Local Culture While Traveling

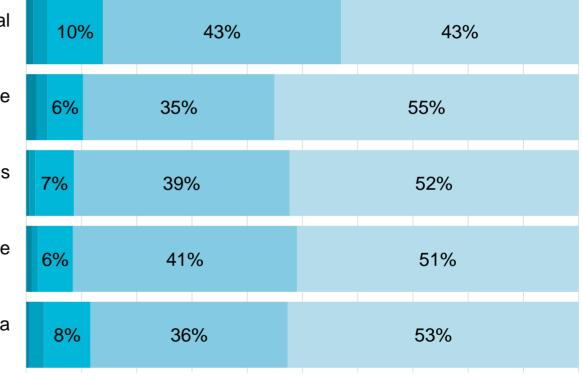


I would like to be offered locally sourced food and drink where possible

Sustaining the local culture and community is as important as sustaining the environment to me

I seek out meaningful experiences with the local population in the places I visit

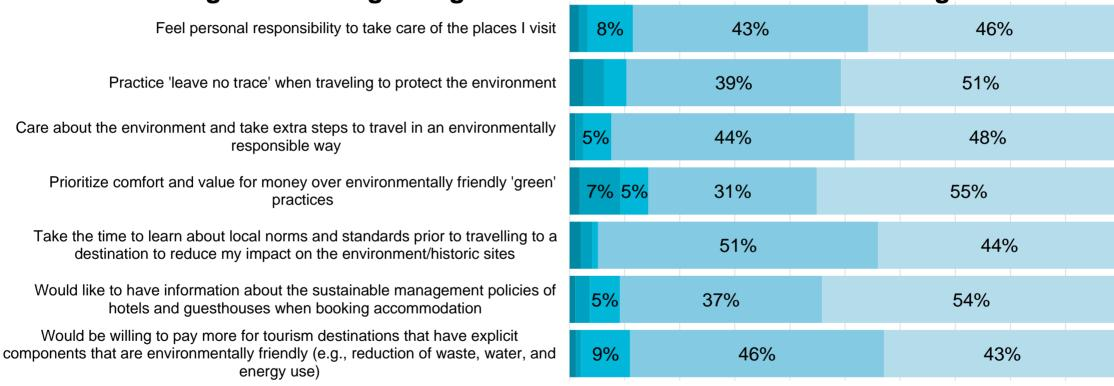
When I travel. I want to understand the destination and 'live like a local' through informed decisions



■ Strongly disagree ■ Disagree ■ Neither agree nor disagree ■ Agree ■ Strongly agree

U.S. Avid Travelers \$150k+: Sustainability and Travel Responsibility Statements

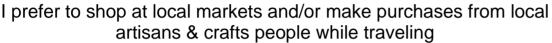
Agreement Regarding Sustainable Practices While Traveling



■ Strongly disagree ■ Disagree ■ Neither agree nor disagree ■ Agree ■ Strongly agree

U.S. Avid Travelers \$150k+: Sustainability and Travel Responsibility Statements

Agreement Regarding Sustaining Local Culture While Traveling



I would like to be offered locally sourced food and drink where possible

Sustaining the local culture and community is as important as sustaining the environment to me

I seek out meaningful experiences with the local population in the places I visit

When I travel, I want to understand the destination and 'live like a local' through informed decisions



■ Strongly disagree ■ Disagree ■ Neither agree nor disagree ■ Agree ■ Strongly agree

U.S. Avid Travelers Long Distance Traveler: Sustainability and Travel Responsibility Statements

Agreement Regarding Sustainable Practices While Traveling



Strongly disagree ■ Disagree ■ Neither agree nor disagree ■ Agree ■ Strongly agree

U.S. Avid Travelers Long Distance Traveler: Sustainability and Travel Responsibility Statements

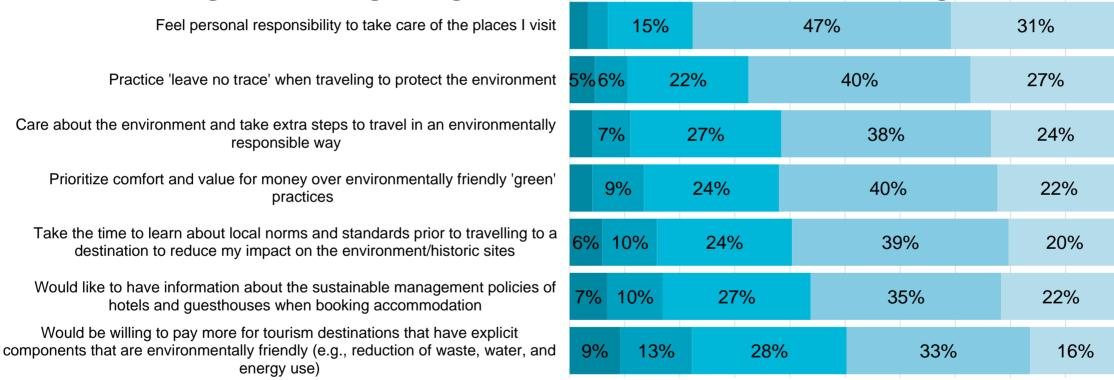
Agreement Regarding Sustaining Local Culture While Traveling



■ Strongly disagree ■ Disagree ■ Neither agree nor disagree ■ Agree ■ Strongly agree

U.S. Avid Travelers Nat Rep: Sustainability and Travel Responsibility Statements

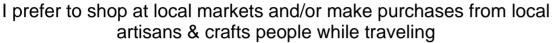
Agreement Regarding Sustainable Practices While Traveling



■ Strongly disagree ■ Disagree ■ Neither agree nor disagree ■ Agree ■ Strongly agree

U.S. Avid Travelers Nat Rep: Sustainability and Travel Responsibility Statements

Agreement Regarding Sustaining Local Culture While Traveling

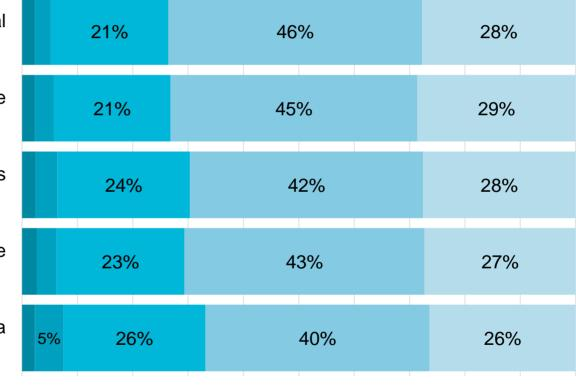


I would like to be offered locally sourced food and drink where possible

Sustaining the local culture and community is as important as sustaining the environment to me

I seek out meaningful experiences with the local population in the places I visit

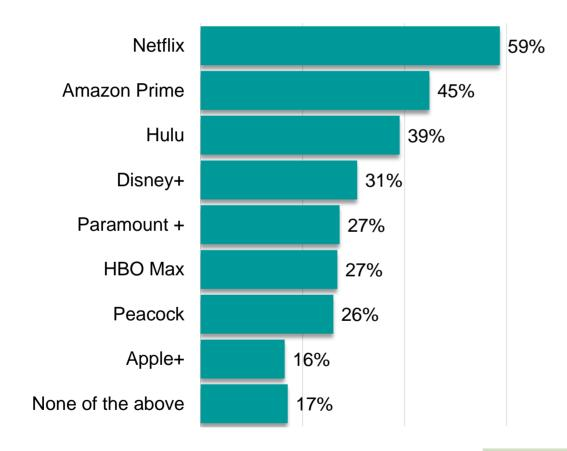
When I travel, I want to understand the destination and 'live like a local' through informed decisions



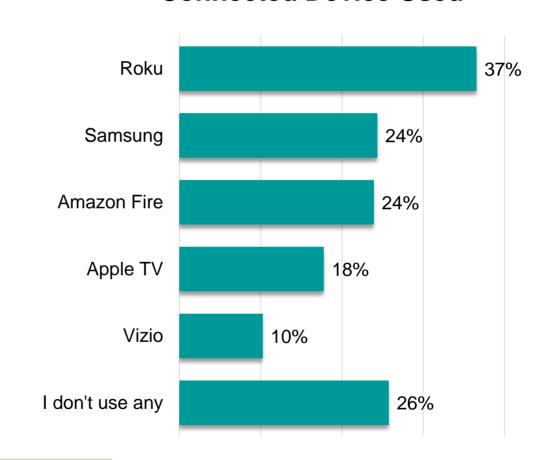
■ Strongly disagree
■ Disagree
■ Neither agree nor disagree
■ Agree
■ Strongly agree

U.S. Media Consumption

Streaming Platforms Used Weekly

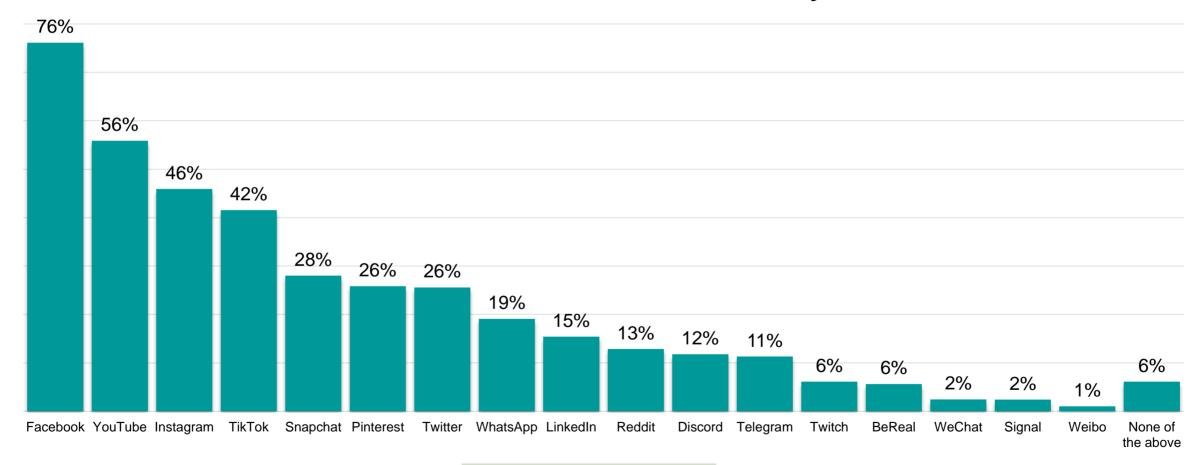


Connected Device Used



U.S. Media Consumption

Social Media Platforms Used Weekly



U.S. Media Consumption

Travel Destination Source of Awareness

Friends/Family	44%
Social Media	41%
Online	34%
YouTube	33%
TV commercials	32%
TV Program/Documentary	21%
Email	18%
Newspaper	11%
Out of home advertising (e.g. Poster Billboards, bus shelter advertisements, etc.)	11%
Radio	10%
I don't recall	12%

Actions Taken After Seeing an Ad for a Destination

I search for information about the destination online	44%
I talk to friends/family about the destination	34%
I go to the destination's website	34%
I look up the destination on social media	28%
I book travel to the destination almost immediately	14%
I don't do anything	16%
None of the above	8%