

AUTHORITY

2015 Annual Report to the Hawai'i State Legislature



[§5-7.5] "Aloha Spirit".

(a) "Aloha Spirit" is the coordination of mind and heart within each person. It brings each person to the self. Each person must think and emote good feelings to others. In the contemplation and presence of the life force, "Aloha", the following unuhi laula loa may be used:

"Akahai", meaning kindness to be expressed with tenderness;

"Lōkahi", meaning unity, to be expressed with harmony;

"'Olu'olu", meaning agreeable, to be expressed with pleasantness;

"Ha'aha'a", meaning humility, to be expressed with modesty;

"Ahonui", meaning patience, to be expressed with perseverance.

These are traits of character that express the charm, warmth and sincerity of Hawai'i's people. It was the working philosophy of native Hawaiians and was presented as a gift to the people of Hawai'i. "Aloha" is more than a word of greeting of farewell or a salutation. "Aloha" means mutual regard and affection and extends warmth in caring with no obligation in return. "Aloha" is the essence of relationships in which each person is important to every other person for collective existence. "Aloha" means to hear what is not said, to see what cannot be seen and to know the unknowable.

(b) In exercising their power on behalf of the people and in fulfillment of their responsibilities, obligations and service to the people, the legislature, governor, lieutenant governor, executive officers of each department, the chief justice, associate justices, and judges of the appellate, circuit, and district courts may contemplate and reside with the life force and give consideration of the "Aloha Spirit". [L 1986, c 202, §1]







TABLE OF CONTENTS

Hawai'i Revised Statutes	i	Japan	29
Table of Contents	1	Korea	30
Letter from the Hawai'i Tourism Authority	2	China	31
Board of Directors	3	Taiwan	32
Staff	4	Oceania	33
Overview of the Hawai'i Tourism Authority	5	Europe	34
Strategic Plan	6	Latin America	35
2015 Measures of Effectiveness	8	Business Destination Management	36
New Strategic Plan	10	Brand Development	38
New Measures of Success	11	Tourism Conference	39
Brand Management Plan	12	Online/Website Projects	40
Maintaining the Brand	13	Communications	41
Hawaiian Culture	14	Tourism Research	42
Natural Resources	15	Transient Accommodations Tax (TAT)	43
Career Development	16	Island Highlights	44
Safety and Security	17	Oʻahu	44
Brand Experience	18	Maui County	45
Product Development	19	Kaua'i	46
Signature Events	20	Hawai'i Island	47
Major Festivals	21	Brand Experience Program Listings	48
Native Hawaiian Festivals	22	Hawaiian Culture	48
Sports	23	Natural Resources	48
Greetings	24	County Enrichment Programs (CPEP)	49
Brand Management	25	Communications and Outreach	50
Access	26	Contract Listing	51
Major Market Management	27	HTA Fiscal Year Actuals	52
North America	28	HCC Fiscal Year Actuals	52







Aloha,

On behalf of the Hawai'i Tourism Authority (HTA), the state of Hawai'i's tourism agency, we are pleased to present the HTA's Annual Report that covers what we have accomplished, as well as the challenges we have faced from January through October of this year



George D. Szigeti, HTA President & CEO and L. Richard Fried, HTA Board Chair

This has been a year of change for the HTA Both of us began our new roles as president and CEO and board chair mid-year As we took on our new positions, we have been working with the HTA board of directors and staff to transition into this new chapter here at the HTA

We have had three, going on four, record-breaking years of growth for Hawai'i's visitor industry, and that is something we are working hard to maintain The state is also projected to reach a record number of air seats servicing the Hawaiian Islands in 2015 And while this is a good indication as we look ahead, we must work hard with all of our partners in the visitor industry to maintain this growth for the long-term sustainability of our visitor industry

Collaboration with our stakeholders and the community will also be key for us to ensure that we continue to enhance our infrastructure and product for both our visitors and residents

With unemployment at all-time lows, our industry is supporting more than 175,000 jobs this year for our residents Our collective efforts are so important for the continued success of our tourism economy

The partnerships with our government leaders, marketing partners, industry stakeholders and the community have been key to the success of tourism Mahalo for all of your support and we look forward to continuing to work together

Ma ka 'ao'ao o ka Hawai'i Tourism Authority (HTA), ke ke'ena pai ho'omāka'ika'i o ka moku'āina 'o Hawai'i, ke pane'e aku nei māua i ka Palapala Hō'ike Kūmakahiki o ka HTA, nona ho'i nā lanakila, pēlā pū me nā ālaina i 'ike 'ia mai lanuali a i 'Okakopa o kēia makahiki

He makahiki piha loli kēia no ka HTA Ua hoʻomaka māua ʻelua ma ko māua mau kūlana pelekikena a lunahoʻokele a me ka lunahoʻomalu papa alakaʻi ma waena makahiki Ma ia mau kūlana hou iho nei, ua noke i ka hana ana me ka papa alakaʻi HTA a me nā limahana ma ka hoʻoneʻe ʻana aku i loko o kēia wā hou o ka HTA

He 'ekolu a kokoke e piha 'ehā makahiki kūho'e o ka ulu 'oihana ho'omāka'ika'i o Hawai'i nei, he mea ho'i a māua e 'imi nui nei e ho'omau Ke wānana pū 'ia nei e kūho'e mai i ka MH 2015 ka heluna noho o luna o nā mokulele o ko kākou pae'āina 'Oiai ho'i he ho'olana mana'o kēia nūhou no kēia mua aku, aia i ka ho'oikaika nui 'ana o kākou, nā pakanā o loko o ka 'oihana ho'omāka'ika'i, ka mau o kēia ulu a lana pono kā kākou 'oihana a mau pono aku nō

Na ka 'enehana e ho'ololi nei i nā hi'ohi'ona o ka 'oihana ho'omāka'ika'i, a 'o ia mea kekahi e kālele 'ia ma kēia ne'e 'ana i mua Ke maka'ala mau nei me ka makahi'o i nā ala e hokona ai iā Hawai'i nei i mua o ka maka o nā hanauna hou e puni 'ike 'āina hou ana

Ua 'ike nō māua he mau ālaina ana ko mua Ma ka hana like 'ana na'e ke ki'ina e ho'oulu ai i ka 'oihana me ke akamai, me ka mālama mau ma ke 'ano e pono like ai ke kaiāulu ākea a me ka 'oihana Ke ho'olauka'i me ka po'e pili 'oihana a me ko ke kaiāulu, pēlā e mālama ai i ka u'i o Hawai'i a me ka ma'ema'e o ka pili like 'ana me ia u'i no ke kama'āina a me ka malihini

He wā kēia i emi loa ai ka heluna poʻe paʻa hana ʻole a he175,000 nō hoʻi a ʻoi o ka ʻāina e hana nei i loko o ka ʻoihana hoʻomākaʻikaʻi No laila, he mea koʻikoʻi nō hoʻi kā kākou mau hana no ka holomua o ka ʻēkonomia o Hawaiʻi nei, ʻoiai ʻo ka hoʻomākaʻikaʻi kona kahua nui

'O ka lanakila o ka 'oihana ho'omāka'ika'i, he lanakila nō ia no loko o nā pilina ma waena o nā alaka'i aupuni, pakanā hokona, hoa pili 'oihana, a me ke kaiāulu Ke mahalo aku nei māua no ke kāko'o nui a me ke kāko'o iki a ke kau nui pū aku nei ka mana'o no ka ho'omau i nā hana like

Me ka mahalo,

George D Szigeti HTA President & CEO

Jeorge D. Sjigete

L Richard Fried / HTA Board Chair

Members Representation

L. Richard Fried, Jr., *Chair* City & County Partner of Honolulu

Cronin, Fried, Sekiya, Kekina & Fairbanks, Attorneys At Law

Craig G. Nakamura, Vice Chair Maui County

Partner

Carlsmith Ball LLP

Lorrie Stone, *Vice Chair* At-large Attorney At Law

Lorrie Lee Stone, Attorney At Law, LLLC

Fred Atkins Kaua'i County

Managing Partner Kaua'i Kilohana Partners

Jack Corteway At-large

(Retired)

Sean R. Dee At-large

EVP, Chief Marketing Officer Outrigger Enterprises Group

Gerald De Mello Hawai'i County

Emeritus Professor

Hawai'i Community College

Donna Domingo At-large

President ILWU Local 142

George Kam At-large

Ambassador of Aloha Quicksilver, Inc

David Rae At-large

(Retired)

Denise Hayashi Yamaguchi At-large

President & CEO

Denise Hayashi Consulting, LLC

The HTA held its meetings once a month in 2015 and is scheduled to hold monthly meetings in 2016.

HTA Investigative Committee Membership (As of Sept. 24, 2015)

Tourism Strategic Plan Investigative Committee

- David Rae, Chair
- Donna Domingo
- Sean Dee
- Denise Yamaguchi
- Patty Ewing, Community representative
- Kyoko Kimura, Community representative
- L. Richard Fried, *Board chair; ex-officio member

Convention Center Planning Investigative Committee

- Lorrie Stone, Chair
- Sean Dee
- Jack Corteway
- Craig Nakamura
- L. Richard Fried, *Board chair; ex-officio member

Legislative and Governmental Affairs Investigative Committee

- George Kam, Chair
- · Gerald De Mello

Fred Atkins

• David Rae

Sean Dee

• Lorrie Stone

Visitor Related Infrastructure Investigative Committee

- David Rae, Chair
- Lorrie Stone

• Sean Dee

- Denise Yamaguchi
- · Donna Domingo

Standing Committee Membership

(As of Sept. 24, 2015)

Administrative Standing Committee

(Quorum: 2 members)

- L. Richard Fried, Chair
- Lorrie Stone
- · Craig Nakamura

Audit Standing Committee (Quorum: 2 members)

- Craig Nakamura, Chair
- Jack Corteway

- Fred Atkins
- *All committees are supported by the HTA staff

From left: Gerald De Mello, David Rae, Denise Hayashi Yamaguchi, Lorrie Stone, Craig Nakamura, L. Richard Fried, Fred Atkins, Donna Domingo, George Kam and Sean Dee. Not pictured: Jack Corteway



Staff Title

George D. Szigeti President and

Chief Executive Officer (Effective 05/28/2015)

Randy Baldemor Chief Operating Officer

Marc Togashi Vice President Finance

Caroline Anderson Tourism Brand Manager
Maile Caravalho Accounting Assistant

Jennifer Chun
Tourism Research Manager
Minh-Chau Chun
Tourism Research Manager
Jadie Goo
Tourism Brand Manager
Laci Goshi
Tourism Brand Manager
Denise Kahalekulu
Administrative Assistant

Lawrence Liu Tourism Research Statistician

Chika Miyauchi Administrative Assistant

Daniel Nāhoʻopiʻi Director of Tourism Research

Roann Rakta Executive Assistant
Ronald Rodriguez Contract Specialist

Michele Shiowaki

Iris Takamoto

Budget & Fiscal Officer

Vengie Talaro

Administrative Assistant

Miki Wakai

Tourism Brand Manager

Keli'ihoalani Wilson Director of Hawaiian Cultural Affairs





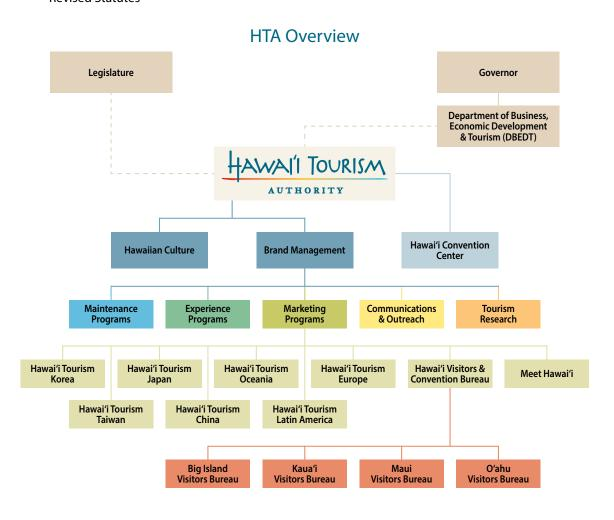


In 1998, the Hawai'i Tourism Authority (HTA) was established through a legislative act as the lead state agency for Hawai'i's visitor industry. This same act also established the Tourism Special Fund – a set percentage of the transient accommodations tax (TAT) collections that is assessed on hotels, vacation rentals and other accommodations to be used by the HTA to market, develop and support Hawai'i's tourism economy. Among its responsibilities, the HTA is charged with:

- · Setting tourism policy and direction from a statewide perspective.
- Developing and implementing the state's tourism marketing plan and efforts.
- Managing programs and activities to sustain a healthy visitor industry for the state
- Developing and monitoring implementation of the Hawai'i Tourism Strategic Plan: 2005-2015 (State TSP)
- Coordinating tourism-related research, planning, promotional and outreach activities with the public and private sectors
- Perpetuating the Hawaiian culture.
- Distributing visitors across all of the Hawaiian Islands to balance capacity.
- · Creating greater collaboration with other state agencies.

Operations

The HTA is administratively attached to the State Department of Business, Economic Development & Tourism (DBEDT) The HTA's president and chief executive officer reports directly to the HTA board of directors and is responsible for assisting the board in its responsibility to execute the mandates of Chapter 201B of the Hawai'i Revised Statutes



2015 Hawai'i Tourism Authority Strategic Plan

The goal of the HTA Strategic Plan is to optimize benefits for Hawai'i and to integrate the interests of visitors, the community and visitor industry Below are the HTA's objectives and performance indicators for 2015 This provides an overview of the HTA's Brand Management Plan, goals and progress

2015 Highlights

Jan. 6, 2015 Search begins for new HTA president and CEO





Mar. 8, 2015 Australia's top morning show, SUNRISE, broadcast live for a week in Hawai'i

May 5, 2015
Two new board
members, Gerald
De Mello and Rodney
"George" Kam, join
the HTA board of
directors



Jan. 29, 2015 HTA releases 2014 visitor data, another recordbreaking year for tourism

Feb. 16, 2015 Partnership with McDonald's Japan announced



Mar. 11, 2015 HTA holds its annual spring marketing update

April 7 & 8, 2015 800 students participate in hospitality career development program, LEI



May 28, 2015 HTA board of directors appoints George D Szigeti as new president and CEO

June 8, 2015
Randy Baldemor joins the HTA as chief operating officer and Marc Togashi promoted to vice president of finance

Objectives:

- To achieve or exceed visitor spending targets.
- To achieve or exceed per person per day (PPPD) spending targets.
- To achieve or exceed air seat targets with managed distribution to all islands.
- To improve and optimize Hawai'i's cruise ship industry to contribute to sustainable growth in Hawai'i's tourism economy
- To improve the quality of the Hawai'i experience.
- To contribute to a better quality of life for Hawai'i residents.
- To operate efficiently as the state's tourism agency and maximize the return on investment (ROI) of state tax collections

July 9, 2015 L Richard "Rick" Fried appointed as the HTA board of directors new chairperson



Sept. 21, 2015 HTA announces launch of online maritime vessel system



Oct. 12, 2015
HTA leadership team visits China with Gov David Ige to promote Hawai'i and encourage tourism between the two destinations

Nov. 2, 2015 Virgin America commences service from San Francisco to Honolulu Dec. 3, 2015 Virgin America begins second flight between San Francisco to Kahului

Aug. 27 & 28, 2015
Hawai'i Tourism
Conference welcomes
more than 1,100 to the
Convention Center



Oct. 20, 2015
US Tennis Association
announces the Fed
Cup will come to
Hawai'i Island in
February 2016



Dec. 19. 2015 Jin Air, a Korean low cost carrier, begins service from Seoul to Honolulu



July 30, 2015

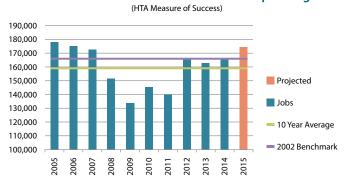
HTA releases request for proposals (RFPs) for destination marketing and representation services for Oceania, Korea, China, Taiwan, Europe and Southeast Asia

Unemployment Rate

(% of people in the civilian labor force)

Area	2002	2003	2004	2005	2006	2007	2008	2009	2010	2011	2012	2013	2014
United States	58	60	5 5	5 1	46	46	58	93	96	89	8 1	7 4	62
Statewide	42	4 1	3 4	28	26	28	43	72	69	68	60	48	44
Hawaii County	48	49	4 1	3 5	3 1	36	60	10 2	99	99	83	66	5 5
Honolulu County	41	40	3 3	28	25	26	38	60	5 9	5 9	5 4	44	41
Kauai County	46	4 2	3 5	28	26	27	49	98	8 7	8 7	73	56	49
Maui County	41	40	3 2	27	25	3 0	49	91	8 5	79	64	5 1	45

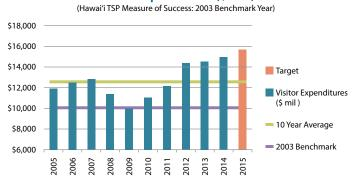
Jobs Generated from Tourism Sector Spending



State Tax Revenues (\$ mil.)



Visitor Expenditures (\$ mil.)



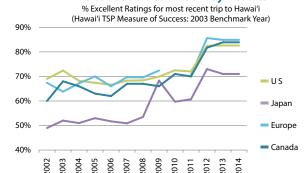
Transient Accommodations Tax by FY (\$ mil.)



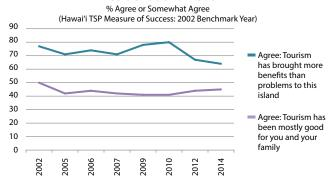
Exchange Rate

	Period Average	Period High	Period Low	2005	2006	2007	2008	2009	2010	2011	2012	2013	2014
USD / EUR	0 7492	0 8043	0 6832	0 8043	0 7968	0 7306	0 6832	0 719	0 7546	0 7188	0 7781	0 7532	0 7535
USD / AUD	1 1481	1 3277	0 9658	1 3115	1 3277	1 1947	1 1961	1 2805	1 09	0 9687	0 9658	1 0362	1 1094
USD / JPY	99 18	117 77	79 7	110 09	116 29	117 77	103 42	93 58	87 78	79 7	79 79	97 58	105 84
USD / CNY	6 9359	8 1838	6 1432	8 1838	7 9646	7 5972	6 9404	6 8212	6 7605	6 4544	6 3034	6 1905	6 1432
USD / CAD	1 0779	1 2111	0 9888	1 2111	1 134	1 0738	1 066	1 1411	1 0302	0 9888	0 9996	1 0298	1 1041

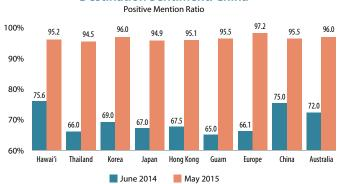
Visitor Satisfaction Survey Results



Resident Sentiment

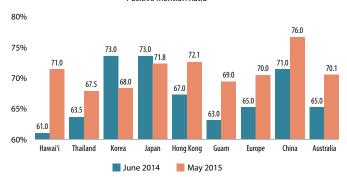


Destination Sentiment: China

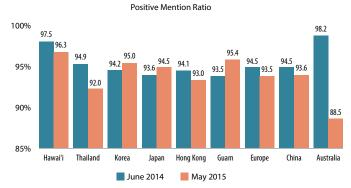


Destination Sentiment: Korea



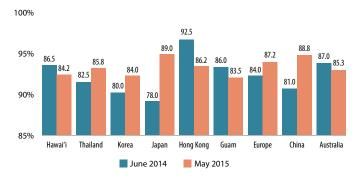


Destination Sentiment: Taiwan



Destination Sentiment: Japan

Positive Mention Ratio



Return on Investment: Total Visitor Spending to Marketing Dollars

	2007	2008	2009	2010	2011	2012	2013	2014	2015
North America	338:1	235:1	207:1	216:1	213:1	311:1	317:1	349:1	413:1
Japan	223:1	219:1	180:1	252:1	305:1	311:1	326:1	305:1	314:1
Oceania	270:1	251:1	193:1	283:1	320:1	392:1	621:1	629:1	576:1
Other Asia	198:1	82:1	75:1	112:1	116:1	245:1	269:1	286:1	291:1
Europe	240:1	249:1	1066:1	694:1	629:1	571:1	714:1	1375:1	1147:1
Latin America	N/A	N/A	N/A	N/A	N/A	N/A	N/A	N/A	356:1

Return on Investment: State Tax Revenue Generated to Marketing Dollars

	2007	2008	2009	2010	2011	2012	2013	2014	2015
North America	30:1	21:1	21:1	24:1	23:1	34:1	34:1	37:1	44:1
Japan	20:1	19:1	18:1	27:1	33:1	34:1	35:1	32:1	33:1
Oceania	24:1	22:1	20:1	31:1	35:1	43:1	66:1	67:1	61:1
Other Asia	18:1	7:1	8:1	12:1	13:1	27:1	29:1	30:1	31:1
Europe	21:1	22:1	108:1	76:1	69:1	62:1	76:1	146:1	122:1
Latin America	N/A	N/A	N/A	N/A	N/A	N/A	N/A	N/A	0:1

New HTA Strategic Plan

In 2015, the HTA developed a new strategic plan to replace the previous plan adopted in 2004 The Hawai'i Tourism Strategic Plan 2005-2015 was organized as an overall "state" plan for tourism that designated government agencies or various private-sector groups as the lead agencies responsible for some of the plan's key initiatives

In reality, the HTA did not have sufficient authority or resources to require others to help carry out that plan, or to constantly monitor and oversee what was being done by others Therefore, the new Hawai'i Tourism Authority Strategic Plan (HTASP) is an "HTA" plan only, though it recognizes the need to work with partners and stakeholders This approach is intended to increase the odds the HTASP can be successfully implemented, give clear guidance on priorities, and permit accurate measures of success and progress

Starting in the summer of 2012, the HTA began to evaluate the previous plan and its top four measures of success and nine strategic initiatives. Since the planning process began, over 100 interviews and work groups were conducted among stakeholders from the visitor industry, local community, government leaders, and HTA board and staff. The HTA assessed the potential trends and conditions of tourism in Hawai'i in the 2015 to 2020 timeframe. Finally, the HTASP strategies were drafted by the HTA staff with input and direction from the HTA Board.

The purpose of the HTA Strategic Plan is to guide the organization in addressing issues and creating opportunities that will move Hawai'i's visitor industry forward in a sustainable manner with economic goals, cultural values, preservation of natural resources, community desires and visitor industry needs

There are four primary goals of the new HTASP:

- · Improve the integrity of the destination.
- Ensure stable economic benefits.
- · Elevate Hawai'i's value perception.
- Strengthen the HTA's reputation.

The HTASP was approved by the HTA board of directors in 2015 on Oct 29 prior to its implementation in 2016







New Measures of Success

As part of the HTA's new Strategic Plan, measures were developed to ensure progress will be tracked and outcomes met

Goal	Measure of Success
Improve the Integrity of the Destination	Sustain the positive net benefits of tourism as measured by the percentage of residents who agree that tourism has brought more benefits than problems
Ensure Stable Economic Benefits	Increase economic activity generated by visitors as measured by visitor-related gross domestic product
Elevate Hawai'i's Value Perception	The Hawaiian Islands brand remains competitive as measured by the percentage of potential visitors considering a trip to Hawai'i
Strengthen Hawai'i's Reputation	The perception of the HTA as a leader as measured by the percentage of organizations in the tourism industry that recognize the HTA as the leading state agency for tourism



Brand Management Plan

One of the main initiatives under the HTA's Brand Management Plan is developing and supporting programs and events that deliver the destination brand promise The HTA coordinates with its global contractors, visitor industry partners and community stakeholders to ensure that its marketing and communications authentically promote Hawai'i's unique and distinctive products, including natural resources, Hawaiian culture and multi-cultures

The HTA's programs are categorized under five core areas:

· Maintaining Brand:

Programs that address and impact the long-term sustainability of the destination as it relates to the fundamental elements that define Hawai'i's people, place and culture

Brand Experience:

Programs that deliver a unique experience (i.e., festivals and events) that align with Hawai'i's people, place and culture The HTA creates, develops and/or supports these programs

Brand Management:

Destination marketing and support to attract visitors to the Hawaiian Islands

Communications:

Programs that facilitate interaction among stakeholders, support brand maintenance, brand experience and brand management efforts, and increase awareness for the HTA as a leader of Hawai'i's visitor industry

· Tourism Research:

Programs that provide information to educate and facilitate data-driven decision making for all stakeholders and that support brand maintenance, brand experience and brand management efforts

Brand Maintenance Programs

Brand Experience Programs

Communications

Tourism Research

Hawaiian Culture

^{*}Hawaiian culture is a foundation that permeates throughout all of the HTA's programs and is a value system to guide the HTA.

Maintaining the Brand

Overview

The purpose of the Maintaining Brand area is to support and sustain programs that help to maintain the brand promise into the future These programs address and impact the long-term sustainability of the destination as it relates to the fundamental elements that define the Hawaiian Islands: people, place and culture

Programs

- Hawaiian Culture
 Perpetuates Hawaiian culture for the long-term
- Natural Resources
 Protect and preserve Hawai'i's natural environment for the long-term
- Career Development
 Support academic pathways for Hawai'i's youth with the goal of keeping homegrown talent in the state to provide a more authentic experience for visitors
- Safety and Security
 Educate visitors pre- and post-arrival, assist visitors in need, and serve as the lead tourism agency for crisis management



Hawaiian Culture

The HTA supports efforts to perpetuate the Hawaiian culture and believes that its survival is critical in maintaining Hawai'i's unique identity.

2015 Highlights:

- Funded 33 projects statewide through HTA's Kūkulu Ola: Living Hawaiian Culture Program focused on supporting community initiated programs that help to perpetuate the Hawaiian culture
- Began posting the agendas for the HTA's monthly board meetings in both Hawaiian and English as part of HTA's ongoing efforts to incorporate both official languages of the State into the agency
- Honored the paniolo, Hawaiian cowboys, at the annual HTA Legacy Luncheon as a part of the Hawai'i Tourism Conference
- Continued a decade long relationship with the Native Hawaiian Hospitality Association (NaHHA) in helping to bridge the Hawaiian community with the visitor industry

2016 Key Activities:

- The Ma'ema'e program, which helps to educate the HTA's industry partners, media and stakeholders about Hawai'i, including proper use of Hawaiian language, image usage guidelines, a style and resource guide, and dos and don'ts, will be revamped and expanded
- Increase collaboration with the Signature Hawaiian Festivals and Events to improve their capacity and quality of programming.
- Initiate a program to deploy more cultural representatives, entertainers and practitioners in market to various trade shows and missions







Natural Resources

The Natural Resources program at the HTA was established to support and preserve what makes the Hawaiian Islands unique. The HTA plays an important role in supporting community led environmental initiatives, and it partners with the Department of Land and Natural Resources (DLNR) to maintain parks and trails, as well as lead special initiatives that directly impact the natural environment in Hawai'i

2015 Highlights:

- Funded 32 projects statewide through HTA's Natural Resources Community Program focused on supporting community initiated programs that help to maintain and care for Hawai'i's unique environment.
- Worked with DLNR to assure that \$3 million of the TAT goes to maintaining parks and trails to offset visitor impacts
- Began working with other non-profit and private organizations to support conservation efforts

2016 Key Activities:

- Further improving on the HTA and DLNR partnership to provide insight on specific areas that need attention
- Launch of a new program to focus on areas that have specific visitor impact.
- Working with the Hawai'i Eco-Tourism Association to create a certification program to ensure tour operators are responsible when doing business in Hawai'i's environment







Career Development

The HTA continues to engage Hawai'i's youth and provide them with opportunities to interact with professionals and executives from businesses that make up Hawai'i's hospitality industry Through programs like ClimbHI's LEI – Leadership, Exploration and Inspiration – high school students are able to see the exciting career paths available in the hospitality industry The HTA also collaborates with educational organizations and programs to help prepare the next generation of industry professionals through cultural and management training

2015 Highlights:

- The LEI program welcomed more than 800 students from 24 high schools and expanded to Kaua'i this year
- Two hundred high school and college students participated in the Hawai'i Tourism Conference
- Two public service announcements about career opportunities in the hospitality industry were created and broadcast on OC16 for the benefit of Hawai'i's youth

2016 Key Activities:

- A full version of the LEI program, currently available on O'ahu, Maui and Kaua'i, will be launched on Hawai'i Island with some customizations to accommodate unique needs of this island.
- Online training will be developed for the International Awareness and Hawai'i Hospitality programs



"Together, over the past four years, ClimbHI and the Hawai'i Tourism Authority have built the state's largest workforce development program centered around our number one industry, tourism, that exposes students to current leaders and future opportunities, inspiring the students to lead Hawai'i and the world into the future."

Julie Morikawa,
 ClimbHi, President







Safety and Security

The HTA continues to support agencies and organizations that are responsible for ensuring the safety and security of our visitors Visitor Assistance Programs (VAP) in all four counties provide assistance and aloha to visitors who have been affected by a crime or other adversities during their stay Also, the HTA continues to explore ways to reach visitors with safety prevention messages, including travel safety tips available online at *travelsmarthawaii.com*.

2015 Highlights:

- During the first nine months of 2015, VAPs assisted 2,997 individuals through 1,379 cases
- Partnered with rental car companies to feature the HTA's Travel Smart and Safety e-Brochure on its reservation confirmation page
- Expanded distribution of safety messages including the HTA's major marketing area contractors, tour operators and associations, and by linking to Travel Smart and Safety e-Brochure in relevant collateral

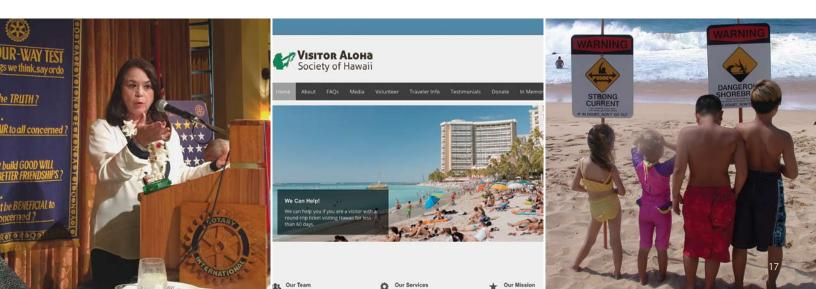
2016 Key Activities:

- Develop a safety message for an in-room hotel welcome video.
- Develop a safety message for a transportation welcome video.
- Participate and support the newly created Ocean/Water Safety Prevention Advisory Committee



"We are grateful to VASH for their ongoing assistance while I was in the hospital. We will always remember your care and support."

- William Hacock, visitor assisted by VASH



Brand Experience

Overview

The purpose of the Brand Experience area is to create, develop and support programs and projects that deliver unique experiences that align with Hawai'i's people, place and culture

Programs

- Signature Events

 Major events that the HTA wants to align with its destination brand
- **Product Development**Programs and/or events that the HTA wants to create and/or cultivate
- Greetings Program (Kāhea)
 Programs that create a sense of place at visitor entry and exit points



Product Development

In an effort to create unique travel experiences, the Product Development program fosters and cultivates programs that provide visitors with a variety of festivals and events. The HTA will create projects or provide support to selected projects in order to make the event self-sustaining, where its support is no longer needed. The County Product Enrichment Program (CPEP), which supports programs that are initiated by community organizations throughout the four counties, showcases the diversity of the Hawaiian Islands with visitor and resident participation.

2015 Highlights:

- Provided support to a total of 89 CPEP projects statewide, of which 15 were new to 2015 CPEP
- For a second year, held the May Day event in Waikīkī with a live concert and music by Danny Kaleikini
- Supported Nā Hōkū Hanohano Awards and Music Festival, held during the slower spring shoulder period

2016 Key Activities:

- Increase the number of new CPEP projects supported in 2016.
- · Additional marketing efforts for festivals and events.
- Support Mele Mei with a new contractor to coordinate the program in partnership with Hawai'i Academy of Recording Arts (HARA)



"While many 'ukulele fans plan their vacations around the 'Ukulele Festival, other visitors are simply drawn to the energizing sounds of 'ukulele playing coming from Kapi'olani Park. Tourism not only boosts 'Ukulele Festival attendance, but also Hawai'i's 'ukulele manufacturers."

- Roy Sakuma, 'Ukulele Festival, President







Signature Events

The HTA's Signature Events program supports Native Hawaiian Festivals, Major Festivals and Sports Events Events that fall under this program are meant to stimulate visitor demand, and they are events with which the HTA wants to align its brand

In 2015, the HTA supported more than 21 programs through Signature Events Some of the programs include:

- · Kona Coffee Cultural Festival
- · Koloa Plantation Days
- · Maui Film Festival at Wailea
- Pan-Pacific Festival
- Honolulu Festival
- · Hawai'i Food and Wine Festival
- Hawai'i International Film Festival
- Diamond Head Classic
- Hyundai Tournament of Champions
- · Ironman World Championship
- · Lotte Championship
- Mitsubishi Electric Championship at Hualālai

- Hawai'i Sand Volleyball Festival 2015
- · Hawai'i Bowl
- · Sony Open in Hawai'i
- Xterra World Championship
- · Xterra Trail Run World Championship
- · Maui Jim Maui invitational
- Kaua'i Marathon
- HCRA State Championships (HCRA -Hawaiian Canoe Racing Association)
- · Lava Lava Festival 'Ohana Cup 2015



Major Festivals

The HTA's Major Festivals are a diverse line-up of events that help to showcase Hawai'i's people, place and culture These festivals give visitors and residents a chance to interact and experience the diverse make-up of ethnicities that coexist in the islands and the cuisine, music and traditions that make each one unique.

2015 Highlights:

- In 2015, the Pan Pacific Festival welcomed nearly 110,000 visitors and residents to its series of events, including its rekindled Bon Dance
- The Hawai'i Food and Wine Festival expanded its reach on Maui, in addition to holding events on O'ahu and Hawai'i Island
- During the Hawai'i International Film Festival in the Fall, the event hosted the Asia Pacific Entertainment Finance Forum (APEFF) where content creators and innovators collaborated with financiers and facilitators on potential projects

2016 Key Activities:

- The HTA will be adding POW! WOW! Hawai'i as a signature event in 2016. POW!
 WOW! Hawai'i is a week-long event in February highlighting the unique Kaka'ako urban district
- The Pan Pacific Festival will launch a new sports event, the Pan Pacific Hawaiian Tennis Festival
- Event organizers from the King Kamehameha Celebration Commission are meeting with the Pan Pacific Festival to discuss how both events can support one another

"Visitors to Hawai'i are increasingly interested in the authenticity of their experience. No longer satisfied with solely beautiful scenery and a cold drink, visitors want to explore the 'real' Hawai'i."

 Allan Farwell,
 Hyatt Regency Maui Resort and Spa, General Manager







Native Hawaiian Festivals

The HTA supports numerous Native Hawaiian Festivals through the Major Festivals and Product Development programs In an effort to support events that highlight Hawaii's indigenous culture, the HTA continues to be the main sponsor of 14 Native Hawaiian Festivals statewide

2015 Highlights:

- Major sponsor of the statewide Aloha Festivals and King Kamehameha Celebration
- Major sponsor of other major Hawaiian festivals including the Prince Kūhiō Celebration, Prince Lot Hula Festival and Merrie Monarch Festival

2016 Key Activities:

- Continue to support Native Hawaiian Festivals that perpetuate the Hawaiian culture in 2016
- Continue to assist the Native Hawaiian festivals in building capacity, providing for education on marketing events, planning and execution, as well as sponsorship development

"The HTA enables the Hawai'i Island Festival to share the aloha with visitors by teaching and sharing our rich host culture as well as create long lasting memories and desire for them to return to Hawai'i."

- Moani Akana, Aloha Festivals, Hawai'i Island, Program Director



Sports

Hawai'i continues to be a premier sports destination for both spectator and participatory sporting events thanks to Hawai'i's year-round warm climate The HTA continued to support a variety of sporting events that are popular amongst Hawai'i's major market areas, including football, golf, rugby, soccer and surfing

2015 Highlights:

- Partnered with Spike and Serve to support the Pac Rim Sand Volleyball Championships
- Supported the Fox Sports Weekend in December, which included basketball games played at Pearl Harbor and live broadcasts during NFL Sunday

2016 Key Activities:

- Hawai'i will host a preseason National Rugby League training camp and rugby game televised nationally in Australia
- The United States Tennis Association (USTA) will bring the Fed Cup to Hawai'i Island, featuring the U S and Poland













Greetings

The HTA partnered with the State Department of Transportation (DOT) to continue to support the greetings programs at the major airports Destination Hilo, Destination Kona Coast, the LahainaTown Action Committee and the Kaua'i Office of Economic Development coordinated greeting activities at the cruise ship piers The program helped to create a sense of place for the State's visitors The tone and mood set upon arrival and departure play an integral role in creating lasting memories, and is just one more way to engage visitors and highlight the unique culture and offerings of the islands

2015 Highlights:

- Support for the Harbor Greetings program was reinstated in Hilo, Kona, Lahaina and Nāwiliwili
- Continued the statewide Hawaiian music and hula at the airports to welcome home kama'āina and greet malahini

2016 Key Activities:

- Greetings will be updated and enhanced at Hilo, Kona, Lahaina and Nāwiliwili harbors
- Harbor greetings will be implemented at Kahului and Honolulu.
- Airport programs will be developed to build on the significant first and last experience for visitors and kama'āina







Brand Management

Overview

The purpose of the Brand Management area is to attract visitors to the Hawaiian Islands through destination branding and marketing support, as well as access and business development

Programs

Access

There are three (3) programs to further support and develop access to the state of Hawai'i Included are:

- Route Development Program
- Airline Development Program
- Cruise Development Program

· Major Market Management

The HTA has contracted eight (8) organizations to promote Hawai'i with the intent to add one more market, Southeast Asia, in 2016 Current coverage in the major market areas are:

- North America (US West,

US East & Canada)

- Japan

- China - Korea - Taiwan

- Oceania (Australia & New Zealand)
- Europe (Germany, UK, France,

Switzerland and Italy)

- Latin America (Argentina, Mexico & Brazil)

· Business Destination Management

The HTA has contracted two (2) organizations; one with the emphasis on generating and converting business from North America and the other to manage and market the Hawai'i Convention Center HTA's Major Market Area Contractors support this effort internationally

Brand Development Projects

Projects and/or programs to carry out the brand development of Hawai'i The majority of the projects and/or programs have a connection to the travel trade and visitor industry

• Website/Online Projects

The development and maintenance of the *gohawaii.com* websites and social media websites





Access

Access and the ability to travel to and from the Hawaiian Islands is an essential area for the HTA to ensure there is sufficient air and cruise capacity available to meet demand. Air seats are projected to reach an all-time high for 2015, with the State's air service network currently covering an unprecedented diversity of domestic and international overseas markets. The HTA also continues to look for ways to grow the State's cruise market, which contributes more than \$400 million in direct spending and supports 6,400 jobs.

2015 Highlights:

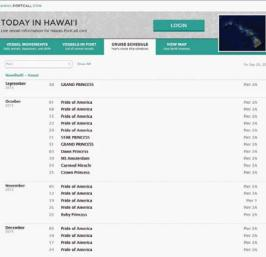
- Hawai'i is on track to end 2015 with a record 11.8 million scheduled air seats into the State with new airlines Virgin America and Jin Air beginning service at the end of 2015
- The HTA hosted the first Airline Summit with executives from 11 airlines meeting with Hawai'i officials to discuss routes, scheduling and more
- The launch of the cruise scheduling system, an electronic system to be used across all State ports to assist with the ability and accessibility for cruise lines to schedule arrivals in the State

2016 Key Activities:

- The HTA will work with contractors to maintain demand to sustain the record airlift to the State and continue to improve the cruise scheduling at all Hawai'i ports
- AirAsia X will begin service between Honolulu and Kuala Lumpur, Malaysia, a major Southeast Asian hub
- Initiate contract with a new cruise consultant to improve Hawai'i's positioning as a lucrative cruise destination

	Air Seats Outlook										
Market	2014 Total	2015 Projected	% Change								
Domestic	7,536,304	8,146,463	8 1%								
International	3,634,428	3,686,077	1 4%								
Total	11,170,732	11,832,540	5 9%								







Major Market Management

2015 is on track to be the fourth consecutive year of record-breaking growth in both arrivals and spending for the state's lead economic driver. In order to ensure the sustainability of Hawai'i's visitor industry, the HTA's global marketing contractors have been working hard to maintain the level of growth Hawai'i has experienced over the last few years

Currently, the HTA has representation by contractors in a total of eight (8) major marketing areas (MMA), including: Hawai'i Visitors and Convention Bureau (HVCB), North America; Hawai'i Tourism Japan (HTJ); Hawai'i Tourism Oceania (HTO), Australia and New Zealand; Hawai'i Tourism Korea (HTK); Hawai'i Tourism China (HTC); Hawai'i Tourism Taiwan (HTT); Hawai'i Tourism Europe (HTE), United Kingdom, Germany, Switzerland, France, and Italy; and Hawai'i Tourism Latin America (HTLA), Brazil, Mexico and Argentina

In 2015, the HTA issued requests for proposals (RFPs) for representation in the following MMAs: Oceania, Korea, China, Taiwan and Europe, emphasizing greater performance and accountability for the HTA's contractors

The HTA contractors are responsible for developing strategic plans and cooperative programs, including advertising, public relations, promotions, travel trade marketing, education and training, and stakeholder communications and relations



Visitor Statistics

Total**	2014 Total	% Change*	2015 Target	% Change*
Arrivals	8,308,114	1 6%	8,591,480	3 4%
Expend (\$ mil)***	\$14,821 0	2 8%	\$15,580 1	5 1%
U.S. West				
Arrivals	3,286,677	2 3%	3,345,000	1 8%
Expend (\$ mil)	\$4,992 2	3 9%	\$5,278 6	5 7%
U.S. East				
Arrivals	1,734,794	1 9%	1,754,200	1 1%
Expend (\$ mil)	\$3,736 0	5 4%	\$3,841 8	2 8%
Canada				
Arrivals	524,565	1 5%	562,640	7 3%
Expend (\$ mil)	\$1,076 9	-0 6%	\$1,170 9	8 7%
Japan				
Arrivals	1,511,699	-0 4%	1,568,830	3 8%
Expend (\$ mil)	\$2,396 6	-3 6%	\$2,513 0	4 9%
Other Asia				
Arrivals	368,502	10 0%	409,620	11 2%
Expend (\$ mil)	\$807 6	13 6%	\$901 0	11 6%
Oceania				
Arrivals	371,072	4 4%	401,300	8 1%
Expend (\$ mil)	\$895 8	2 1%	\$921 2	2 8%
Europe				
Arrivals	143,057	4 6%	153,130	7 0%
Expend (\$ mil)	\$342 2	6 4%	\$344 2	0 6%
Latin America				
Arrivals	30,095	-0 6%	35,000	16 3%
Expend (\$ mil)	\$94 6	27 6%	\$89 1	-5 8%

^{*} Year-over-year growth

^{**} Total arrivals and expenditures include air and cruise statistics. All others refer to air arrivals only.

^{***}Does not include supplemental business expenditures.

North America

North America is the largest market for visitors to the Hawaiian Islands with the U.S. and Canada making up 67 percent of arrivals to the state in 2014. Supported by increases in airlift from North America, arrivals from the region remained strong. The HTA continued to work with the Hawai'i Visitors and Convention Bureau (HVCB), its marketing contractor for North America, to reach aggressive targets set by the HTA to retain market share and support the air seat inventory from the region.

2015 Highlights:

- HVCB implemented a social media campaign utilizing #LetHawaiiHappen that
 achieved more than 163 million impressions across Instagram, Twitter and various
 video channels, such as YouTube and Vimeo, in the first half of the year
- Coordinated the one-hour long special, "The Trip 2015," with the Travel Channel highlighting the Hawaiian Islands as the featured destination, in which more than 600,000 viewers tuned in to its premiere
- Honored at the TravelAge West WAVE Awards for "Destination with the Highest Client Satisfaction USA" and "Tourism Board Providing the Best Travel Agent Support"

2016 Key Activities:

- Hawai'i Target Traveler (HTT) "Never-Beens" are the focus of HVCB's 2016 marketing efforts
- A new messaging element will be added to the successful #LetHawaiiHappen campaign
- Build upon a new concept introduced in the 2015-2016 Travel Trade Operative Media Marketing Program



"The HTA's support of Pleasant Holidays and our distribution channels allows for continued growth for Hawai'i's tourism industry. We have close to 500 employees, with more than 100 based in the Hawaiian Islands. Tourism is our business."

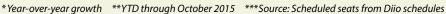
Jack Richards,
 Pleasant Holidays,
 President and CEO

Visitor Statistics

U.S. West	2014 Total	2015 Target	% Change*	2015 YTD**	% Change*
Arrivals	3,286,677	3,345,000	1 8%	2,911,283	7 2%
Expend (\$ mil)	\$4,992 2	\$5,278 6	5 7%	\$4,376 5	63%
PPPD Spending	\$160 7	\$163 7	1 9%	\$1626	1 1%
Air Seats***	6,681,786	7,218,375	8 0%	6,017,065	8 4%

U.S. East	2014 Total	2015 Target	% Change*	2015 YTD**	% Change*
Arrivals	1,734,794	1,754,200	1 1%	1,502,596	2 3%
Expend (\$ mil)	\$3,736 0	\$3,841 8	2 8%	\$3,082 6	-1 4%
PPPD Spending	\$206 7	\$207 5	0 4%	\$199 5	-2 9%
Air Seats***	854,518	928,088	8 6%	769,635	9 1%

	015 Target	% Change*	2015 YTD**	% Change*
24,565	562,640	7 3%	410,533	0 3%
1,076 9	\$1,170 9	8 7%	\$8628	1 4%
\$158 9	\$1617	1 8%	\$166 0	2 0%
99,960	460,410	15 1%	363,430	18 0%
	1,076 9 \$158 9	1,076 9 \$1,170 9 \$158 9 \$161 7	1,076 9 \$1,170 9 8 7% \$158 9 \$161 7 1 8%	1,076 9 \$1,170 9 8 7% \$862 8 \$158 9 \$161 7 1 8% \$166 0





Japan

Japan remains the largest international market for Hawai'i's visitor industry, making up 18 percent of total arrivals to the state in 2014 While arrivals remained steady through 2015, the strengthening U S dollar against the Japanese yen caused spending from the market to drop The HTA's marketing partner, Hawai'i Tourism Japan (HTJ), continues to work on creative and innovative ways to market the Hawaiian Islands to keep Hawai'i top-of-mind

2015 Highlights:

- Partnered with McDonald's Japan for a campaign featuring a Hawaiian specialty menu, contests and giveaways
- HTJ opened 10 satellite offices in five cities in partnership with various partners to reach consumers across Japan
- HTJ conducted its first stand alone Hawai'i Expo in July attracting more than 13,000 attendees and generating nearly \$1 million in ad value

2016 Key Activities:

- A promotion to attract families with popular anime character Youkai Watch will continue through 2016
- Additional focus on drawing visitors to the neighbor islands through partnerships with online influencers, bloggers and social media
- Promote Hawai'i in conjunction with a new Japanese law that mandates employees to take five days of vacation beginning in 2016

"Hawai'i's beauty, history, culture, natural bounty, climate and people of Hawai'i attract many visitors from around the world. We expect that the HTA's biggest mission is to build the Hawai'i brand, which is incredibly valuable for us in supporting Hawai'i."

- Tsukasa Harafuku, JTB Hawaii, President and CEO

		• -				-	- •			•
v.		•	\sim	14	•		•.			-
v	15		u	•	ъ.	ıa	u	•	u	ics

Japan	2014 Total	2015 Target	% Change*	2015 YTD**	% Change*
Arrivals	1,511,699	1,568,830	3 8%	1,252,309	-0 9%
Expend (\$ mil)	\$2,396 6	\$2,513 0	4 9%	\$1,798 1	-10 0%
PPPD Spending	\$273 4	\$276 3	1 0%	\$244 2	-10 3%
Air Seats***	2,015,905	1,949,648	-3 3%	1,637,321	-3 3%







Korea

The Korea market remained steady through most of 2015 As visitors from Korea are looking for more tailored vacations, the HTA's marketing contractor, Hawai'i Tourism Korea, has been working hard to find the best ways to target Korean travelers

The entry of Jin Air at the end of 2015 will help to attract a new market, primarily young families and young professionals with disposable incomes who may not have considered a Hawaiian vacation before

2015 Highlights:

- Popular Korean show "Oh! My Baby" filmed four episodes in the State reaching an audience of approximately 3 million viewers
- Promotions throughout Korea for the world premiere of "Jurassic World."
- Celebrity chef, Changwook Jung, was appointed as an ambassador to help promote and position the Hawaiian Islands

2016 Key Activities:

- Capitalize on the growing popularity of the edu-tourism market for Korean parents and students
- Focus on new growing niche markets for the meetings, conventions and incentives market
- Partner with other marketing contractors in Asia to draw a popular K-pop group to the State

"We can see growth of the younger generation and family travelers from Korea to Hawai'i. Honeymoon travel to Hawai'i is also increasing, as Hawai'i is gaining popularity and sometimes beating out Thailand, Bali and Maldives."

- Jungwu Park, Jin Air, Team Manager, Sales Planning and Team Support

	• -	_	1		
\/.	cito		+ - +		-
VI	sito		เสเ	1511	

Korea	2014 Total	2015 Target	% Change*	2015 YTD**	% Change*
Arrivals	178,090	190,000	6 7%	136,208	-7 5%
Expend (\$ mil)	\$3348	\$3597	7 4%	\$271 5	0 6%
PPPD Spending	\$271 4	\$268 6	-1 0%	\$286 34	7 6%
Air Seats***	334,360	294,824	-11 8%	247,859	-13 1%







China

Visitor arrivals and spending from the China market continues to grow, with spending outpacing arrivals Chinese visitors remain the highest per person per day spending of all visitors to Hawai'i The HTA's marketing contractor, Hawai'i Tourism China (HTC), with offices in Beijing, Shanghai, Guangzhou and Chengdou, focused its efforts on positioning Hawai'i as a desired stand-alone vacation destination The recent 10-year multi-entry U S visa policy is expected to help attract repeat visitors from China to the Hawaiian Islands

2015 Highlights:

- Launched a cultural alliance program with Global Home Shopping Channel (GHS) and CYTS to promote the Hawaiian Islands
- Partnered with airlines to jointly promote Hawai'i and help improve load factor, as both Air China and China Eastern Airlines added seasonal flights in summer months to meet increased demand
- Worked with the Meet Hawai'i team and the 'Elele Program to win the bid for the Asia Oceania Geosciences Society 2018 meeting (AOGS 2018)

2016 Key Activities:

- Implement creative direct consumer campaigns.
- · Increase online and social media presence in China.
- Attract more television and movie programs to feature the Hawaiian Islands.



"Kalākaua Avenue is one of the most successful retail destinations in the world, along with Fifth Avenue, Rodeo Drive, Michigan Avenue, Avenue Montaigne in Paris and the Ginza in Tokyo. Our location establishes a vital relationship with the domestic and international visitors, especially when considering their anticipation of world-class Hawaiian experience."

 Helene "Sam" Shenkus, Royal Hawaiian Center, Marketing Director

Visitor Statistics

China	2014 Total	2015 Target	% Change*	2015 YTD**	% Change*
Arrivals	160,077	180,740	12 9%	146,971	6 2%
Expend (\$ mil)	\$408 6	\$463 9	13 5%	\$355 0	2 3%
PPPD Spending	\$398 9	\$397 0	-0 5%	\$387 86	-1 2%
Air Seats***	138,489	150,390	8 6%	127,344	98%







Taiwan

Due to the depreciation of the Taiwanese dollar against the U S dollar and increased competition from short-haul destinations, there was a significant decline of visitors and spending in Hawai'i In an effort to draw visitors to the Hawaiian Islands, Hawai'i Tourism Taiwan (HTT), the HTA's marketing contractor for the region, is focusing on implementing creative consumer campaigns to bring exposure to the destination

2015 Highlights:

- Hawai'i Run attracted more than 5,300 runners and drew attention to the Hawaiian Islands
- A slogan campaign with celebrity ambassador Weber Yang was launched.
- Joint promotions with Shiseido and W Hotels generated more than \$400,000 in media value

2016 Key Activities:

- Direct consumer campaigns through creative efforts.
- Enhance social media platforms to increase online exposure for Hawai'i.
- Collaborate closely with airlines in order to increase seat capacity.

"Tourism allows us to share the story of the USS Missouri and her special place in history with visitors from around the world. We have a growing number of visitors come tour the Missouri from Taiwan, Korea, Japan, China, Australia and Europe in recent years. And we believe that the HTA's emphasis on growing these visitor markets is directly responsible."

Michael Carr,
 USS Missouri Memorial
 Association,
 President and CEO

Visitor Statistics

Taiwan	2014 Total	2015 Target	% Change*	2015 YTD**	% Change*
Arrivals	20,458	28,000	36 9%	14,229	-20 3%
Expend (\$ mil)	\$34 5	\$49 2	42 8%	\$26 50	-12 2%
PPPD Spending	\$203 7	\$214 00	5 0%	\$236 26	16 0%
Air Seats***	44,583	31,308	-29 8%	26,340	-32 6%







Oceania

The strengthening U S dollar started to have an impact on spending from the Oceania region, Australia and New Zealand, though arrivals from the market remained steady The HTA's marketing partner, Hawai'i Tourism Oceania (HTO) targets visitors through creative campaigns, training and media outreach

2015 Highlights:

- HTO launched an incentive for the Agents of Aloha FAM, which was promoted in both Australian and New Zealand trade publications reaching more than 4,000 travel agents
- Australia's most popular show, "Sunrise," broadcasted live for a week and had more than 3 million views from Australia
- Air New Zealand partnered with HTO in an effort to promote Hawai'i, which resulted in an increase of 231 percent of passengers booked on flights to the islands

2016 Key Activities:

- Introduce a number of new digital marketing activities in the market.
- Increase consumer branding and promotional activities.
- · Expand partnerships with the travel trade industry.



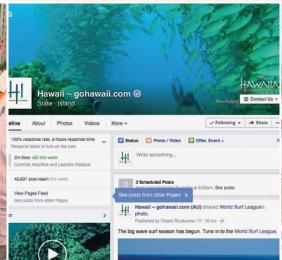
"Even with the recent exchange rate declines, the future of tourism from Oceania to Hawai'i is bright. Airline competition and decreased fuel costs have contributed to create extremely competitive airfares from four key regional gateways. Hawai'i is now being seen by more of our Oceania visitors as a regular 'repeat destination' with a neighbor island stay providing something new and fresh."

Darragh Walshe,
 Hawai'i Tourism Oceania,
 New Zealand Manager

Visitor Statistics

Oceania	2014 Total	2015 Target	% Change*	2015 YTD**	% Change*
Arrivals	371,072	401,300	8 1%	337,816	9 2%
Expend (\$ mil)	\$895 8	\$921 2	2 8%	\$802 03	9 9%
PPPD Spending	\$259 4	\$246 3	-5 1%	\$249 59	-3 1%
Air Seats***	432,280	503,300	16 4%	417,855	18 0%







Europe

While the distance to travel to the Hawaiian Islands remains a challenge in attracting more visitors from Europe, when they come to Hawai'i, they tend to stay longer than other visitors The HTA's marketing contractor, Hawai'i Tourism Europe (HTE) targets visitors from the countries of the United Kingdom and Germany, the two top source markets in the European Major Market Area (U K, Germany, France, Italy and Switzerland)

2015 Highlights:

- HTE initiated, organized and realized four trade FAM trips and two press trips to the Hawaiian Islands to provide greater exposure and understanding of the destination
- In partnership with Universal Studios, Delta Air Lines and Kiss Radio, HTE ran a promotion for a trip to Hawai'i in conjunction with the release of "Jurassic World"
- Partnered with major tour groups and publications throughout Europe to drive interest in the Hawaiian Islands

2016 Key Activities:

- Full destination representation in the Europe Major Market area beyond the current general sales agent
- · Increase consumer branding and promotional activities.
- Expand partnerships with the travel trade in Europe.



"We are looking forward to the future and growing our strong partnership with the HTA to help expose Hawai'i to the U.K. market."

Charlie Adams,
 USA West Regions,
 Destination Manager

Visitor Statistics					
Europe	2014 Total	2015 Target	% Change*	2015 YTD**	% Change*
Arrivals	143,057	153,130	7 0%	121,790	-0 9%
Expend (\$ mil)	\$342 2	\$344 2	0 6%	\$283 68	-1 8%
PPPD Spending	\$181 9	\$172 2	-5 3%	\$179 36	-1 4%

*Year-over-year growth **YTD through October 2015







Latin America

The major market area of Latin America, which includes Brazil, Argentina and Mexico, continues to be a developing market for Hawai'i In 2014, the Hawaiian Islands welcomed more than 30,000 visitors and spending increased 27 6 percent over the previous year Hawai'i Tourism Latin America (HTLA) currently has offices in Brazil and Argentina and is working closely with the travel trade and media to build brand awareness of Hawai'i and implement activities to reach consumers

2015 Highlights:

- · Developed promotional opportunities with American Airlines to incentivize bookings with tour operators
- Launched a marketing campaign with wholesalers that included radio advertising, street ads, social media, brochures, mailing and newsletters
- Partnered with the popular Havaianas footwear company and a national radio station in Argentina to promote Hawai'i

2016 Key Activities:

- Implement direct consumer branding programs via co-op campaigns with key tour operators and travel trade familiarization trips
- Increase production of the Hawai'i travel planner to provide additional sales materials for travel agencies and tour operators in the three markets
- · Increase social media efforts in the Latin America market.

BAJO EL AGUA



"Hawai'i fulfills the desire of Brazilian travelers with the aloha spirit of the people. It is a destination to be discovered as a life changing experience, as visitors will see Hawai'i beyond the beaches and surf."

- Leo Melro. Hawai'i Tourism Latin America, **Brazil Office Director**

Visitor Statistics

Latin America	2014 Total	2015 Target	% Change*	2015 YTD**	% Change*
Arrivals	30,095	35,000	16 3%	22,828	-6 9%
Expend (\$ mil)	\$94 6	\$89 1	-5 8%	\$60 39	-17 0%
PPPD Spending	\$270 1	\$212 20	-21 4%	\$234 45	-13 2%

*Year-over-year growth **YTD through October 2015



Ganate un viaje a Hawái, para vos y un acompañante. Además llevate un kit de productos exclusivo de Havaianas









Business Destination Management

Meet Hawai'i

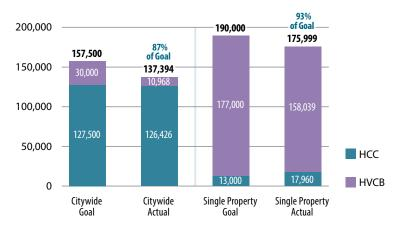
Meet Hawai'i is a collaborative effort between the sales teams of all the HTA's major markets and the Hawai'i Convention Center Meet Hawai'i strives to demonstrate Hawai'i as a premier business destination Positioned in the epicenter of the Asia-Pacific region, Meet Hawai'i shortens the distance between Hawai'i's

neighbors in the East and West

Hawai'i Convention Center

Located at the entrance of Waikīkī, the Hawai'i Convention Center is an award winning facility that has 47 meeting rooms The Hawai'i Convention Center is managed by AEG Facilities, one of the world's leading venue management organizations

















Event Name	Start	End	Delegate	Tax Revenue
Eventivaine	Start	End	Delegate	Statewide
Honolulu Festival 2015	3/6/15	3/8/15	5,500	2,519,074
Honolulu 2015	3/19/15	3/21/15	600	274,808
International Group 2015	4/14/15	4/14/15	1,000	458,013
Corporate Group 2015	4/26/15	4/30/15	1,000	458,013
Shinnyo-en Hawaii 2015	5/24/15	5/24/15	2,000	916,027
Honolulu Ekiden & Music Festival 2015	5/30/15	5/30/15	1,000	458,013
Corporate Group 2015	6/2/15	6/5/15	1,000	458,013
21st Annual Meeting of the Organization for Human Brain Mapping	6/13/15	6/19/15	2,500	1,145,033
LCI 2015 Annual Convention	6/26/15	6/30/15	18,000	8,244,241
International Group 2015	7/4/15	7/8/15	1,500	687,020
2015 IAU General Assembly	8/2/15	8/14/15	4,000	3,211,068
2015 IAU Student Block - in conjunction with IAU General Assembly	8/2/15	8/14/15	200	91,603
International Group 2015	8/8/15	8/11/15	4,500	2,061,060
Asia Pacific Clean Energy Summit & Expo 2015	8/23/15	8/26/15	1,200	549,616
World Molecular Imaging Congress	9/7/15	9/12/15	2,500	1,145,033
Corporate Group 2015	9/24/15	10/1/15	3,200	1,465,643
International Group 2015	10/10/15	10/11/15	2,380	1,090,072
GEC/ICRP-9 Conference	10/11/15	10/16/15	350	160,305
ACG 2015 Annual Scientific Meeting & Postgraduate Course	10/15/15	10/22/15	3,800	1,740,451
AANEM 2015 Annual Meeting	10/25/15	11/1/15	1,200	549,616
IFEBP 2015 Convention	11/7/15	11/11/15	12,500	5,725,167
Anime Matsuri Hawaii 2015	11/27/15	11/29/15	5,000	2,290,067
International Group 2015	12/1/15	12/5/15	2,200	1,007,629
2015 International Chemical Congress of Pacific Basin Societies	12/15/15	12/21/15	11,620	5,322,116
Total Definite Bookings for 2015:		23	88,750	42,027,702
2016 BMT Tandem Meetings	2/15/16	2/23/16	4,500	2,061,060
Honolulu 2016	3/3/16	3/5/16	600	274,808
International Church of the Foursquare Gospel Annual General Convention	5/28/16	6/2/16	5,000	2,290,067
2016 Aloha Volleyball Tournament	6/16/16	6/16/16	1,700	778,623
International Coral Reef Symposium 2016	6/18/16	6/25/16	2,000	916,027
2016 IUCN World Conservation Congress	9/1/16	9/12/16	8,000	3,664,107
2016 CPCU Society Annual Meeting & Seminars	9/17/16	9/20/16	4,700	2,152,663
PRiME 2016	10/9/16	10/14/16	3,000	1,374,040
Total Definite Bookings for 2016:		8	29,500	13,511,395







Brand Development

Brand development projects aim to provide support tools for Hawai'i's visitor industry to better promote and understand the destination. The majority of the projects and/or programs have a connection to the travel trade and visitor industry, and provide support and/or resources for the global marketing partners.

2015 Highlights:

- The HTA attended the U.S. Travel Association's 2015 IPW in Orlando with HTE, HTLA, HTO, HTK and the island visitor bureaus conducting meetings with 144 tour operators from around the world
- The successful Mahalo Month for Travel Professionals program took place again this year with over 100 offers from Hawai'i's visitor industry, and attracting those that promote the Hawaiian Islands to experience the destination first hand
- Meetings with key industry stakeholders in March and May to engage greater dialogue and participation between the HTA's global marketing partners and industry partners

2016 Key Activities:

- Implement a new program for post-arrival marketing in the beginning of 2016.
- Launch of edu-tourism informational sheet that will help to develop and support content based on education programs for international destinations and grow this niche market for Hawai'i



"Tourism is a wonderful thing for a museum. Every day we have new people at our door who are excited about and entranced with the history and culture, while expanding their knowledge, and building their respect for Hawai'i, its history, people and culture."

Theo Morrison,
 Lahaina Restoration
 Foundation,
 Executive Director







Tourism Conference

Held annually at the Hawai'i Convention Center, the HTA's 2015 Hawai'i Tourism Conference took place on Aug 27 and 28 The Conference is the premier educational and networking event for Hawai'i's visitor industry and stakeholders Attendees heard from local, national and international experts on a range of issues facing Hawai'i's visitor industry

2015 Highlights:

- A record 1,100 people attended the conference to learn about a variety of topics including airlift, accommodations and more
- The 2015 Tourism Legacy Awards honored the unique traditions of paniolo, Hawaiian cowboys
- Welcomed more than 200 students from high schools and colleges statewide to participate
- Held the first-ever Airline Summit with network and route planners from national and international markets

2016 Key Activities:

- Develop the Hawai'i Tourism Conference into a city-wide event with increased attendance from neighbor island, national and international attendees
- Create additional events surrounding the Hawai'i Tourism Conference.
- Enhance the conference program to include more engaging sessions, including tracks and workshops



"The future of tourism and travel is in technology and creating personalized experiences for travelers.
Today's travelers are looking for authentic, personalized experiences. They want to feel part of the local culture, landscape and neighborhood. If you can incorporate a sense of authenticity into your tourism experience, travelers will take notice."

Alejandro Moxey,
 Expedia,
 Director Market
 Management, Hawai'i







Online/Website Projects

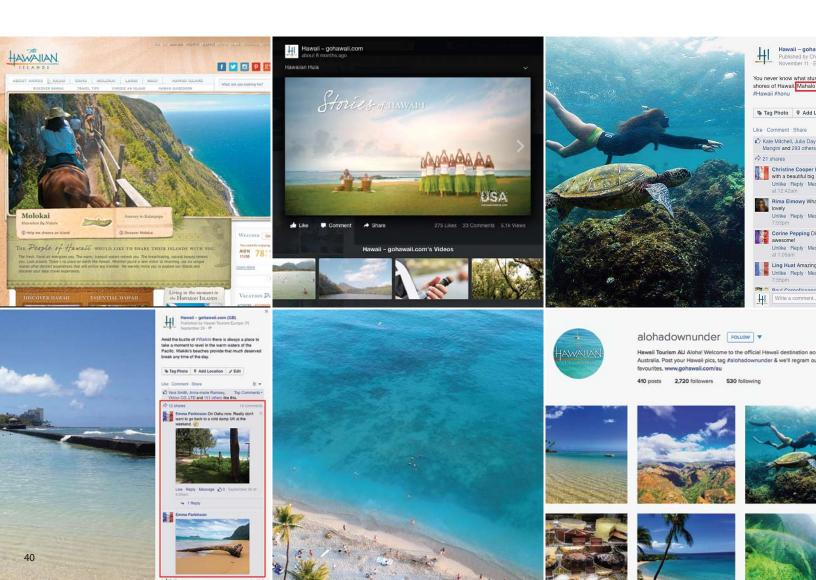
The HTA works with its marketing contractors to manage and maintain all of the websites used to promote the Hawaiian Islands, including the *GoHawaii.com* leisure and travel trade websites, *MeetHawaii.com* and the *HawaiiTourismAuthority.org* websites To ensure a unified message and marketing strategy, the HTA also works with its global partners on marketing and social media services

2015 Highlights:

- Increased the use of social media for the HTA's marketing contractors.
- Successfully executed the Stories of Hawai'i online campaign in Japan, China, Korea, Taiwan and Oceania

2016 Key Activities:

- Refresh and improve the HTA website, as well as the GoHawaii.com websites
- Explore the use of other technologies and social media outlets.



Communications

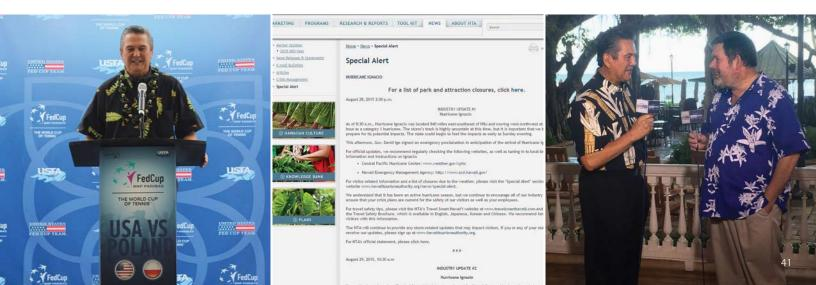
The HTA's communications program aims to increase awareness and understanding of Hawai'i's tourism economy and the role of the HTA as the state's lead tourism agency This includes global marketing, community and visitor industry engagement, media relations, crisis communications, issues mitigation, legislative oversight and distribution of relevant information affecting Hawai'i's visitor industry

2015 Highlights

- Increased communications and outreach for the 2015 Hawai'i Tourism Conference to reach a record 1,100 attendees
- Provided timely and pertinent industry updates for six natural disasters, including five hurricane and tropical storms and one tsunami warning
- Produced the second series of HTA Quarterly Industry Update Videos, which include in-market video updates from each of the HTA's global marketing contractors
- Facilitated 377 international media requests through the HTA's international news bureau

2016 Key Activities:

- · Increase communication with all stakeholders.
- Look for opportunities for the HTA's new leadership to engage with the visitor industry and community
- Ensure transparency of all of the HTA's programs.



Tourism Research

Tourism Research makes information on Hawai'i's visitor industry available to educate and empower stakeholders and facilitate data driven decision making Tourism research responsibilities include reporting on visitor characteristics, expenditures, strategic plan, program evaluation, in-market studies and competitive destination research projects

2015 Highlights:

- Consistently published the Monthly Visitor Statistics Report (12), Airline Seat Outlook Report (12), 2014 Annual Visitor Research Report and 2014 Visitor Plant Inventory
- Issued a detailed report on the Individually Advertised Units in Hawai'i Study (Vacation Rentals) based on 2013 and 2014 data periods
- Issued the findings of the 2014 Resident Sentiment Study.
- Completed the Hawai'i Tourism Authority Strategic Plan.

2016 Key Activities:

- Complete a holistic impact study on 12 major festivals or events resulting in a full range of impacts comparable to the 2014 Pro Bowl study
- The most common research tables will be automatically generated through an online data warehouse
- Implement a business opinion study to keep a pulse on the visitor industry's sentiment and tourism issues in Hawai'i
- Complete work with the HTA's brand managers to develop measurements and key performance indicators for all brand marketing and brand experience programs

"The HTA's statistics help us to identify high-performing target markets on the West Coast and internationally. We are able to create print and digital Hawai'i editorial sections in each market, with the support of Hawai'is hotels, to encourage travel to Hawai'i."

- Debbie Joseph Anderson, Destination Marketing Hawaii, President

HTA Research Publications

Available online at hawaiitourismauthority.org/research

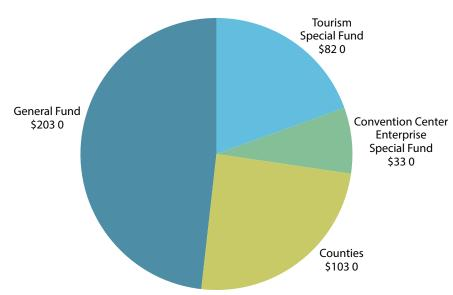
Publication	Frequency/Distribution
Daily Passenger Counts	Daily
Monthly Visitor Statistics Highlights and News Release	Monthly, fourth week of the month
Island Highlights, Arrivals by U.S. Regions, Visitor Expenditures (by Category)	Monthly, fourth week of the month
Visitor Arrivals by Country	Monthly, fourth week of the month
MMA Highlights and Fact Sheets	Monthly, fourth week of the month
Airline Seat Capacity Outlook (three-month forecast of non-stop scheduled flights to Hawai'i)	Monthly, end of the month
Online Media Sentiment Report	Monthly (Discontinued as of May 2015)
Annual Visitor Research Report	Annually, July
Visitor Satisfaction and Activities	Quarterly (brief monitoring report) & Annual (full report), third quarter
Marketing Effectiveness Report	Bi-Annually
Visitor Plant Inventory	Annually, December

Transient Accommodations Tax (TAT) Collections

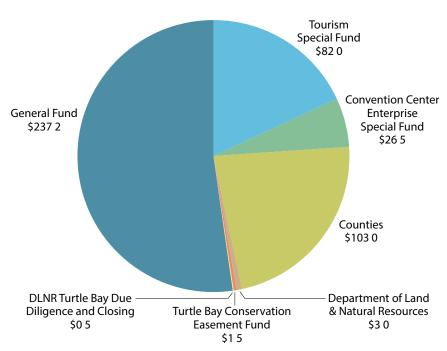
TAT collected benefits the State as a whole, and ultimately benefits the individual counties and Hawai'i's residents Importantly, this revenue finds its way into the local community on each island to support schools, police, infrastructure and parks, and contributes to an improved quality of life for Hawai'i residents. In FY 2015, the State collected a total of \$420 9 million in TAT, which was a 6 5 percent increase from FY 2014 when the total collection was \$395 2 million In FY 2015, the State's General Fund collected \$202 9M in TAT

The annual allocation of TAT to the Tourism Special **Fund and Convention** Center Enterprise Special Fund is \$82 million and \$33 million, respectively Beginning July 1, 2015, the allocation of TAT to the Convention Center **Enterprise Special** Fund is \$26 5 million Additionally, \$103 million of TAT is allocated to the counties and \$3 5 million is allocated to the State Department of Land and Natural Resources (DLNR), including \$500K for due diligence and closing costs related to the Turtle Bay conservation easement purchase, and \$15 million is allocated to the Turtle Bay **Conservation Easement** Special Fund

TAT Distribution FY 2015 (\$ mil)



TAT Distribution FY 2016 (\$ mil)



O'ahu

For most of 2015, arrivals and spending to the island of Oʻahu remained steady With the highest population, most availability of hotels and air seats, Oʻahu remains the top island to visit based on spending and arrivals

The HTA continued its partnership with the City and County of Honolulu and the Hawai'i Community Foundation to support 27 County Product Enrichment Programs, 13 Natural Resources Community-Based Programs, 15 Kūkulu Ola: Living Hawaiian Culture Programs and 11 Signature Events

Visitor Statistics

Oʻahu	2014 YTD*	2015 YTD*	% Change
Expend (\$ mil)	\$6,072 2	\$5,972 4	-1 6%
Arrivals	4,321,418	4,427,960	2 5%
PPPD Spending	\$208 3	\$1981	-4 9%

Source: Hawai'i Tourism Authority *YTD actuals through October.

Air Seats

Honolulu	2014 YTD*	2015 YTD*	% Change
Domestic	3,726,200	3,893,683	4 5%
International	2,852,094	2,872,967	0 7%
Total Seats	6,578,294	6,766,650	2 9%

Source: Diio schedules *YTD actuals through October.

Transient Accommodations Tax (TAT) to City & County of Honolulu

Oʻahu	FY 2014	FY 2015
TAT (\$ mil)	\$41 0	\$45 4

Note: City & County of Honolulu receives 44.1% of the TAT revenues distributed to the counties.

		2014	2015	
HTA Programs	No. of Programs	Amount	No. of Programs	Amount
County Product Enrichment*	26	\$325,000	27	\$325,000
Kūkulu Ola: Hawaiian Culture Community	9	\$268,000	14	\$460,525
Major Festivals	4	\$666,000	4	\$701,000
Native Hawaiian Festivals	4	\$330,000	4	\$450,000
Natural Resources Community-Based	8	\$291,612	13	\$385,266
Safety & Security	1	\$272,000	1	\$272,000
Sporting Events	10	\$5,335,000	7	\$1,435,000
Career Development**	0	-	0	-
Oʻahu Visitors Bureau***		\$3,245,269		\$3,279,269
Total HTA Program Funding	9	\$10,732,881		\$7,308,060

^{*}The County Product Enrichment Program (CPEP) FY 13 and FY 2014 budget is \$400,000 each year of which no more than \$75,000 can be used for administrative purposes.





^{**}In 2015, the HTA funded 2 statewide Career Development programs at \$100,000 (\$50,000 DOE CTE and \$50,000 LEI).

^{***}HTA provides funding for the Hawai'i Visitors and Convention Bureau and each of the island chapter bureaus for their respective work in promoting the State and the individual islands to the global marketplace.

Maui County

Growth on Maui in spending and arrivals remained strong through most of 2015 While Moloka'i arrivals were stable, spending steadily increased And with the renovations of two major properties on Lāna'i, spending on the island declined, though arrivals were steady Overall, tourism in Maui County remained strong through 2015

In 2015, the HTA supported various events in Maui County in partnership with the County of Maui and the Hawai'i Community Foundation, including 23 County Product Enrichment Programs, 10 Natural Resources Community-Based Programs, 6 Kūkulu Ola: Living Hawaiian Culture Programs and 4 Signature Events

Visitor Statistics

Maui County	2014 YTD*	2015 YTD*	% Change		
Expend (\$ mil)	\$3,417 4	\$3,595 5	5 2%		
Arrivals	2,026,349	2,134,121	5 3%		
PPPD Spending	\$205 3	\$206 7	0 7%		
Source: Hawai'i Tourism Authority *YTD actuals through October.					

Air Seats

Kahului	2014 YTD*	2015 YTD*	% Change
Domestic	1,477,455	1,720,096	16 4%
International	136,961	156,390	14 2%
Total Seats	1,614,416	1,876,486	16 2%
Source: Diio schedules	*YTD actuals through October.		

Transient Accommodations Tax (TAT) to Maui County

Maui County	FY 2014	FY 2015
TAT (\$ mil)	\$21 2	\$23 4

Note: Maui County receives 22.8% of the TAT revenues distributed to the counties.

		2014	2	2015
HTA Programs	No. of Programs	Amount	No. of Programs	Amount
County Product Enrichment*	23	\$345,000	23	\$322,000
Kūkulu Ola: Hawaiian Culture Community	0	-	6	\$155,543
Major Festivals	1	\$105,000	1	\$105,000
Native Hawaiian Festivals	2	\$60,000	2	\$60,000
Natural Resources Community-Based	4	\$90,700	11	\$368,873
Safety & Security	1	\$46,000	1	\$46,000
Sporting Events	3	\$565,000	3	\$565,000
Career Development**	0	-	0	-
Maui Visitors & Convention Bureau***		\$2,882,071		\$2,877,071
Moloka'i Visitors Association***		\$244,741		\$244,741
Destination Lāna'i***		\$143,000		\$143,000
Total HTA Program Funding	9	\$4,481,512		\$4,887,228

^{*}The County Product Enrichment Program (CPEP) FY 2014 and FY 2015 budget is \$400,000 each year of which no more than \$75,000 can be used for administrative purposes. In FY 2014, there were rollover funds from FY 2013.





^{**}In 2015, the HTA funded 2 statewide Career Development programs at \$100,000 (\$50,000 DOE CTE and \$50,000 LEI).

^{***}HTA provides funding for the Hawai'i Visitors and Convention Bureau and each of the island chapter bureaus for their respective work in promoting the State and the individual islands to the global marketplace.

Kaua'i

Despite being the smallest of the four larger Hawaiian Islands, spending on Kaua'i increased significantly through most of 2015 With its remote feel and slower pace, Kaua'i continued to draw visitors to experience its unique peaceful setting.

The HTA supported 24 County Product Enrichment Programs, 3 Natural Resources Community-Based Programs, 4 Kūkulu Ola: Living Hawaiian Culture Programs and 1 Signature Event in partnership with the County of Kaua'i and the Hawai'i Community Foundation

Visitor Statistics

Kaua'i	2014 YTD*	2015 YTD*	% Change
Expend (\$ mil)	\$1,163 4	\$1,338 2	15 0%
Arrivals	934,073	979,574	4 9%
PPPD Spending	\$162 2	\$1804	11 2%

Source: Hawai'i Tourism Authority *YTD actuals through October.

Air Seats

Līhu'e	2014 YTD*	2015 YTD*	% Change
Domestic	519,747	539,849	3 9%
International	24,708	25,698	4 0%
Total Seats	544,455	565,547	3 9%

Source: Diio schedules *YTD actuals through October.

Transient Accommodations Tax (TAT) to Kaua'i County

Kauaʻi	FY 2014	FY 2015
TAT (\$ mil)	\$13 5	\$149

Note: Kaua'i County receives 14.5% of the TAT revenues distributed to the counties.

	2014		2015	
HTA Programs	No. of Programs	Amount	No. of Programs	Amount
County Product Enrichment*	24	\$350,000	24	\$335,500
Kūkulu Ola: Hawaiian Culture Community	2	\$79,000	4	\$141,322
Major Festivals	1	\$63,500	1	\$63,500
Native Hawaiian Festivals	1	\$20,000	2	\$30,000
Natural Resources Community-Based	5	\$169,372	3	\$80,000
Safety & Security	1	\$53,000	1	\$53,000
Sporting Events	1	\$25,000	1	\$30,000
Career Development**	0	-	0	-
Kaua'i Visitors Bureau***		\$2,285,893		\$2,280,893
Total HTA Program Funding	9	\$3,045,765		\$2,922,393

^{*}The County Product Enrichment Program (CPEP) FY 2014 and FY 2015 budget is \$400,000 each year of which no more than \$75,000 can be used for administrative purposes.





^{**}In 2015, the HTA funded 2 statewide Career Development programs at \$100,000 (\$50,000 DOE CTE and \$50,000 LEI).

^{***}HTA provides funding for the Hawai'i Visitors and Convention Bureau and each of the island chapter bureaus for their respective work in promoting the State and the individual islands to the global marketplace.

Hawai'i Island

The largest of all of the Hawaiian Islands and home to the active Kīlauea Volcano, Hawai'i Island continued to be a popular destination with arrivals increasing steadily

in 2015 Supported by the growth in arrivals, spending also remained steady

To provide visitors with authentic experiences, the HTA partnered with Hawai'i County and the Hawai'i Community Foundation to support 15 County Product Enrichment Programs, 5 Natural Resources Community-Based Programs, 8 Kūkulu Ola: Living Hawaiian Culture Programs and 5 Signature Events in 2015

Visitor Statistics

Hawai'i Island	2014 YTD*	2015 YTD*	% Change
Expend (\$ mil)	\$1,540 1	\$1,5540	0 9%
Arrivals	1,202,126	1,253,142	4 2%
PPPD Spending	\$172 0	\$166 5	-3 2%
Source: Hawaiʻi Tourism Autl	hority *YTD actuals through	n October.	

Air Seats

Kona	2014 YTD*	2015 YTD*	% Change
Domestic	539,221	643,454	19 3%
International	28,469	29,205	2 6%
Total Seats	567,690	672,659	18 5%
Hilo	2014 YTD*	2015 YTD*	% Change

Hilo	2014 YTD*	2015 YTD*	% Change
Domestic	38,664	36,814	-4 8%
International	0	0	NA
Total Seats	38,664	36,814	-4 8%

Source: Diio schedules *YTD actuals through October.

Transient Accommodations Tax (TAT) to County of Hawai'i

Hawai'i Island	FY 2014	FY 2015
TAT (\$ mil)	\$173	\$192

Note: County of Hawai'i receives 18.6% of the TAT revenues distributed to the counties.

	2014		2015	
HTA Programs	No. of Programs	Amount	No. of Programs	Amount
County Product Enrichment*	18	\$345,000	15	\$322,000
Kūkulu Ola: Hawaiian Culture Community	1	\$25,000	9	\$214,200
Major Festivals	1	\$75,000	1	\$63,500
Native Hawaiian Festivals	4	\$125,000	4	\$107,500
Natural Resources Community-Based	5	\$185,258	5	\$166,000
Safety & Security	1	\$120,500	1	\$120,500
Sporting Events	2	\$380,000	3	\$480,000
Career Development**	0	-	0	-
Big Island Visitors Bureau***		\$2,236,356		\$2,231,356
Total HTA Program Funding	9	\$3,492,114		\$3,705,056

^{*}The County Product Enrichment Program (CPEP) FY 2015 and FY 2014 budgets are \$400,000 each year of which no more than \$75,000 can be used for administrative purposes. In FY 2014, there was a rollover from 2013.





^{**}In 2015, the HTA funded 2 statewide Career Development programs at \$100,000 (\$50,000 DOE CTE and \$50,000 LEI).

^{***}HTA provides funding for the Hawai'i Visitors and Convention Bureau and each of the island chapter bureaus for their respective work in promoting the State and the individual islands to the global marketplace.

2015 Living Hawaiian Culture Program (LHCP): Kūkulu Ola

O'AHU

40th Annual Queen Lili'uokalani Keiki Hula Competition

E Mau Hawai'iloa

Family Ingredients Mālama-themed TV programming

Hawaiian Master Musician Outreach Program in Waimānalo

Hawai'i Theatre Center's 2015 Hāna Hou! Season

Hoʻolaupaʻi Aloha

Ka'lke Nohona – Understanding Cultural Practices

Kauhale o Waimea A Cultural Learning Experience in an Historic Ahupua'a

Kuamo'o Battlefield and Burial Grounds Kūkuluhou

Kumu Kahua Theatre 44th Season E Komo Mai!

Mau Waiwai Makamae: Strengthening our Museums, Protecting our Treasures

MaMo: Maoli Arts Month, a celebration of Native Hawaiian art & cultural practices

Mele Murals

Mele Wai Pana

MAU

Ho'omau I Ka Hale Kahiko: Training A New Generation of Master Hale Builders

Kapahu Living Farm

Master of Hawaiian Music One-hour Film Episode and Educational Website

Moonlight Mele

Promoting Visitor and Community Connection to Traditional Hawaiian Crops Moloka'i Mo'olelo Project

KAUA'I

Hawaiian Treasures Heritage Center Ka Māla Project

Nāmāhoe Kaua'i Project: Voyaging from the Past into the Future

Project KU'U KULAIWI

HAWAI'I ISLAND

Hānau Ke Ali'i Kamehameha

Iole Tour

Ka Pilina Poina 'Ole "Connections Not Forgotten"

Kūkulu Ola Hawaiian Film Series

Konea 'O Kukui Gardens

Nā Hulu Kūpuna Concert – Echoes of our Island Home

Preserving and Restoring Indigenous Hawaiian Culture through Education and Land Stewardship

The Malolo Project

NATIVE HAWAIIAN FESTIVALS PROGRAM

Prince Kūhiō Celebration

Merrie Monarch Festival

King Kamehameha Celebration (Statewide)

Prince Lot Hula Festival

Aloha Festivals (Statewide)

(Kaua'i - Aloha Kauai Festival)

(Maui – Festivals of Aloha, Maui Nui Style) (Big Island – Festivals: 30 days of Aloha)

Natural Resources

O'AHU

Accelerating Site Restoration at Communitybased Stewardship Areas trough Mobile Workdays

Achieving Certified Sustainable Tourism & Supporting the IUCN World Conservation Congress in Hawai'i

Ahihi-Kīna'u Natural Area Reserve Information, Education, and Volunteer Program

Engaging Residents and Visitors in Stewardship of the Pūpūkea MLCD

"Getting to Know the Ko'olaus" Community Conservation Project

He'eia Stream Riparian Restoration Honolulu Re-useable Bottling Project

Increasing Responsible Use of Hawai'i's Marine Resources through the Makai Watch Program

Invasive Species Control on Oʻahu Mālama Na Honu Volunteer Support Project #2

Oʻahu Ahupuaʻa Boundary Marker Project Wai Momona

Whale and Dolphin Stranding Response

MAUI

Advancing Reef Sustainability in the West Maui Accommodations Sector

East Maui Watershed Partnership – H R Pu'u Pahu Reserve, Protection & View-corridor Enhancement

Hoʻokuleana: Hoʻokipa's Honu

Mālama Ke Kai

Protecting Maui's Wahi Pana: Volunteerbased Restoration of Ethno Botanically Important Auwahi Forest

Seed Storage of and Increased Community Access to Rare Native Hawaiian Coastal Plants

The Nose Knows: Detector Dogs for Little Fire Ants

GPS Web-Enabled App Project for Storied Places of Lāna'i

Promoting Education and Protection of Lāna'i's Natural Resources at the Lāna'i Animal Rescue Center

Habitat Improvements for Laysan Albatross at the Mokio Preserve, Moloka'i, Hawai'i

KAUAI

Improvements to Visitor Amenities at Makauwahi Cave Reserve

Kōkua Kōke'e 2015

Volun-Tourism to Preserve Kaua'i's Native Ecosystems

HAWAI'I ISLAND

Controlling little fire ants at County of Hawai'i park sites frequented by visitors

Hoʻola Hou! Working Together to Reforest Waikoloa

Koai'a Corridor Enhancement Project

Preventing the Extinction of Gouania Vitifolia in the Wai'anae Mountains, O'ahu

The Alahula 'Āina Moon (Pathways to Abundance) Initiative

STATEWIDE

Improving the Visitor Experience in the Native Forest at Waikamoi, Maui

OTHER HAWAIIAN CULTURE PROJECTS

Hōkūle'a World Wide Voyage Center for Hawaiian Music and Dance

Kāhea Program – Statewide Airport Greetings Program

Native Hawaiian Hospitality Association

Natural Resources Advisory Group

Mark Fox

The Nature Conservancy of Hawai'i Annette Ka'ohelaui'i, Hawai'i Ecotourism Association

Vincent Shigekuni, PBR Hawai'i

T 'Aulani Wilhelm, Papahānaumokuākea Marine National Monument

Hawaiian Cultural Program Advisory Council

Nā'ālehu Anthony, Paliku Documentary Films

Kainoa Daines, Oʻahu Visitors Bureau

Leona Mapuana Kalima, Hawaiian Cultural Consultant

Cheryl L Ka'uhane-Lupenui, Board of Education

Debbie Nākanelua-Richards, Hawaiian Airlines

County Product Enrichment Program

O'AHU

Reebok Spartan Race Hawai'i Trifecta Weekend 2015

Kānaka Ikaika Racing Association 2015 Ocean Paddle Series

65th Narcissus Festival

2015 Hawai'i Night in Chinatown Festival and Parade

Sharing the Plantation Experience Chinese New Year Festival 2015

Hapa Haole Hula Festival & Competition

30th Annual Duke Kahanamoku Beach Challenge

34th Annual Hawaiian Scottish Festival & Highland Games

Lei Day Celebration

13th Annual Waikīkī Spam Jam

Hawai'i Book and Music Festival

We Are Samoa Festival (WAS)

23rd Annual Filipino Fiesta and Parade

26th Annual Honolulu Rainbow Film Festival

14th Annual Korean Festival

2015 Hawai'i State Farm Fair

Asia Pacific Dance Festival

45th Annual 'Ukulele Festival

2015 Hawai'i Dragon Boat Festival Competition

Moloka'i 2 O'ahu Paddleboard World Championships

33rd Annual Hawaiian Slack Key Guitar Festival

Duke's OceanFest 2015

Hawai'i Chocolate Festival

15th Annual Windward Hoʻolauleʻa

2nd Annual Hawai'i Coffee Festival

Multicultural Matsuri – New Year's 'Ohana Festival and Kodomo No Hi: Keiki Fun Fest

MAUI

Fire & Art at the Hui No'eau

Visual Arts Exhibitions 2015

Maui Pops Orchestra

Lahaina Plantation Days

Wailuku First Friday

Hawaiian Music Series

Royal Lahaina Challenger

Maui Open Studios

World Whale Day

Three Chinese Festivals

7th Maui Hawaiian Steel Guitar Festival

Maui Classical Music Festival

15th Annual Maui Matsuri

23rd Annual Celebration of the Arts

24th Annual Hawaiian Slack Key Guitar Festival

MAMo on Maui: Wearable Art Show

Jazz Maui

M4Molokai

Kū Mai Ka Hula 2015

45th Annual Maui Marathon

Pailolo Challenge - Maui to Moloka'i Canoe Race

Maui 'Ukulele Festival

Ho'ola iā Kaho'olawe Series (Volunteer Days and Moonlight Evenings)

KAUAI

Project Kīa'i Kai II: Traditional Ecological Knowledge Walking Tour

Kaua'i Food Tours

E Kanikapila Kākou 2015-Music into the Community

11th Annual Inspiration Kaua'i Wellness Expo 2015 Waimea Town Celebration: Heritage of Aloha

Prince Kūhiō Celebration Kaua'i

2015 Kaua'i Orchid and Art Festival

Kaua'i Art Tour: Artists Open Studios

2015 Hawaiian Cultural Events (Nā Lei Hiwa Hiwa) and Kaua'i Mokihana Festival

Irmalee & Walter Pomroy May Day Lei Contest & Happy's Keiki Lā Lei Contest

May Day by the Bay

2015 King Kamehameha Day Celebration

Concert in the Sky

Soto Zen Bon Festival

16th Annual Kōloa Plantation Days Rodeo

Heiva I Kaua'i 2015

Matsuri Kaua'i 2015

2015 Kaua'i Pow Wow

The Coconut Festival presented by the Kapa'a Business Association

The 27th Annual Eō e Emalani i Alaka'i Festival

2015 Kaua'i Chocolate & Coffee Festival

New Years Eve Music Festival & Fireworks Celebration

Festival of Lights

23rd Annual Hawaiian Slack Key Guitar Festival "Kaua'i Style"

HAWAI'I ISLAND

Greenwell Garden Hawaiian Plant Walk

Hawai'i Yoga Festival

Hawai'i Volcanoes Institute: Inspirational Experiences in the Great Outdoors

Second Half of 34th Presenting Season and First Half of 35th Presenting Season

Live from Mauna Kea

The Hula Arts at Kilauea in Hawai'i Volcanoes National Park

Experience Aloha- First Friday

Pana'ewa Stampede Rodeo

Ka'ū Coffee Festival

Puna Music Festival

Big Island Film Festival at The Fairmont Orchid, Hawai'i

KMF Big Island Style!

Queen Lili'uokalani Long Distance Races

HawaiiCon

2015 Historic Kailua Village Special Events and Festivities Series

HTA Product Development

Na Hōkū Music Festival May Day

HTA Signature Events

Kona Coffee Cultural Festival

Koloa Plantation Days

Maui Film Festival at Wailea

Pan-Pacific Festival

Honolulu Festival

Hawai'i Food and Wine Festival

Hawai'i International Film Festival

Diamond Head Classic

Hyundai Tournament of Champions

Ironman World Championship

Lotte Championship

Mitsubishi Electric Championship at Hualālai

Hawai'i Sand Volleyball Festival 2015

Hawai'i Bowl

Sony Open in Hawai'i

Xterra World Championship

Xterra Trail Run World Championship

Maui Jim Maui invitational

Kaua'i Marathon

HCRA State Championships (HCRA - Hawaiian Canoe Racing Association)

Lava Lava Festival - 'Ohana Cup 2015

Greetings

Kāhea Program – Hawaiian Music and Hula at the airports

HTA News Releases HTA Media Statements				
	i-O1 HTA Announces Search for a New President and CEO		December Visitor Statistics Statement:	
	HTA Selects 2015 Product Enrichment Program (PEP)	Jan 29, 2015	Hawai'i's Tourism Economy Reaches Third Consecutive Landmark Year	
15-03	Events and Organizations December Visitor Stats: A Record 8 3 Million Visitors Came to Hawaii in 2014 Total Visitor Expenditures	Jan 29, 2015	December Visitor Statistics Statements by County	
15.04	Came to Hawai'i in 2014 Total Visitor Expenditures Grew to \$14 7 Billion	Feb 25, 2015	January Visitor Statistics Statement: Hawai'i Tourism Economy Starts to Stabilize in 2015	
15-04	Hawai'i Tourism Japan Launches World Mac Hawai'i Campaign	Feb 25, 2015	January Visitor Statistics Statements by County	
15-05	January Visitor Statistics: Total Visitor Expenditures for January 2015 Decreased 2 5 Percent to 1 4 Billion	Mar 25, 2015	Airlift Helps to Maintain Visitor Arrivals to the	
15-06	February Visitor Statistics: Total Visitor Arrivals Rose 2 3 percent Compared to February 2014	Mar 25, 2015	State February Visitor Statistics Statements by	
15-07	March Visitor Statistics: Total Visitor Arrivals Rose 7 Percent Compared to March 2014	Apr 7, 2015	County Regarding Virgin America's Inaugural Flight	
15-08	The HTA Welcomes Two New Board Members		Announcement	
15-09	HTA Board of Directors Announces Selection of George Szigeti as New President and CEO	May 8, 2015	March Visitor Statistics Statement: Visitor Arrivals Up Three Percent during First Quarter	
15-10	April Visitor Statistics: Total Visitor Arrivals Increased	May 8, 2015	March Visitor Statistics Statements by County	
15-11	2 3 Percent Compared to April 2014 HTA's New President and CEO Gorge Szigeti Officially	May 28, 2015	April Visitor Statistics Statement: Spending in Spring Sustain Year-to-Date Visitor Expenditures	
	Starts	May 28, 2015		
	HTA Announces Management Changes	,	Regarding Preclearance from Japan	
15-13	May Visitor Statistics: Total Visitor Arrivals Grew 9 3 Percent Compared to May 2014	•	May Visitor Statistics Statement: Hawai'i's Tourism Economy Counties to Grow at Steady	
	HTA Releases 2015 Mid-Year Market Update Videos		Pace	
15-15	HTA's 2015 Hawai'i Tourism Conference to Be Held on Aug 27 – 28	June 25, 2015	May Visitor Statistics Statements by County	
15-16	HTA Board of Directors Appoints Board Chair	July 8, 2015	Regarding United Airlines Flights	
	June visitor statistics: Visitor Arrivals and Spending Increased for the First Half of 2015	July 30, 2015	June Visitor Statistics Statement: Visitor Spending on Pace for a Fourth Consecutive Record-Breaking Year	
15-18	HTA Issues RFPs for Destination Marketing Management and Representation Services	July 30, 2015	June Visitor Statistics Statements by County	
15-19	HTA Issues RFP for Cruise Development Consultation		Wastewater Discharge	
15-20	Services HTA Announces Search for a New Vice President,	Aug 26, 2015	July Visitor Statistics Statement: Visitor Spending Reaches \$9 Billion Through July 2015	
	Marketing and Product Development	Aug 26 2015	July Visitor Statistics Statements by County	
15-21	HTA to Release RFPs for Product Enrichment & Signature Events Programs	_	August Visitor Statistics Statement: Tourism in	
15-22	July Visitor Statistics: Another Strong Month of Visitor Arrivals and Spending Growth	Sept 28, 2015	Hawai'i Remains Solid Through August August Visitor Statistics Statements by County	
15-23	HTA Honors Tradition of Hawai'i's Paniolo at the 2015 Tourism Legacy Awards	Oct 28, 2015	September Visitor Statistics Statement: Visitor Arrivals Continue to Reach Record Highs	
15-24	HTA Releases RFP to Organize, Facilitate and Promote Mele Mei	Oct 28, 2015	September Visitor Statistics Statements by County	
15-25	Maritime Vessel Scheduling System Goes Live			
15-26	August Visitor Statistics: Visitor Arrivals Reached a New Record for the Month of August			
15-27	The US Women's National Soccer Team Plays in Hawai'i			
15-28	September Visitor Statistics: Visitor Arrivals Reached a Record High for September			
15.00				

15-29 HTA Announces Selection of Cruise Consultant

Contracts Over \$1 Million Over the Life of the Contract

Aviareps Marketing Garden Ltd , Korea Major Market Area Management

BrandStory, China Major Market Area Management

Hawaiian Airlines, Inc Tourism Access and Stimulus Fund (Airline Development)

I Plus Connect Communications dba iConnect, Korea Major Market Management PGA Tour Inc, PGA Tour

SMS Research and Marketing Services, Inc , Calculation of Visitor Characteristics and Expenditures

The Walshe Group, Oceania Major Market Area Management

World Triathlon Corporation, Ironman World Championship (2015-2019)

Contracts Over \$100,000 for Calendar Year 2015

Access Cruise, Inc, Cruise Development Consultation Services

Ailevon Pacific Aviation Consulting dba Ailevon, Development of Air Service Strategy Plan

Alaska Airlines, Inc, Tourism Access and Stimulus Fund (Airline Development Program)

Aloha Week Hawai'i, Inc dba Aloha Festivals, Aloha Festivals of Hawai'i 2015 and 2016

Anthology Marketing Group dba Anthology Public Relations, PR, Communications and Outreach

Aviareps Marketing Garden Ltd , Korea Major Market Area Management

Aviareps SDN BHD, Southeast Asia Destination Representation Services

BrandStory, China Major Market Area Management

City and County of Honolulu, County Product Enrichment Program

County of Hawai'i, County Product Enrichment Program

County of Kaua'i, County Product Enrichment Program

County of Maui, County Product Enrichment Program

D K Shifflet & Associates, LTD, Marketing Effectiveness Study

Grand Pacific Events, LLC, Rugby Events

Hawaiian Airlines, Inc , Tourism Access and Stimulus Fund (Airline Development)

Hawaiian Airlines, Inc, Tourism Access and Stimulus (Korean Drama promotion)

Hawai'i Maoli, Prince Kūhiō Festival 2015 and 2016

Hills Balfour Limited, Europe Major Market Area Management

HONBLUE, Inc dba Electric Pencil, Printing, Storage and Delivery of In-Flight Forms 2015-18

I Plus Connect Communications dba iConnect, Korea Major Market Area Management

JWI Marketing, Taiwan Destination Representation Services

The Kalaimoku Group, May Day Celebrations

Kukui Media Group, LLC, Merrie Monarch Broadcast

Maui Economic Development Board, Maui Film Festival

McNeil Wilson Communications, Inc dba Qmark Research, Satisfaction and Activity Data

PGA Tour Inc, PGA Tour

Polynesian Voyaging Society, Höküle'a Worldwide Tour

Repucom America LLC, Evaluation and Performance measures of HTA's Festival and Events

SMS Research and Marketing Services, Inc , Calculation of Visitor Characteristics and Expenditures

USTA Hawai'i Pacific Section, USTA Fed Cup

VASH Hawai'i Island, Visitor Assistance Program for Hawai'i Island

Virgin America, Inc, Route Development Program

Visitor Aloha Society of Hawai'i, Visitor Assistance Programs for O'ahu

The Walshe Group, Oceania Major Market Area Management

World Triathlon Corporation, Ironman World Championship (2015-2019)

Young & Rubicam, Inc dba Lotte Championship, 2015 LPGA Lotte Championship

Hawai'i Tourism Authority

Fiscal Year 2015 Actuals (\$000)

REVENUES	
TAT Deposits – Tourism Special Fund	\$ 82,000
Investment Pool Interest/Miscellaneous Receipts	340
TOTAL REVENUES	\$82,480
APPROPRIATIONS	
FY 2015	\$ 87,152
TOTAL APPROPRIATIONS	\$87,152
HTA EXPENDITURES*	
Maintaining Brand	\$ 1,840
Brand Experience	9,146
Brand Management	59,549
Communications, Community/Government	
Relations and Outreach	629
Tourism Research and Publications	1,881
Strategic Oversight and Governance	3,970
TOTAL HTA EXPENDITURES	\$77,015
*Hawaiian culture is intertwined throughout all greas of HTA activity	

 $[\]hbox{\it *Hawaiian culture is intertwined throughout all areas of HTA activity.}$

Hawai'i Convention Center

Fiscal Year 2015 Actuals (\$000)

REVENUES	
TAT Deposits - Convention Center Enterprise Special Fund	\$ 33,000
Convention Center Operations	6,521
Subsidy from Tourism Special Fund for Convention Center Sales and Marketing	3,900
Investment Pool Interest/Miscellaneous Receipts	73
TOTAL REVENUES	\$43,494
APPROPRIATIONS	
FY 2015	\$ 54,010
TOTAL APPROPRIATIONS	\$54,010
EXPENDITURES	
Convention Center Operations	\$ 9,870
Convention Center Sales and Marketing	3,898
Convention Center Repair and Maintenance	4,300
Strategic Oversight and Governance (Includes Convention Center Insurance)	644
Other	171
Total Expenditures Prior to Payments on Obligation to State Department of Budget & Finance	\$ 18,883
Payments on Obligation to State Department of Budget & Finance	\$ 26,426
TOTAL EXPENDITURES	\$45,309







HAWAI'I TOURISM

AUTHORITY

Hawai'i Convention Center 1801 Kalākaua Avenue Honolulu, Hawai'i 96815 kelepona tel (808) 973-2255 kahua pa'a web hawaiitourismauthority org

- Follow us on Twitter at @HawaiiHTA
- f Like us on Facebook www.facebook.com/HawaiiHTA
- Subscribe to our YouTube channel www youtube com/HawaiiHTA
- Printed in Hawai'i on recycled paper









マカプウ展望台も絶景を掲影できるスポットのひとつですよね!



