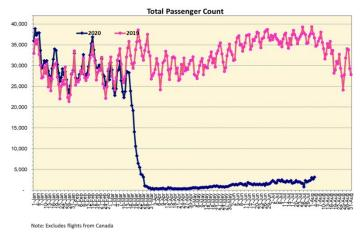
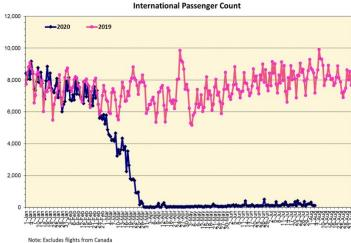
HTA COVID-19 UPDATE

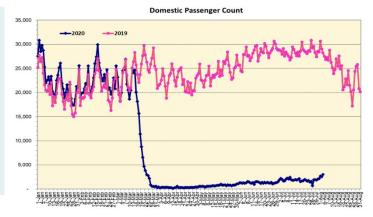
(Issued: 8/4/20 @ 4:30pm)





Daily Passenger Count Table

08/03/2020	Domestic	International	Total
Oahu	2625	125	2750
Maui	241		241
Island of Hawaii	97		97
Kauai	51		51
State	3014	125	3139



8/4/20 Hawaii Passenger Arrivals by Air Update

Yesterday, 3462 people arrived in Hawaii. This table shows the number of people who arrived by air from out of state yesterday and does not include interisland travel. This data was collected from the Hawaii DOT new Mandatory Travel Declaration Form.

	Kona	Maui	Oahu	Lihue	Total
Crew	8	32	259	7	306
Transit	2	1	180		183
Military			211		211
Exempt			296		296
Relocate to Hawaii	13	50	248	16	327
Returning Resident	51	124	987	19	1181
Visitor	44	70	828	16	958
Grand Total	118	277	3009	58	3462
Flights	4	4	26	1	35

Market Impact Update: https://www.dropbox.com/08/04/20 HTA COVID19 Update

Novel Coronavirus in Hawaii

COVID-19 Positive* Cases

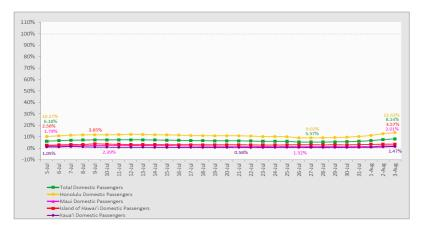
Cumulative totals as of 12:00 noon on A	ugust 4, 2020
Statewide	Total
Total Cases	2591 (144 new)
Released from Isolation+	1354
Required Hospitalization	208
Deaths	27
BY COUNTY	Total
Hawaii County	
Total Cases	122
Released from Isolation+	115
Required Hospitalization	4
Deaths	0
Honolulu County	
Total Cases	2221
Released from Isolation+	1057
Required Hospitalization	175
Deaths	20
Kauai County	
Total Cases	47
Released from Isolation+	44
Required Hospitalization	1
Deaths	0
Maui County	
Total Cases	178
Released from Isolation+	138
Required Hospitalization	26
Deaths	6
HI Residents diagnosed outside of HI County Pending *includes presumptive and confirmed cases, data are	23 0

^{*}includes presumptive and confirmed cases, data are preliminary and subject to change; note that CDC provides case counts according to states of residence.

†Isolation should be maintained until at least 3 days (72 hours) after resolution of fever and myalgia without the use of antipyretics OR at least 7 days have passed since symptom onset, whichever is longer.

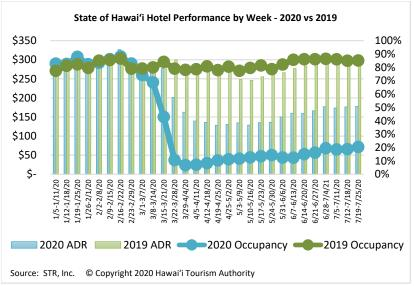
7-Day Domestic by Island Moving Average Daily Passenger Volume

2020 Volume as Percentage of 2019 Volume Through August 3, 2020



Source: HVCB analysis based on data from DBEDT

Note: Passenger volume figures include both visitors and residents.



Hawaii Hotel Performance Info:

For the week of July 19 – July 25, 2020

	Occupancy	ADR	RevPAR
State of Hawaii	20.4%	\$ 177.72	\$ 36.22
Oahu	22.7%	\$ 179.71	\$ 40.85
Maui County	10.2%	\$ 210.55	\$ 21.53
Kauai County	21.0%	\$ 192.55	\$ 40.41
Island of Hawaii	27.9%	\$ 139.99	\$ 39.07

Domestic by Island Month-to-Date and Year-to-Date Daily Passenger Volume

2020 Volume versus 2019 Volume Through August 3, 2020

August 2020 (Month-to-Date through August 3)

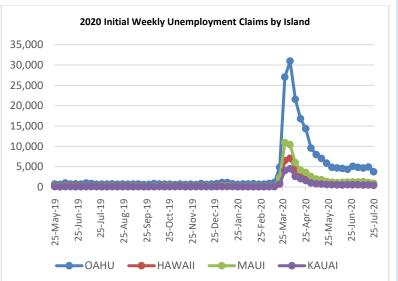
	2020	2019	Volume Change	Percent Change
Honolulu	7,079	44,519	-37,440	-84.1%
Maui County	634	24,354	-23,720	-97.4%
Island of Hawai'i	416	10,876	-10,460	-96.2%
Kaua'i	144	7,790	-7,646	-98.2%
Total	8,273	87,539	-79,266	-90.5%

2020 (Year-to-Date through August 3)

	2020	2019	Volume Change	Percent Change
Honolulu	1,084,448	2,767,154	-1,682,706	-60.8%
Maui County	449,905	1,354,699	-904,794	-66.8%
Island of Hawai'i	222,618	622,903	-400,285	-64.3%
Kaua'i	150,424	468,929	-318,505	-67.9%
Total	1.907.395	5,213,685	-3,306,290	-63.4%

Source: HVCB analysis based on data from DBEDT

Note: Passenger volume figures include both visitors and residents. Total includes other international passengers. 2020 includes one additional day due to Leap Ye (February 29th, 2020).



Weekly Unemployment Initial Claims: July 25, 2020

State of Hawaii	5.919
	-,-
C&C of Oahu	3,733
Hawaii County	698
Maui County	927
Kauai County	404
Agent (filed in Hawaii against another state)	157

News Highlights

August 4, 2020

Hawaii News Now: <u>Hawaii sees</u> another single-day record of 207 new cases of COVID-19

Honolulu Star-Advertiser: Gov.

David Ige highlights hurdles to
welcoming back visitors to Hawaii

Honolulu Star-Advertiser:

Editorial: Public needs swift help from states

KHON2: DOH director meets with Honolulu officials, beach closures could be next

KHON2: Quarantine loopholes continue as more visitors, residents enter the state

KITV4: Large weekend gatherings cause concern over enforcement of COVID-19 restrictions

The Garden Island: State has another record reporting day

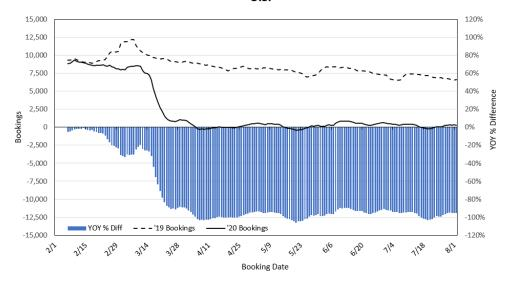
Hawaii Tribune-Herald:

Responsible tourism: County lays out five-year plan for visitors, residents

Hawaii Public Radio: Hospital CEO
Warns Hawaii On Track To Exceed
Health System Capacity

Travel Pulse: Hawaii Governor
Warns of Potential Delay of
Tourism Reopening

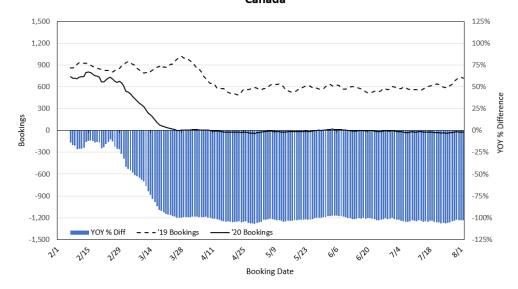
Travel Agency Bookings to Hawaii for Future Arrivals* Based on a 7-day Moving Average, 2020 vs 2019 U.S.



*Future Arrivals refers to all arrivals that are 'future' relative to the referenced booking date Source: Global Agency Pro

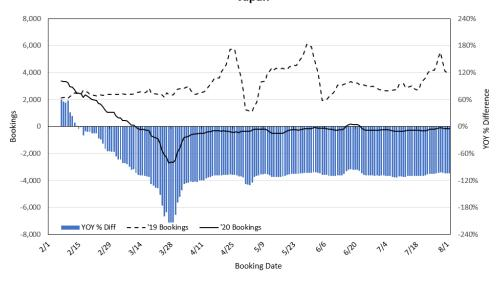
Update: Aug 2, 2020

Travel Agency Bookings to Hawaii for Future Arrivals* Based on a 7-day Moving Average, 2020 vs 2019 Canada



*Future Arrivals refers to all arrivals that are 'future' relative to the referenced booking date. Source: Global Agency Pro

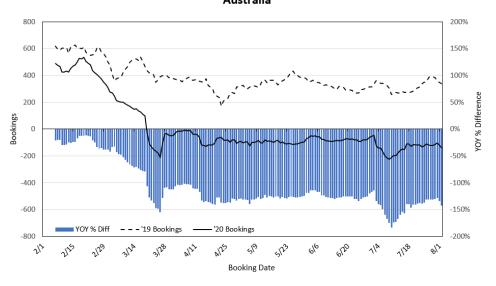
Travel Agency Bookings to Hawaii for Future Arrivals* Based on a 7-day Moving Average, 2020 vs 2019 Japan



*Future Arrivals refers to all arrivals that are 'future' relative to the referenced booking date. Source: Global Agency Pro

Update: Aug 2, 2020

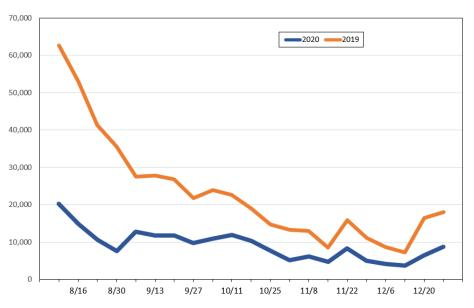
Travel Agency Bookings to Hawaii for Future Arrivals* Based on a 7-day Moving Average, 2020 vs 2019 Australia



*Future Arrivals refers to all arrivals that are 'future' relative to the referenced booking date. Source: Global Agency Pro

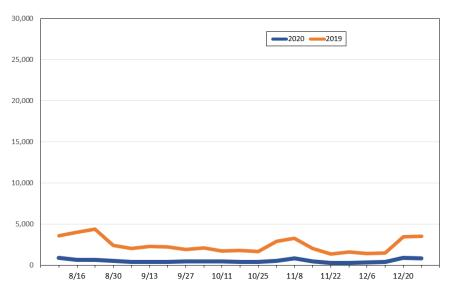
Update: Aug 2, 2020

Travel Agency Weekly Bookings for Future Travel to Hawai'i as of August 2, 2020 U.S.



Source: Global Agency Pro, as of August 2, 2020

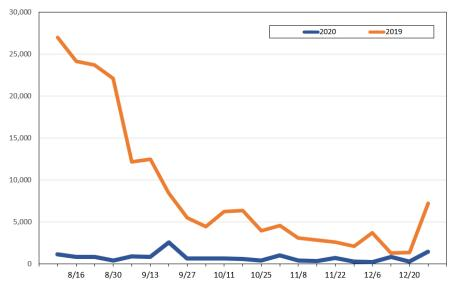
Travel Agency Weekly Bookings for Future Travel to Hawai'i as of August 2, 2020 Canada



Source: Global Agency Pro, as of August 2, 2020

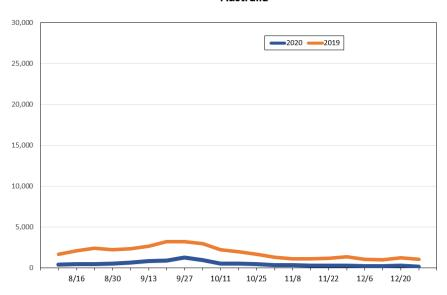
Travel Agency Weekly Bookings for Future Travel to Hawai'i as of August 2, 2020

Japan



Source: Global Agency Pro, as of August 2, 2020

Travel Agency Weekly Bookings for Future Travel to Hawai'i as of August 2, 2020 Australia



Source: Global Agency Pro, as of August 2, 2020