TRAVEL AGENCY BOOKING TRENDS

APRIL 12, 2021



Global Agency Pro

- HTA subscribes to Global Agency Pro, an online travel distribution system consisting of Travel Agency data.
- Global Agency Pro provides access to over 90% of the world's Travel Agency airline transactions.
- The database consists of five years of historical ticketing data and one year of advance purchase data.
- The information is updated daily with a recency of two days prior to current date.



Global Agency Pro Index

Bookings

 Net sum of the number of visitors (i.e., excluding Hawai'i residents and inter-island travelers) from Sales transactions counted, including Exchanges and Refunds.

Booking Date

 The date on which the ticket was purchased by the passenger. Also known as the Sales Date.

Travel Date

The date on which travel is expected to take place.

Point of Origin Country

The country which contains the airport at which the ticket started.

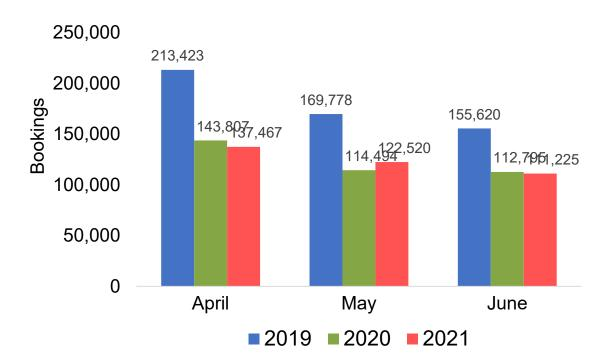
Travel Agency

Travel Agency associated with the ticket is doing business (DBA).

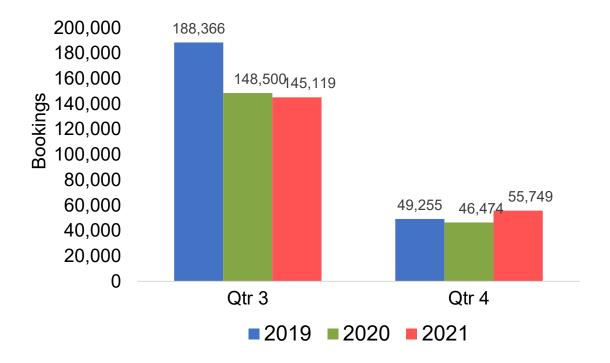


US

Travel Agency Booking Pace for Future Arrivals, by Month



Travel Agency Booking Pace for Future Arrivals, by Quarter



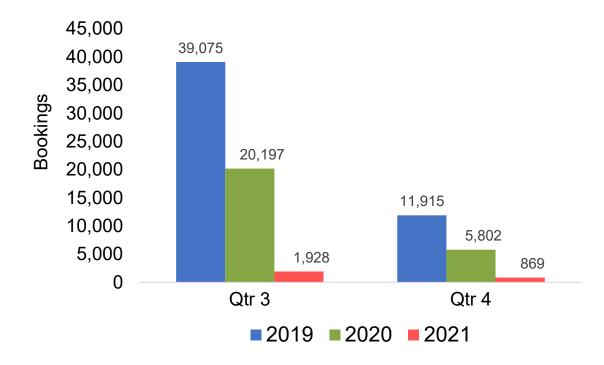


JAPAN

Travel Agency Booking Pace for Future Arrivals, by Month

80,000 75,661 70,000 60,000 Bookings 50,000 40,000 30,000 23,539 20,000 13,985 9,112 8,490 10,000 5,247 715 216 356 April May June **2019 2020 2021**

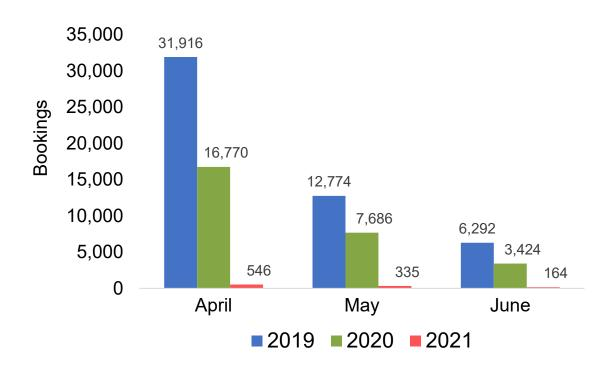
Travel Agency Booking Pace for Future Arrivals, by Quarter



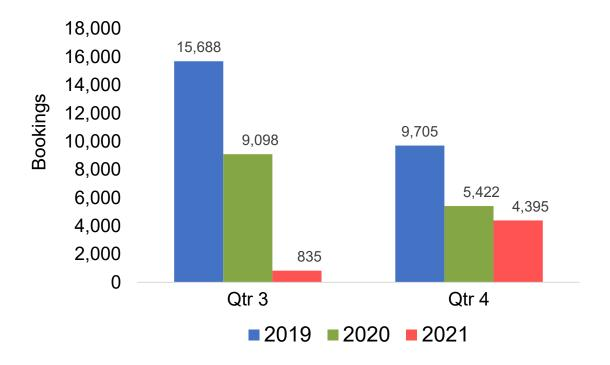


CANADA

Travel Agency Booking Pace for Future Arrivals, by Month



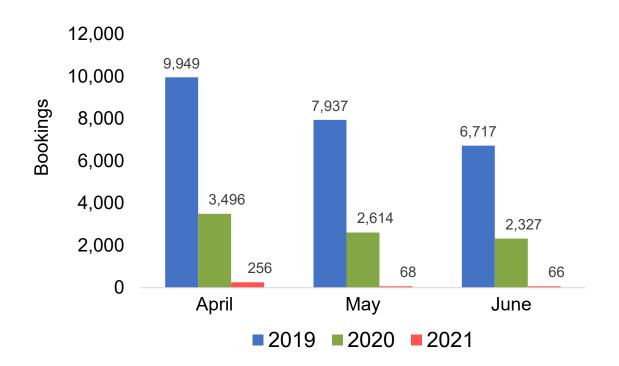
Travel Agency Booking Pace for Future Arrivals, by Quarter



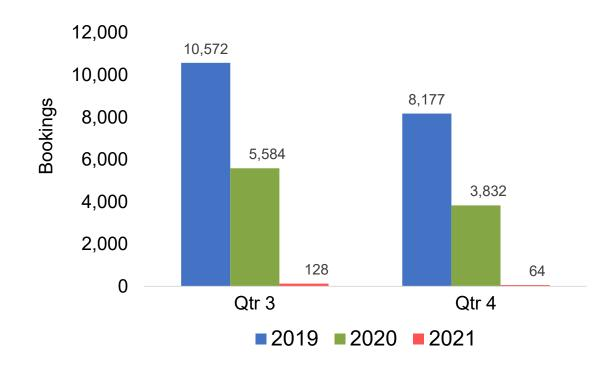


KOREA

Travel Agency Booking Pace for Future Arrivals, by Month



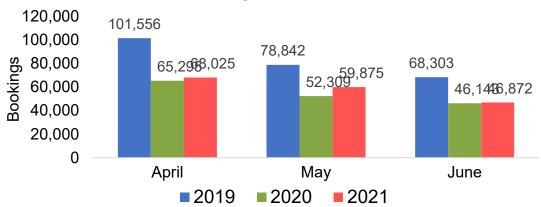
Travel Agency Booking Pace for Future Arrivals, by Quarter



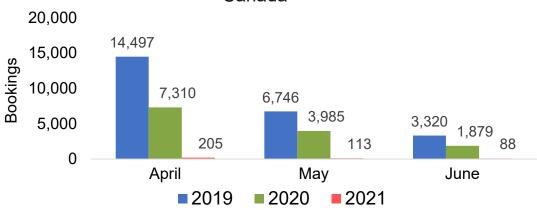


O'ahu by Month 2021

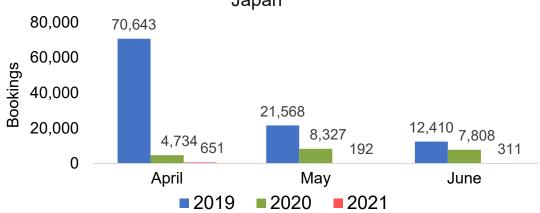
Travel Agency Booking Pace for Future Arrivals U.S.



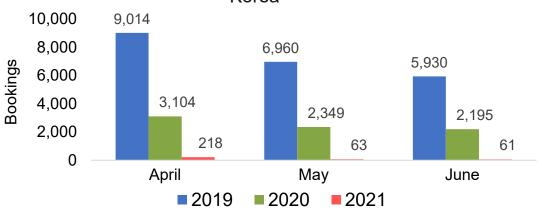
Travel Agency Booking Pace for Future Arrivals Canada



Travel Agency Booking Pace for Future Arrivals Japan



Travel Agency Booking Pace for Future Arrivals Korea



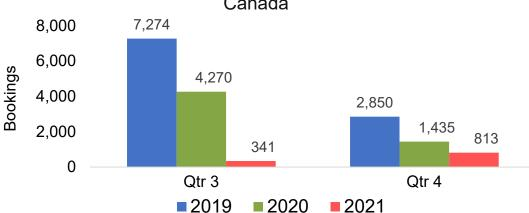


O'ahu by Quarter 2021

Travel Agency Booking Pace for Future Arrivals U.S.

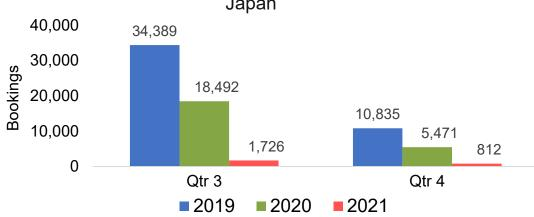


Travel Agency Booking Pace for Future Arrivals
Canada

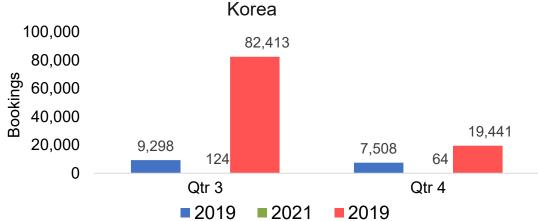


Travel Agency Booking Pace for Future Arrivals

Japan



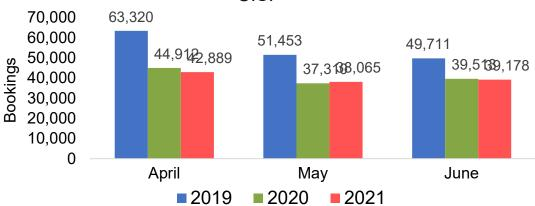
Travel Agency Booking Pace for Future Arrivals



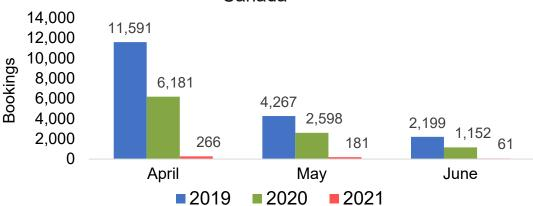


Maui by Month 2021

Travel Agency Booking Pace for Future Arrivals U.S.

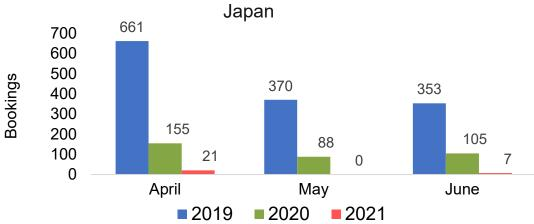


Travel Agency Booking Pace for Future Arrivals
Canada



Travel Agency Booking Pace for Future Arrivals

Japan



Travel Agency Booking Pace for Future Arrivals



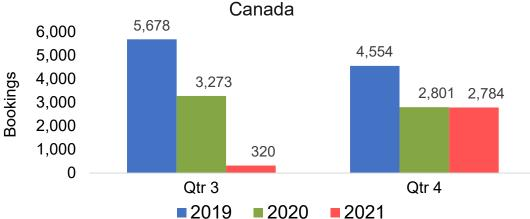


Maui by Quarter 2021

Travel Agency Booking Pace for Future Arrivals U.S.

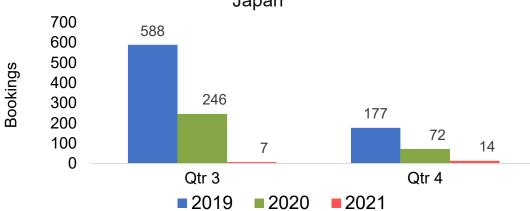


Travel Agency Booking Pace for Future Arrivals

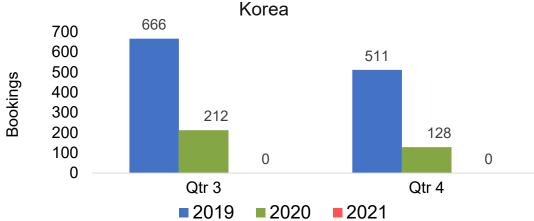


Travel Agency Booking Pace for Future Arrivals

Japan



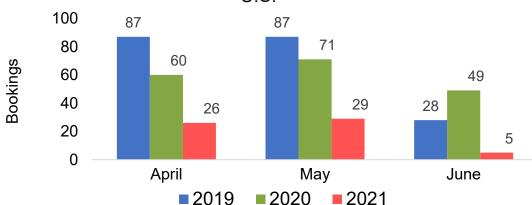
Travel Agency Booking Pace for Future Arrivals



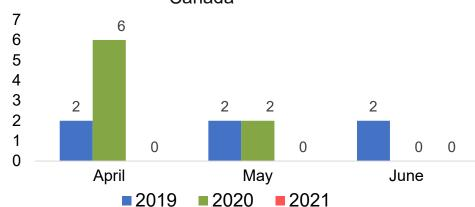


Moloka'i by Month 2021

Travel Agency Booking Pace for Future Arrivals U.S.



Travel Agency Booking Pace for Future Arrivals
Canada

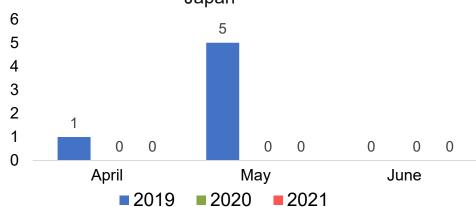


Travel Agency Booking Pace for Future Arrivals

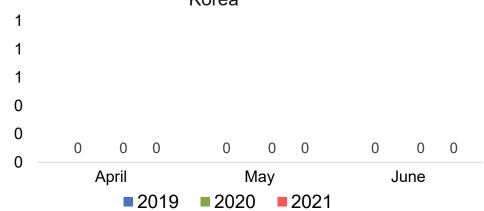
Japan

3ookings

Bookings



Travel Agency Booking Pace for Future Arrivals
Korea



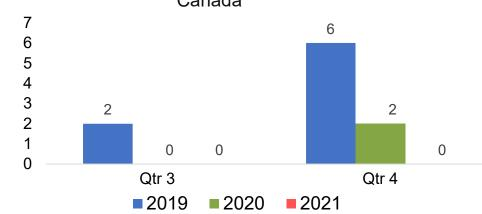


Moloka'i by Quarter 2021

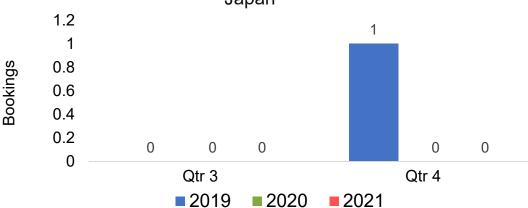
Travel Agency Booking Pace for Future Arrivals U.S.



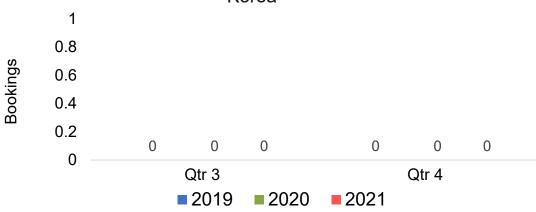
Travel Agency Booking Pace for Future Arrivals
Canada



Travel Agency Booking Pace for Future Arrivals Japan



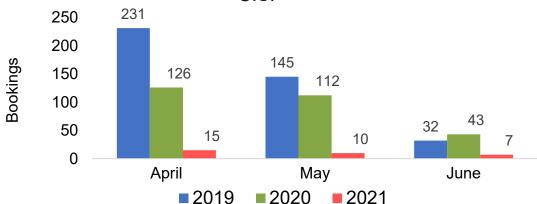
Travel Agency Booking Pace for Future Arrivals
Korea



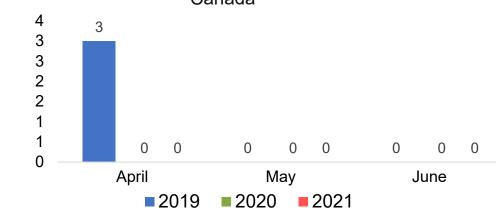


Lāna'i by Month 2021

Travel Agency Booking Pace for Future Arrivals U.S.

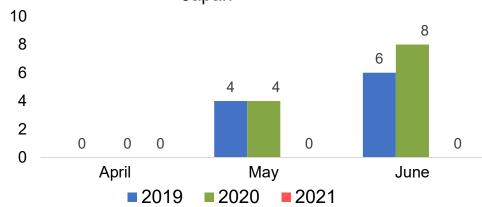


Travel Agency Booking Pace for Future Arrivals
Canada

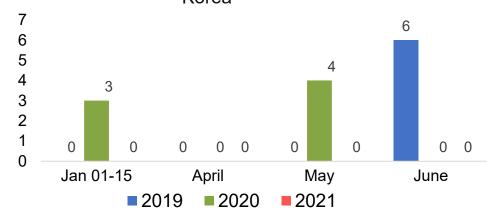


Travel Agency Booking Pace for Future Arrivals Japan

Bookings



Travel Agency Booking Pace for Future Arrivals
Korea



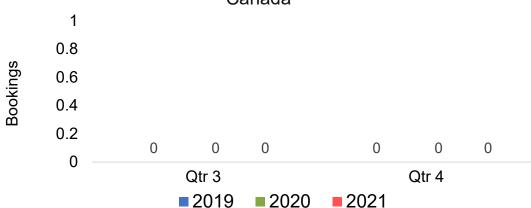


Lāna'i by Quarter 2021

Travel Agency Booking Pace for Future Arrivals U.S.

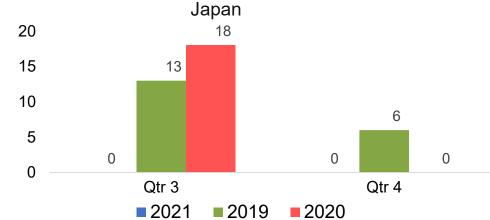


Travel Agency Booking Pace for Future Arrivals
Canada

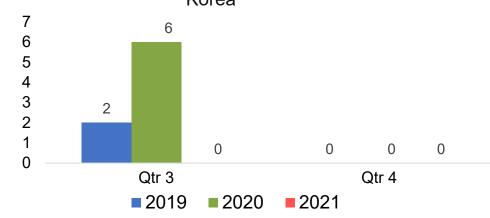


Travel Agency Booking Pace for Future Arrivals

Bookings



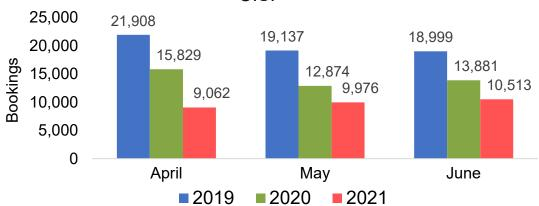
Travel Agency Booking Pace for Future Arrivals
Korea



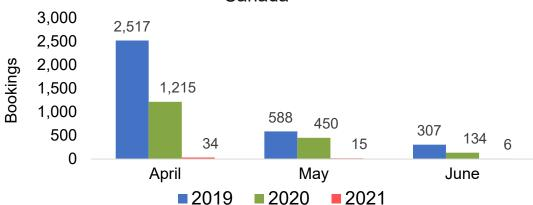


Kaua'i by Month 2021

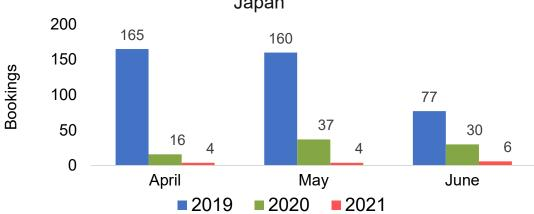
Travel Agency Booking Pace for Future Arrivals U.S.



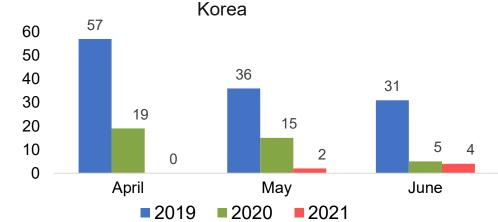
Travel Agency Booking Pace for Future Arrivals Canada



Travel Agency Booking Pace for Future Arrivals Japan



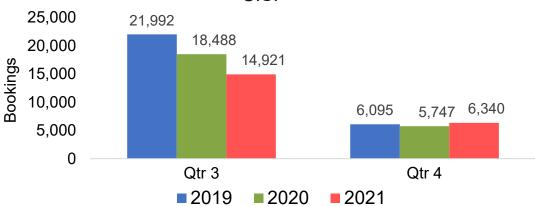
Travel Agency Booking Pace for Future Arrivals



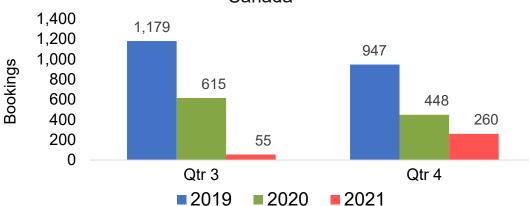


Kaua'i by Quarter 2021

Travel Agency Booking Pace for Future Arrivals U.S.

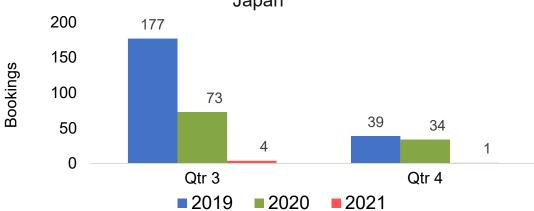


Travel Agency Booking Pace for Future Arrivals
Canada

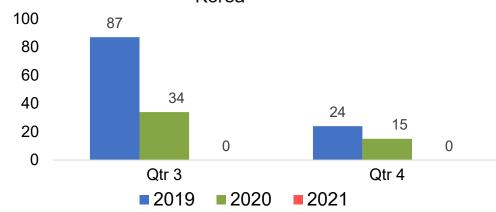


Travel Agency Booking Pace for Future Arrivals

Japan



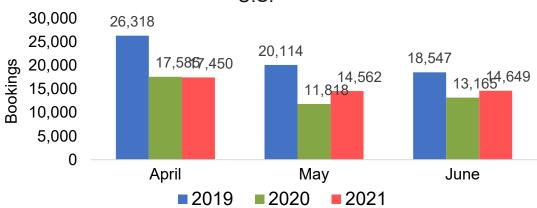
Travel Agency Booking Pace for Future Arrivals
Korea



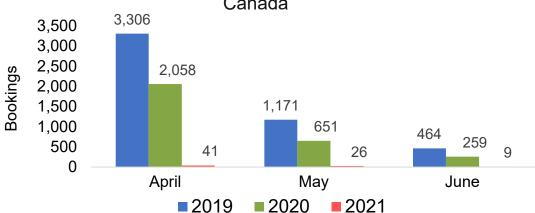


Hawai'i Island by Month 2021

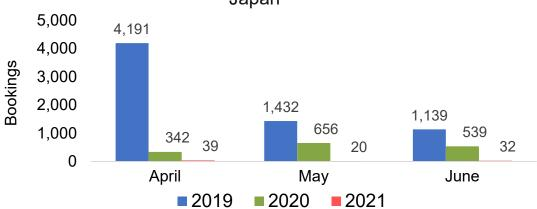




Travel Agency Booking Pace for Future Arrivals
Canada



Travel Agency Booking Pace for Future Arrivals Japan

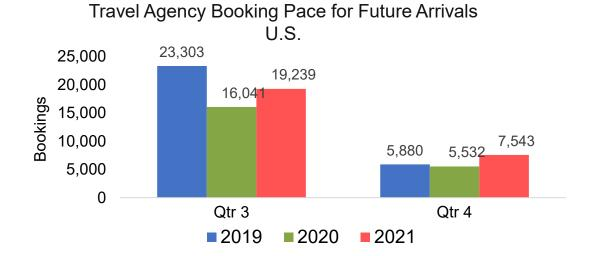


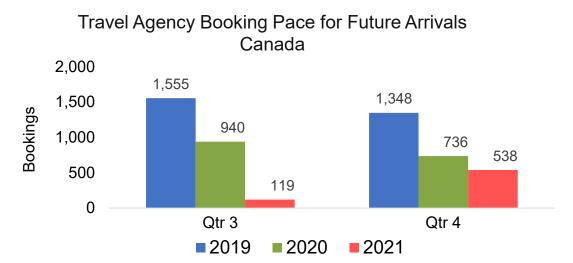
Travel Agency Booking Pace for Future Arrivals

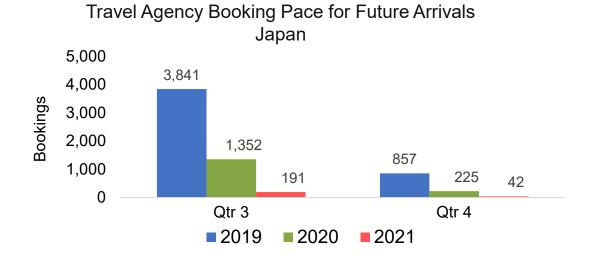


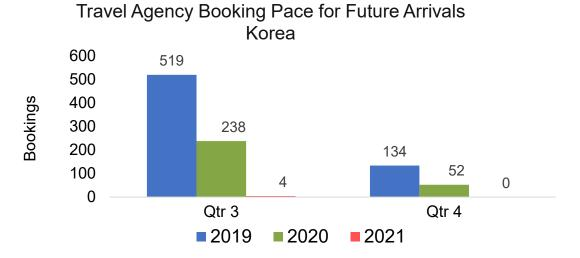


Hawai'i Island by Quarter 2021





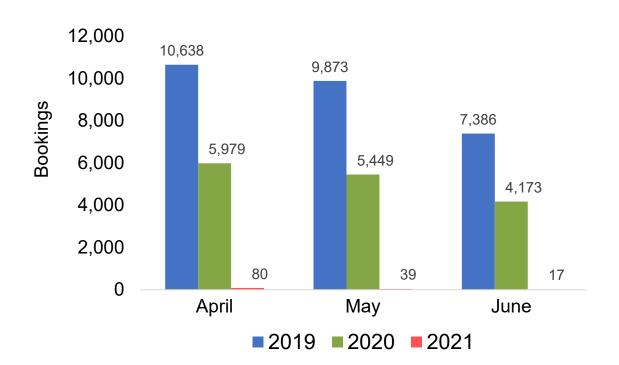




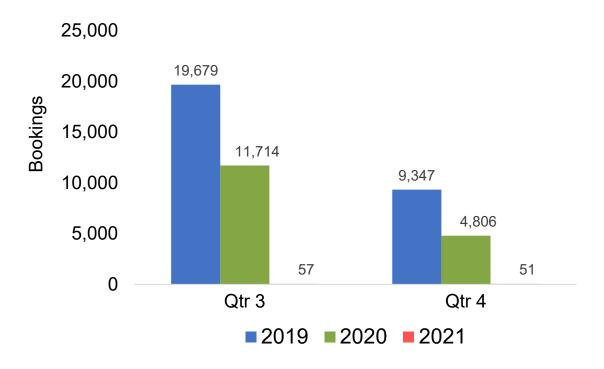


AUSTRALIA

Travel Agency Booking Pace for Future Arrivals, by Month

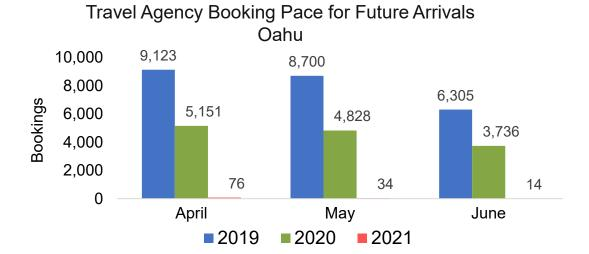


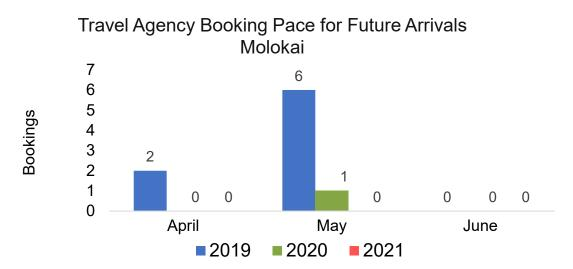
Travel Agency Booking Pace for Future Arrivals, by Quarter

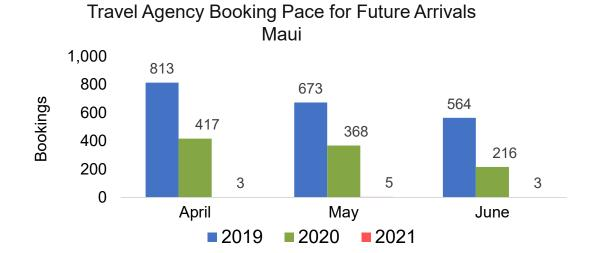


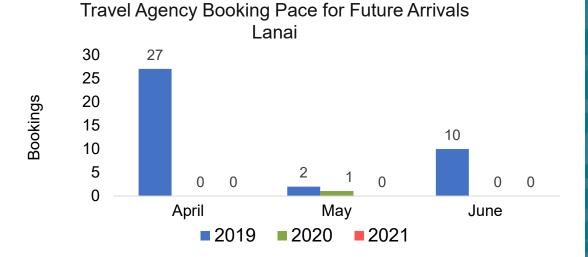


Australia by Month 2021



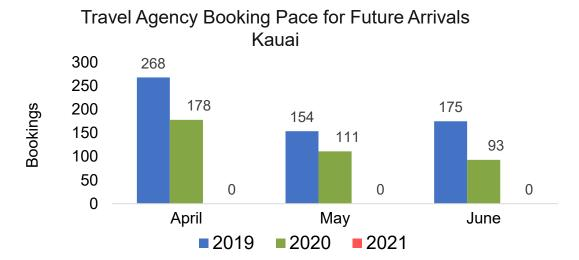


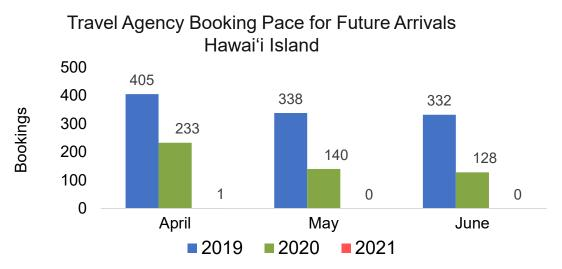






Australia by Month 2021 (cont.)

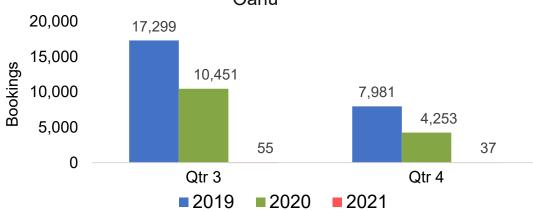




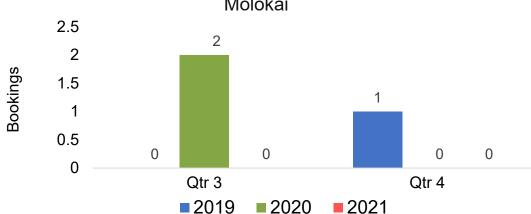


Australia by Quarter 2021



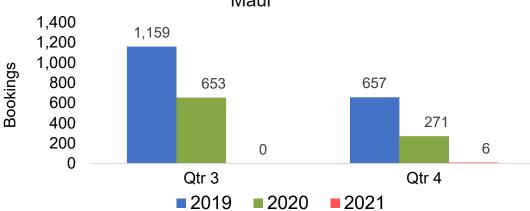


Travel Agency Booking Pace for Future Arrivals Molokai

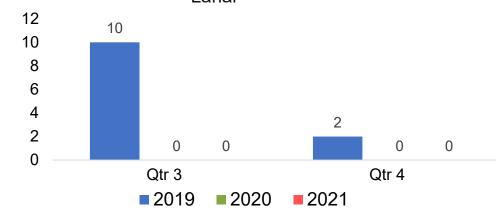


Travel Agency Booking Pace for Future Arrivals

Maui



Travel Agency Booking Pace for Future Arrivals
Lanai





Australia by Quarter 2021 (cont.)

