# **HTA COVID-19 UPDATE**

(Issued: 4/19/21 @ 4:30pm)

| Reason for Trip by Arrival Airport - Transpacific Screened Passengers as of 04/18/21 | Honolulu<br>(HNL) | Kahului<br>(OGG) | Kona<br>(KOA) | Hilo<br>(ITO) | Lihue<br>(LIH) | Grand<br>Total |
|--|-------------------|------------------|---------------|---------------|----------------|----------------|
| Airline Crew   | 506               | 286              | 97            | 0             | 53             | 942            |
| Connecting Flight (Transit)  | 497               | 45               | 4             | 0             | 0              | 546            |
| Corporate Meeting  | 19                | 9                | 0             | 0             | 0              | 28             |
| Essential Worker   | 161               | 33               | 15            | 0             | 6              | 215            |
| Honeymoon  | 30                | 62               | 6             | 0             | 5              | 103            |
| Incentive Trip   | 0                 | 9                | 1             | 0             | 0              | 10             |
| Intended Resident  | 62                | 13               | 17            | 0             | 3              | 95             |
| Military or Federal Government   | 235               | 4                | 1             | 0             | 1              | 241            |
| Other  | 65                | 7                | 5             | 0             | 0              | 77             |
| Other Business   | 129               | 23               | 23            | 0             | 8              | 183            |
| Pleasure/Vacation  | 4,412             | 4,184            | 1,483         | 0             | 677            | 10,756         |
| Returning Resident   | 1,502             | 262              | 142           | 0             | 54             | 1,960          |
| Sports Event   | 1                 | 0                | 0             | 0             | 0              | 1              |
| To Attend School   | 10                | 1                | 1             | 0             | 0              | 12             |
| To Get Married   | 10                | 9                | 1             | 0             | 0              | 20             |
| Transit  | 1                 | 0                | 0             | 0             | 0              | 1              |
| Visiting Friends or Relatives  | 892               | 245              | 185           | 0             | 48             | 1,370          |
| Grand Total  | 8,532             | 5,192            | 1,981         | 0             | 855            | 16,560         |

**Source:** Safe Travels program developed by the State of Hawaii Office of Enterprise Technology Services **Note:** The data is preliminary and subject to change

## **Novel Coronavirus in Hawaii**

COVID-19 Positive Cases

Cumulative totals as of 12:00pm on April 19, 2021

| <b>Total Confirmed Cases</b> | 31,446* (65 new) |  |  |  |  |  |
|------------------------------|------------------|--|--|--|--|--|
| Hawaii                       | 2,644            |  |  |  |  |  |
| Kauai                        | 200              |  |  |  |  |  |
| Lanai                        | 111              |  |  |  |  |  |
| Maui                         | 3,257†           |  |  |  |  |  |
| Molokai                      | 35               |  |  |  |  |  |
| Oahu                         | 24,186           |  |  |  |  |  |
| Out of State                 | 1013             |  |  |  |  |  |
| Pending                      | 0                |  |  |  |  |  |
| Required Hospitalization     | 2,078‡           |  |  |  |  |  |
| Hawaii Deaths                | 474              |  |  |  |  |  |
| Cases in the past 14 days    | 1,180*           |  |  |  |  |  |

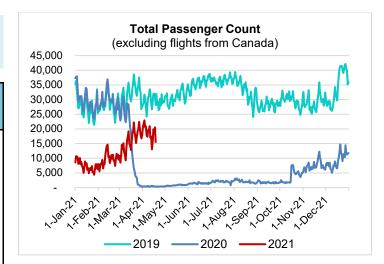
#### **Footnotes for COVID-19 Cases**

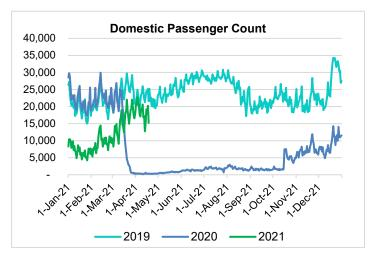
\*\*Using cases reported in the past 14 days provides a rough approximation of the number of cases currently meeting criteria for isolation. This proxy number for "active cases" resolves classification issues for cases unable to be reached or who are out of jurisdiction, for whom precise release from isolation date may not be possible to determine. It is also not influenced by lags in data entry. (This total does not include Hawaii residents diagnosed outside of Hawaii)

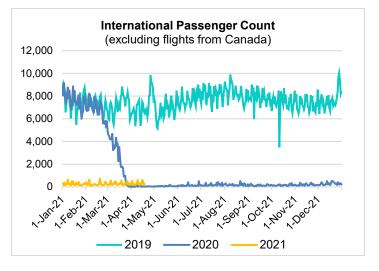
†One case is a Lanai resident whose exposure is on Maui Island and who will be remaining on Maui Island for the interim.

‡Includes Hawaii residents hospitalized out of state.

§Includes cases that meet isolation release criteria (Isolation should be maintained until at least 24 hours after resolution of fever and myalgia without the use of antipyretics OR at least 10 days have passed since symptom onset, whichever is longer). (The cases that have died and one case that has left the jurisdiction have been removed from these counts). Positive cases include confirmed cases, and Hawaii residents and non-residents; data are preliminary and subject to change. Note that CDC provides case counts according to states of residence.







|      |        |        |                       | April : | 18 (S   | un) * |       |       |        |
|------|--------|--------|-----------------------|---------|---------|-------|-------|-------|--------|
|      |        |        | On int'l flights from |         |         |       |       |       |        |
|      | Total  | State  | Oahu                  | Maui    | Big isl | Kauai | All   | Japan | Others |
| 2021 | 15,495 | 15,219 | 8,003                 | 4,686   | 1,810   | 720   | 276   | 0     | 276    |
| 2020 | 336    | 311    | 275                   | 25      | 11      | 0     | 25    | 0     | 25     |
| 2019 | 28,146 | 21,621 | 12,292                | 5,486   | 2,203   | 1,640 | 6,525 | 3,986 | 2,539  |
| 2018 | 26,451 | 19,650 | 11,081                | 4,594   | 2,069   | 1,906 | 6,801 | 4,034 | 2,767  |

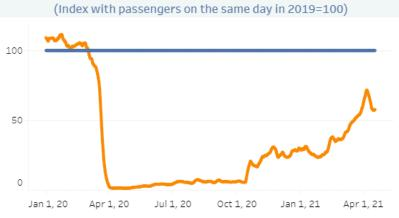
|        | 20        | 21 In        | itial \   | Week      | ly Un     | empl      | loyme     | ent C       | laims     | by Is     | land      |           |           |
|--------|-----------|--------------|-----------|-----------|-----------|-----------|-----------|-------------|-----------|-----------|-----------|-----------|-----------|
| 25,000 |           |              |           |           |           |           |           |             |           |           |           |           |           |
| 20,000 | 1         |              |           |           |           |           |           |             |           |           |           |           |           |
| 15,000 | 1         | <u> </u>     |           |           |           |           |           |             |           |           |           |           |           |
| 10,000 |           | 1            |           |           |           |           |           |             |           |           |           |           |           |
| 5,000  | 3         |              | 0000      | Post      | 1000      | -         | Paulo     |             |           | -02-      |           |           |           |
| 0      | 7         | 1000         | 0000      | 00000     | 0000      | 0000      | 00000     | 0000        | 0000      | 10000     | 0000      |           | Nop       |
|        | 20        | -20          | -20       | -20       | 202-      | -20       | :-20      | -20         | :-20      | -21       | -21       | 21        | 21        |
|        | 10-Apr-20 | 10-May-20    | 10-Jun-20 | 10-Jul-20 | 10-Aug-20 | 10-Sep-20 | 10-Oct-20 | 10-Nov-20   | 10-Dec-20 | 10-Jan-21 | 10-Feb-21 | 10-Mar-21 | 10-Apr-21 |
|        | <b>→</b>  | <b>-</b> OAI | HU        | <b>-</b>  | -HAV      | VAII      | <b>-</b>  | <b>-</b> MA | UI        | -         | KAU       | Al        |           |



### Weekly Unemployment Initial Claims: April 10, 2021

| State of Hawaii                               | 3,922 |
|---|-------|
| C&C of Oahu                                   | 2,405 |
| Honolulu                                      | 1,093 |
| Kaneohe                                       | 238   |
| Waipahu                                       | 1,074 |
| Hawaii County                                 | 443   |
| Hilo  | 233   |
| Kona  | 210   |
| Maui County                                   | 524   |
| Wailuku                                       | 504   |
| Molokai                                       | 20    |
| Kauai County                                  | 414   |
| Agent (filed in Hawaii against another state) | 136   |

# Comparison with 2019, a pre-COVID 19 year \*



# **Hawaii Tourism Authority**

https://www.hawaiitourismauthority.org /covid-19-updates/

**News Highlights** April 19, 2021 Hawaii News Now: As state hopes to implement vaccine passports, some raise concerns over privacy

**Honolulu Star Advertiser: Visitor** Aloha Society of Hawaii faces shutdown as tourism rebound brings more visitors, risks

**KHON2:** Fauci hints coronavirus policy on face masks may change

Hawaii Public Radio: The Conversation: Hawaii Tourism **Authority Faces Possible Funding** Cuts, Restructuring

Big Island Now: Over 100 New Cases

Hawaii Tribune-Herald: Japanese leader asks Pfizer for additional vaccine supply

Forbes: All U.S. Adults Now Eligible For Covid-19 Vaccine— These States Are Doing The Best (And Worst) Rollouts

The Points Guy: Your guide to **COVID-19 airport testing** 

**BuzzFeed:** 15 Places That Will Actually Pay You To Move There In 2021