HTA COVID-19 UPDATE

(Issued: 4/21/21 @ 4:30pm)

Reason for Trip by Arrival Airport - Transpacific Screened Passengers as of 04/20/21	Honolulu (HNL)	Kahului (OGG)	Kona (KOA)	Hilo (ITO)	Lihue (LIH)	Grand Total
Airline Crew	508	267	104	3	43	925
Connecting Flight (Transit)	501	47	4	0	4	556
Corporate Meeting	7	5	0	0	0	12
Essential Worker	92	30	10	1	4	137
Honeymoon	12	17	5	0	7	41
Incentive Trip	4	0	0	0	0	4
Intended Resident	73	12	21	1	8	115
Military or Federal Government	159	1	2	0	0	162
Other	63	27	15	0	4	109
Other Business	84	23	13	3	5	128
Pleasure/Vacation	4,013	3,522	1,211	21	492	9,259
Returning Resident	1,448	315	169	17	47	1,996
Sports Event	69	0	0	0	0	69
To Attend School	16	0	3	0	0	19
To Get Married	9	13	1	0	1	24
Visiting Friends or Relatives	1,121	274	182	29	77	1,683
Grand Total	8,179	4,553	1,740	75	692	15,239

Source: Safe Travels program developed by the State of Hawaii Office of Enterprise Technology Services

Note: The data is preliminary and subject to change

Novel Coronavirus in Hawaii

COVID-19 Positive Cases

Cumulative totals as of 12:00pm on April 21, 2021

Total Confirmed Cases	31,561* (73 new)
Hawaii	2,651
Kauai	203
Lanai	111
Maui	3,285†
Molokai	36
Oahu	24,253
Out of State	1022
Pending	0
Required Hospitalization	2,088‡
Hawaii Deaths	474
Cases in the past 14 days	1,161*

Footnotes for COVID-19 Cases

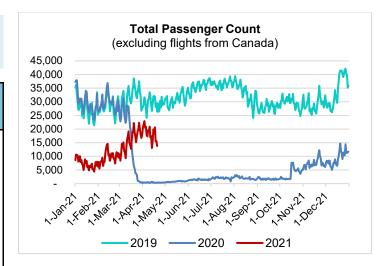
*As a result of updated information, two cases on Oahu were removed from the counts.

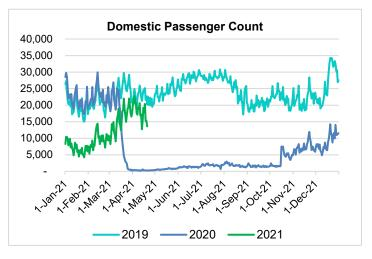
**Using cases reported in the past 14 days provides a rough approximation of the number of cases currently meeting criteria for isolation. This proxy number for "active cases" resolves classification issues for cases unable to be reached or who are out of jurisdiction, for whom precise release from isolation date may not be possible to determine. It is also not influenced by lags in data entry. (This total does not include Hawaii residents diagnosed outside of Hawaii)

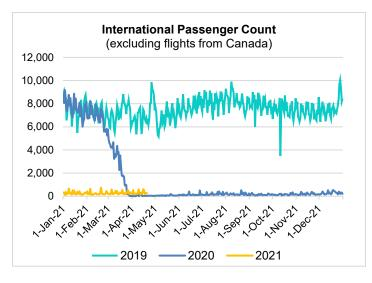
†One case is a Lanai resident whose exposure is on Maui Island and who will be remaining on Maui Island for the interim.

‡Includes Hawaii residents hospitalized out of state.

§Includes cases that meet isolation release criteria (Isolation should be maintained until at least 24 hours after resolution of fever and myalgia without the use of antipyretics OR at least 10 days have passed since symptom onset, whichever is longer). (The cases that have died and one case that has left the jurisdiction have been removed from these counts). Positive cases include confirmed cases, and Hawaii residents and non-residents; data are preliminary and subject to change. Note that CDC provides case counts according to states of residence.







				April	20 (T	ue)*			
		On in	ıt'l fligh	ts from					
	Total	State	Oahu	Maui	Big isl	Kauai	All	Japan	Others
2021	13,846	13,594	7,312	4,069	1,632	581	252	108	144
2020	360	325	254	24	47	0	35	0	35
2019	26,407	20,202	11,039	5,466	2,129	1,568	6,205	4,272	1,933
2018	24,672	18,145	10,440	4,548	1,826	1,331	6,527	4,372	2,155

	20)21 In	itial \	Week	ly Un	emp	loyme	ent C	laims	by Is	land		
25,000													
20,000	1												
15,000	-	<u> </u>											
10,000		1											
5,000	3	<u></u>	0000	ا المعام	0000	-	Pagas	1 000	10°0.		nell.		
0		Tito o	0000	00000	0000	0000	DOÇO	0000	0000	e page	0000		loo
	10-Apr-20	10-May-20	10-Jun-20	10-Jul-20	10-Aug-20	10-Sep-20	10-Oct-20	10-Nov-20	10-Dec-20	10-Jan-21	10-Feb-21	10-Mar-21	10-Apr-21
	10-,	10-N	10-	10	10-/	10-	10-	10-ľ	10-[10-	10-1	10-N	10-,
	→	- 0Al	HU	-	-HAV	VAII	-	- MA	UI	-	KAU	Al	

April (daily avg.)*									
		On in	t'l flight	ts from					
	Total	State	Oahu	Maui	Big isl	Kauai	All	Japan	Others
2021	18,447	18,146	9,256	5,733	2,353	805	301	73	229
2020	387	322	264	25	24	8	66	5	61
2019	29,588	22,934	12,242	6,185	2,631	1,876	6,654	4,060	2,593
2018	27,931	21,072	11,121	5,507	2,402	2,042	6,859	4,198	2,661

Weekly Unemployment Initial Claims: April 10, 2021

State of Hawaii	3,922
C&C of Oahu	2,405
Honolulu	1,093
Kaneohe	238
Waipahu	1,074
Hawaii County	443
Hilo	233
Kona	210
Maui County	524
Wailuku	504
Molokai	20
Kauai County	414
Agent (filed in Hawaii against another state)	136

Comparison with 2019, a pre-COVID 19 year *

(Index with passengers on the same day in 2019=100)



Helpful Resources

Department of Health https://hawaiicovid19.com/

Hawaii Tourism Authority https://www.hawaiitourismauthority.org /covid-19-updates/

Dept. of Business, Economic Development & Tourism https://dbedt.hawaii.gov/economic/covid19/

Department of Transportation https://hidot.hawaii.gov/coronavirus/

News Highlights April 21, 2021

Honolulu Star Advertiser:

Changes in interisland travel due to be unveiled today

Hawaii News Now: Attorneys general urge online marketplace to stop the sale of fake COVID vaccine cards

KHON2: Honolulu resident receives third coronavirus vaccine shot as part of Pfizer study

The Maui News: Maui may begin post-arrival COVID-19 tests in early May

Hawaii Tribune-Herald: Efforts to vaccinate younger residents expand

Travel + Leisure: State Department to Add More Than 100 Countries to 'Do Not Travel' List As COVID-19 Continues to **Spread**

Travel Pulse: Advisors React Strongly to Expansion of State Department Do Not Travel List

USA Today: Hawaii rolls out vaccine passports May 11 – but you're only eligible if you got your shots there