HTA COVID-19 UPDATE

(Issued: 4/23/21 @ 3:30pm)

Reason for Trip by Arrival Airport - Transpacific Screened Passengers as of 04/22/21	Honolulu (HNL)	Kahului (OGG)	Kona (KOA)	Hilo (ITO)	Lihue (LIH)	Grand Total
Airline Crew	555	286	105	2	47	995
Connecting Flight (Transit)	494	96	15	1	0	606
Corporate Meeting	15	1	3	0	1	20
Essential Worker	76	20	11	4	0	111
Honeymoon	15	22	2	0	0	39
Incentive Trip	1	14	1	0	0	16
Intended Resident	74	13	13	2	4	106
Military or Federal Government	98	3	7	0	2	110
Other	79	38	13	2	3	135
Other Business	90	42	21	3	3	159
Pleasure/Vacation	6,840	5,332	1,955	23	762	14,912
Returning Resident	965	258	142	17	60	1,442
Sports Event	53	3	13	0	0	69
To Attend School	18	2	14	0	0	34
To Get Married	16	13	0	0	0	29
Transit	0	0	1	0	0	1
Visiting Friends or Relatives	1,579	461	349	25	115	2,529
Grand Total	10,968	6,604	2,665	79	997	21,313

Source: Safe Travels program developed by the State of Hawaii Office of Enterprise Technology Services **Note:** The data is preliminary and subject to change

Novel Coronavirus in Hawaii

COVID-19 Positive Cases

Cumulative totals as of 12:00pm on April 23, 2021

Total Confirmed Cases	31,751* (94 new)
Hawaii	2,664
Kauai	205
Lanai	111
Maui	3,305†
Molokai	37
Oahu	24,398
Out of State	1031
Pending	0
Required Hospitalization	2,098‡
Hawaii Deaths	477
Cases in the past 14 days	1,140*

Footnotes for COVID-19 Cases

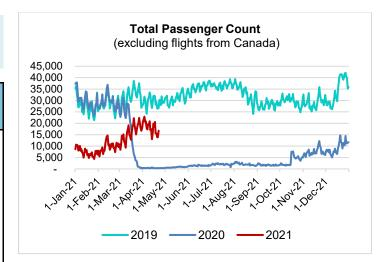
*As a result of updated information, four cases on Oahu were removed from the counts.

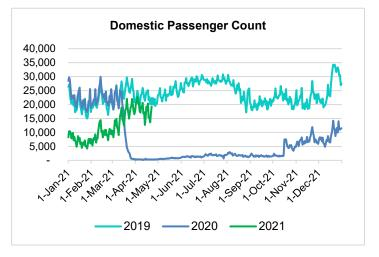
**Using cases reported in the past 14 days provides a rough approximation of the number of cases currently meeting criteria for isolation. This proxy number for "active cases" resolves classification issues for cases unable to be reached or who are out of jurisdiction, for whom precise release from isolation date may not be possible to determine. It is also not influenced by lags in data entry. (This total does not include Hawaii residents diagnosed outside of Hawaii)

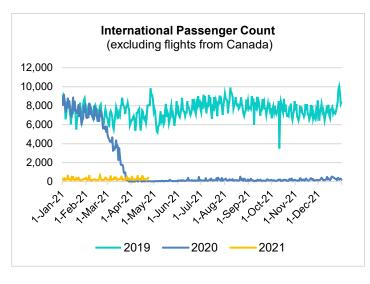
†One case is a Lanai resident whose exposure is on Maui Island and who will be remaining on Maui Island for the interim.

‡Includes Hawaii residents hospitalized out of state.

§Includes cases that meet isolation release criteria (Isolation should be maintained until at least 24 hours after resolution of fever and myalgia without the use of antipyretics OR at least 10 days have passed since symptom onset, whichever is longer). (The cases that have died and one case that has left the jurisdiction have been removed from these counts). Positive cases include confirmed cases, and Hawaii residents and non-residents; data are preliminary and subject to change. Note that CDC provides case counts according to states of residence.







				April	22 (T	hu) *			
			On in	t'l fligh	ts from				
	Total	State	Oahu	Maui	Big isl	Kauai	All	Japan	Others
2021	19,552	19,260	9,939	5,973	2,493	855	292	122	170
2020	368	324	301	0	23	0	44	0	44
2019	30,291	22,263	11,686	6,108	2,542	1,927	8,028	5,563	2,465
2018	28,464	21,285	11,246	5,392	2,656	1,991	7,179	4,768	2,411

	20	21 In	itial \	Week	ly Un	empl	loym	ent C	laims	by Is	land		
18,000	_												_
16,000	1												
14,000	1												
12,000	A												
10,000	-												
8,000													
6,000		1				80							
4,000	2			100			D-00-		-0	<u> </u>			
2,000	4	D						999	7	140	Page		100
0			0000		10000	0000	00000	0000	0000	10000	0000		
	-20	-20	-20	-20	-20	-20	-20	-20	-20	-21	-21	-21	-21
	17-Apr-20	Лау	17-Jun-20	17-Jul-20	17-Aug-20	17-Sep-20	17-Oct-20	17-Nov-20	17-Dec-20	17-Jan-21	17-Feb-21	17-Mar-21	17-Apr-21
	17-	17-May-20	17-	17	17-,	17-	17-	17-	17-	17-	17-	17-	17-
	-	- OAI	HU	-	-HAV	VAII	→	— MA	UI	-	KAU	AI	

April (daily avg.)*									
		On in	t'l flight	s from					
	Total	State	Oahu	Maui	Big isl	Kauai	All	Japan	Others
2021	18,423	18,129	9,286	5,704	2,339	800	294	72	223
2020	383	320	264	25	23	8	63	5	59
2019	29,490	22,772	12,157	6,143	2,598	1,873	6,718	4,176	2,542
2018	27,935	21,033	11,127	5,478	2,405	2,024	6,902	4,272	2,630

Weekly Unemployment Initial Claims: April 17, 2021

State of Hawaii	3,610
C&C of Oahu	2,242
Honolulu	1,105
Kaneohe	196
Waipahu	941
Hawaii County	429
Hilo	231
Kona	198
Maui County	479
Wailuku	466
Molokai	13
Kauai County	341
Agent (filed in Hawaii against another state)	119

Comparison with 2019, a pre-COVID 19 year * (Index with passengers on the same day in 2019=100) Jan 1, 20 Apr 1, 20 Jul 1, 20 Oct 1, 20 Jan 1, 21 Apr 1, 21

Helpful Resources

Department of Healthhttps://hawaiicovid19.com/

Hawaii Tourism Authority
https://www.hawaiitourismauthority.org
/covid-19-updates/

Dept. of Business, Economic Development & Tourism https://dbedt.hawaii.gov/economic/covid19/

Department of Transportationhttps://hidot.hawaii.gov/coronavirus/

News Highlights April 23, 2021

Hawaii News Now: <u>Cruise ship</u> industry poised for comeback, but are they safe?

KHON2: California goes from worst to first, surpasses Hawaii as nation's lowest COVID-19 case rate

KHON2: Budget cuts slated for Hawaii Tourism Authority as lawmakers look to reorganize department

Hawaii Tribune-Herald: Two Big
Island COVID clusters investigated
by state in past two weeks

The Garden Island: Kauai has 2nd COVID-19-related fatality

Men's Journal: COVID-19 Travel
Update: U.S. Adds 116 Countries
to "Do Not Travel" List

Fox News: Hawaii man receives third Pfizer COVID-19 vaccine dose in booster study: report

Travel Pulse: <u>US Travelers Are</u>
<u>Getting Vaccinated at a Rapid</u>
Pace

Forbes: Hawaii Approves 'Vaccine Passport' Travel Between Islands, But It's Not What You Think:
Here's What You Need To Know