COVID-19 Impact on U.S. Avid Travelers

An HVCB analysis of YouGov data provided by HTA as of May 9, 2021

Reported on May 20, 2021







YouGov Syndicated Survey

- HTA subscribes to YouGov's BrandIndex and Profiles databases for the U.S., Japan, and Canada
- YouGov has a global consumer panel with over 11 million participants in 55 countries who take over 20 million surveys each year
- 10,000 consumers are surveyed each day
- HTA receives access to new data each week
- YouGov has daily brand tracking metrics media-focused, brand health, purchase/intent, consumer status



Segment Definitions

Avid Traveler \$100K+

- Gross household income is \$100K+
- Age is 25-54
- Either
 - Took an international vacation by air in the last 12 months
 - Likely/very likely to book an air trip in the next 12 months
 - Most recent leisure destination was Hawai'i or Alaska
 - Next leisure destination is Hawai'i or Alaska

Avid Traveler \$150K+

- Gross household income is \$150K+
- 2+ persons per household
- Age is 25-54
- Either
 - Took an international vacation by air in the last 12 months
 - Likely/very likely to book an air trip in the next 12 months
 - Most recent leisure destination was Hawai'i or Alaska
 - Next leisure destination is Hawai'i or Alaska

Long-Distance Air Traveler under 55

- Took an international vacation by air in the last 12 months
- State of residence is not Hawai'i
- Under the age of 55

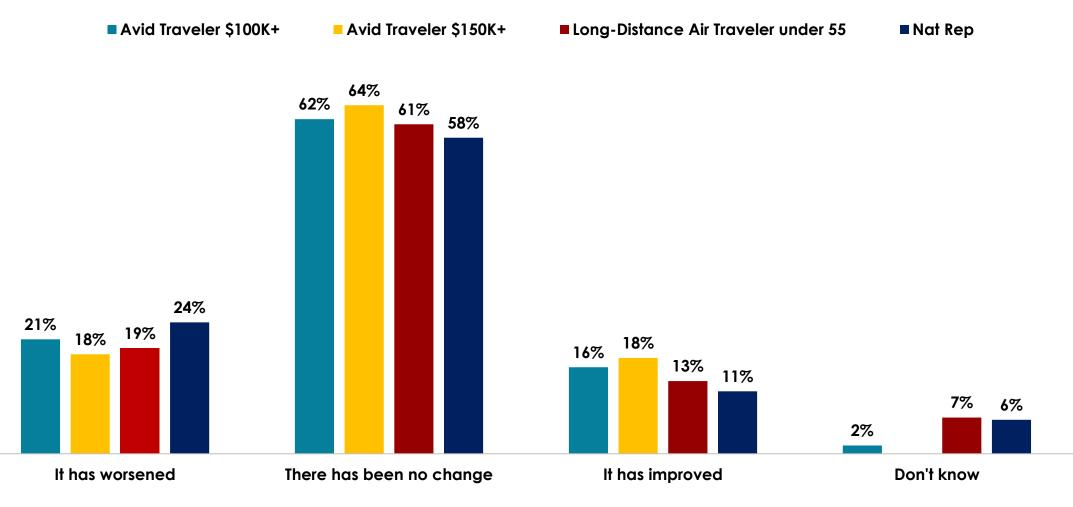
Nationally Representative Sample (Nat Rep)

 Representative of U.S. adults in terms of age, gender, social class and education



Travelers' Pandemic Outlook

How has your household economic situation changed in the past month?



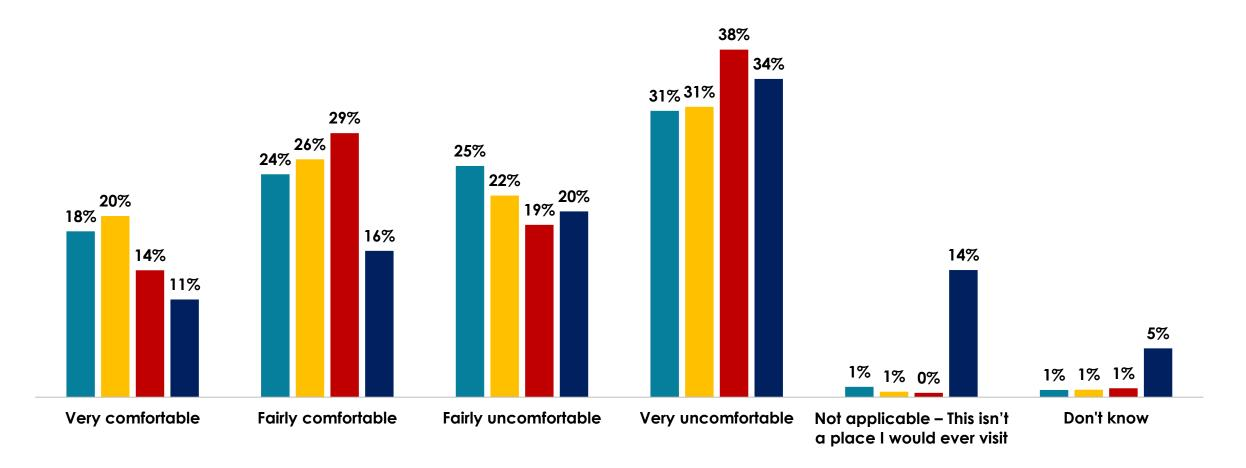
Level of comfort visiting an airport right now

Avid Traveler \$100K+

Avid Traveler \$150K+

■ Long-Distance Air Traveler under 55

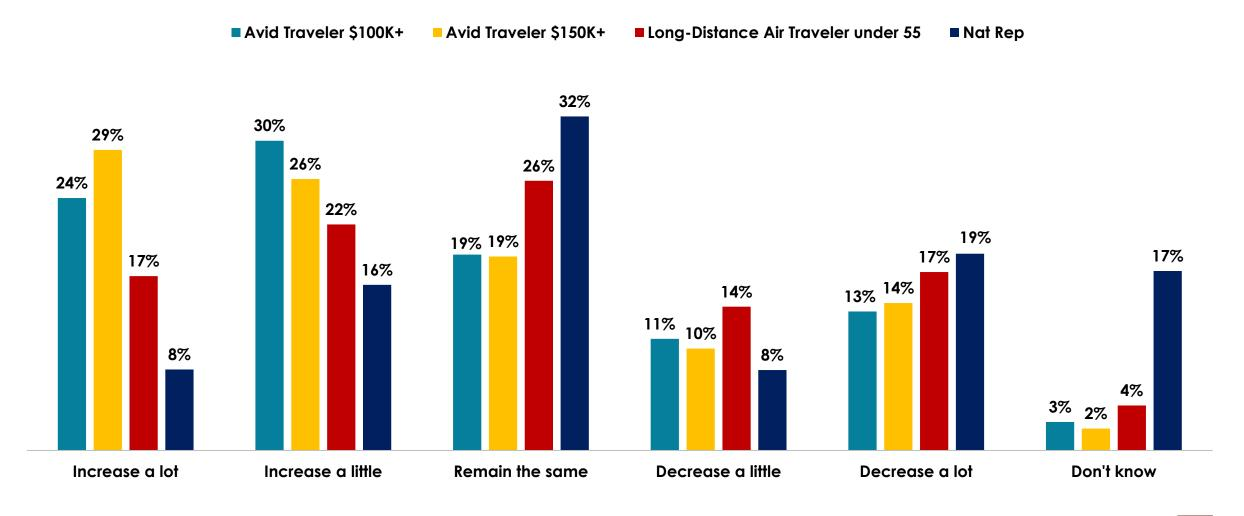
Nat Rep





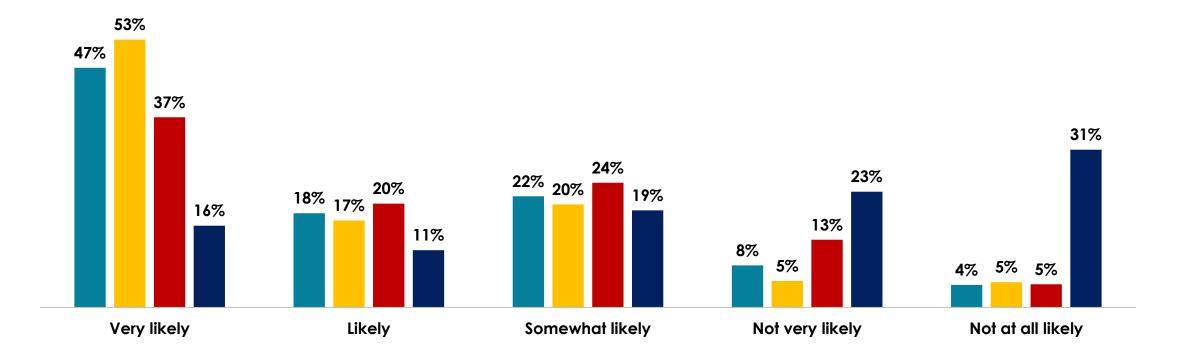
Future Travel Plans

Future Travel – Expected change to air travel in the next 12 months



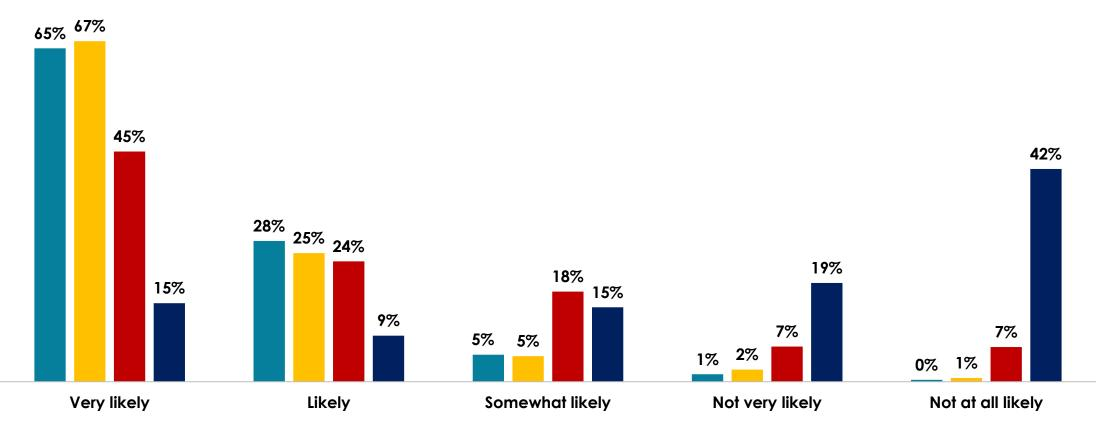
Future Travel – Likelihood of purchasing travel or leisure services in the next 12 months

■ Avid Traveler \$100K+ ■ Avid Traveler \$150K+ ■ Long-Distance Air Traveler under 55 ■ Nat Rep



Future Travel – Likelihood of booking a flight in the next 12 months







Traveler Profiles

Avid Travelers vs. Long-Distance Air Travelers vs. Nat. Rep.

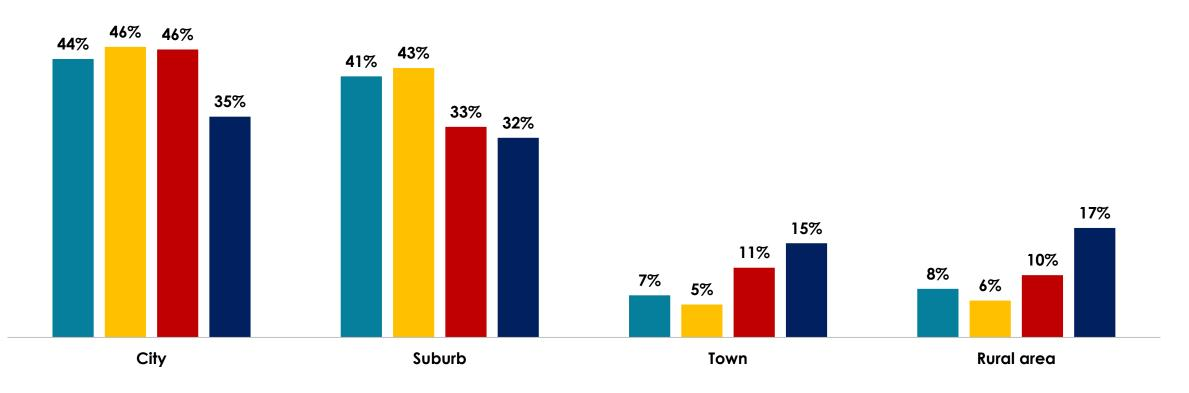


Type of Area Living In

Avid Traveler \$100K+ Avid

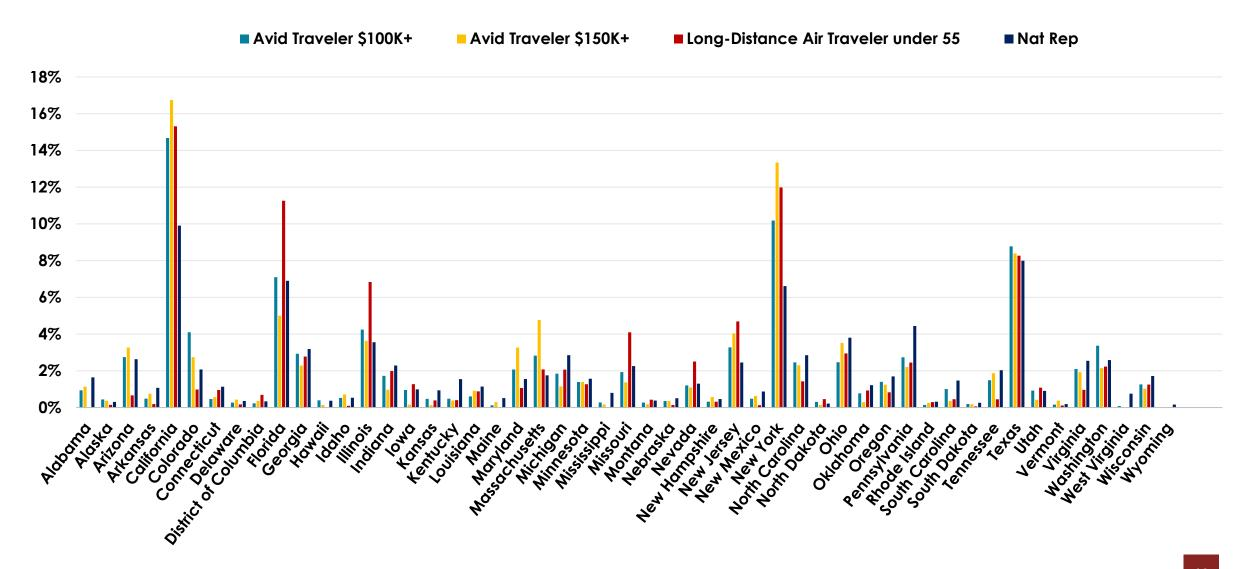
Avid Traveler \$150K+

■ Long-Distance Air Traveler under 55 ■ Nat Rep





State of Residence

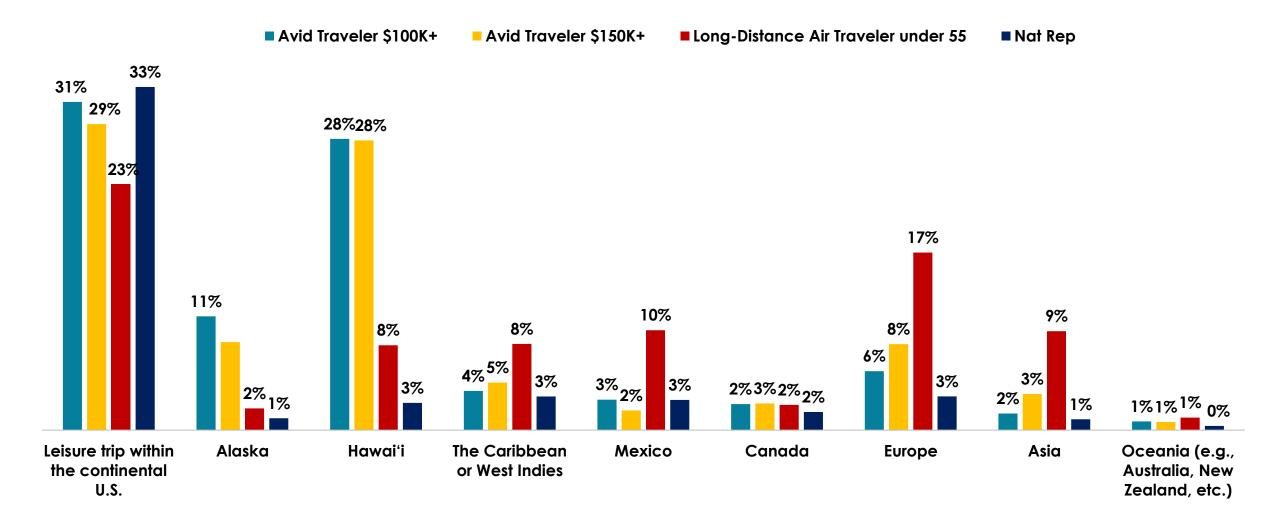




Top 10 States of Residence by Segment

Avid Traveler (\$100K, 25-54, individual)		Avid Traveler (\$150K, 25-54, 2+ household)		Long-Distance Air Traveler under 55		Nat Rep	
California	14.7%	California	16.8%	California	15.3%	California	9.9%
New York	10.2%	New York	13.3%	New York	12.0%	Texas	8.0%
Texas	8.8%	Texas	8.4%	Florida	11.3%	Florida	6.9%
Florida	7.1%	Florida	5.0%	Texas	8.3%	New York	6.6%
Illinois	4.2%	Massachusetts	4.8%	Illinois	6.8%	Pennsylvania	4.4%
Colorado	4.1%	New Jersey	4.0%	New Jersey	4.7%	Ohio	3.8%
Washington	3.4%	Illinois	3.6%	Missouri	4.1%	Illinois	3.6%
New Jersey	3.3%	Ohio	3.5%	Ohio	2.9%	Georgia	3.2%
Georgia	2.9%	Arizona	3.3%	Georgia	2.8%	Michigan	2.9%
Massachusetts	2.8%	Maryland	3.3%	Nevada	2.5%	North Carolina	2.9%

Leisure trip – most recent destination



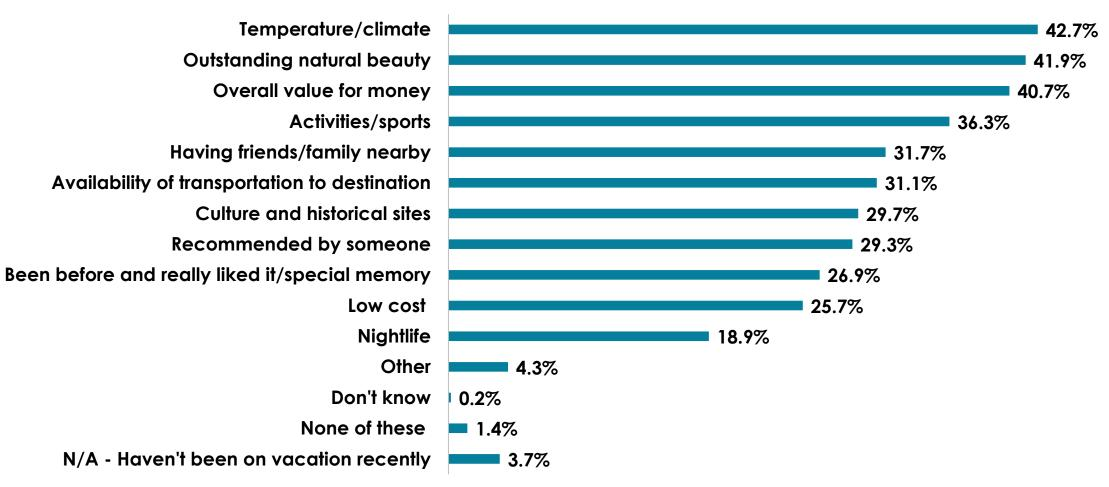
Source: HVCB analysis of YouGov data provided by HTA as of May 9, 2021 **15**



Reasons	Avid Traveler (\$100K, 25-54, individual)	Avid Traveler (\$150K, 25-54, 2+ household)	Long-Distance Air Traveler under 55	Nat Rep
Outstanding natural beauty	42 %	44 %	29 %	24%
Availability of transportation to destination	31%	42 %	26 %	15%
Overall value for money	41%	39%	34%	29 %
Temperature/climate	43%	39%	35%	24%
Activities/sports	36%	37%	20%	17%
Been before and really liked it/special memory	27%	34%	22%	19%
Having friends/family nearby	32%	34%	32%	23%
Recommended by someone	29 %	32%	24 %	14%
Culture and historical sites	30%	28%	28%	1 9 %
Low cost	26%	27%	28%	22%
Nightlife	19%	17%	1 9 %	10%
Other	4%	5%	4%	5%
Don't know	0%	0%	1%	3%
None of these	1%	1%	0%	2%
N/A - Haven't been on vacation recently	4%	2%	4%	22 %

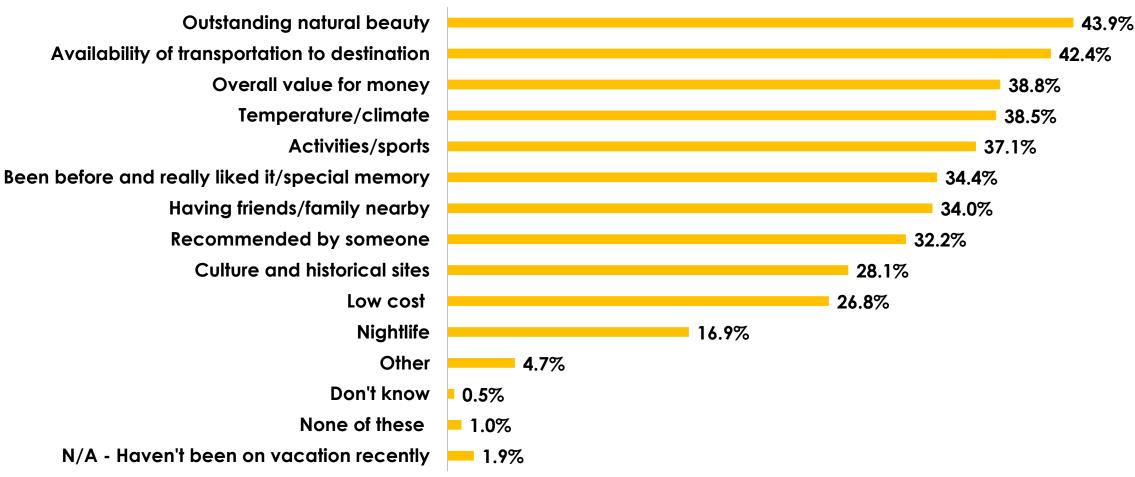






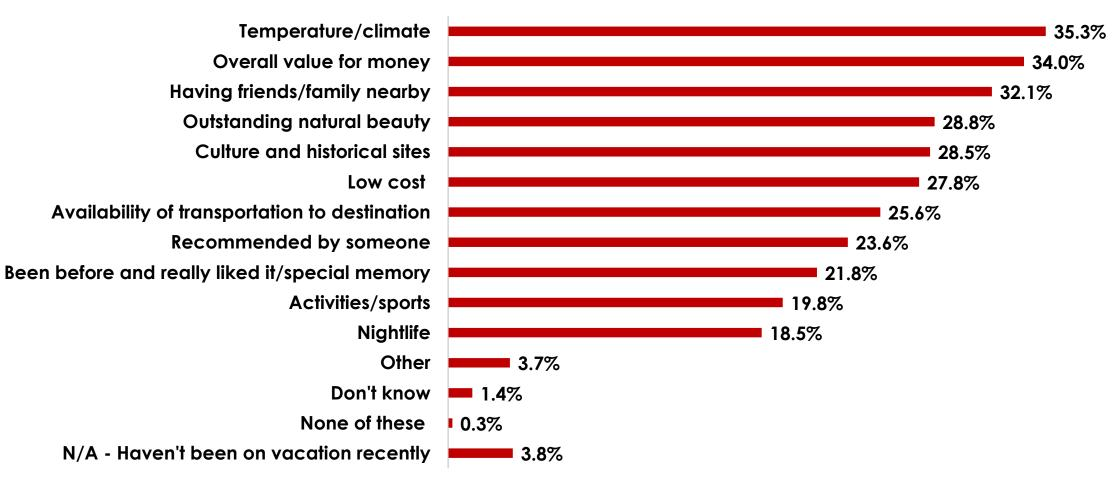






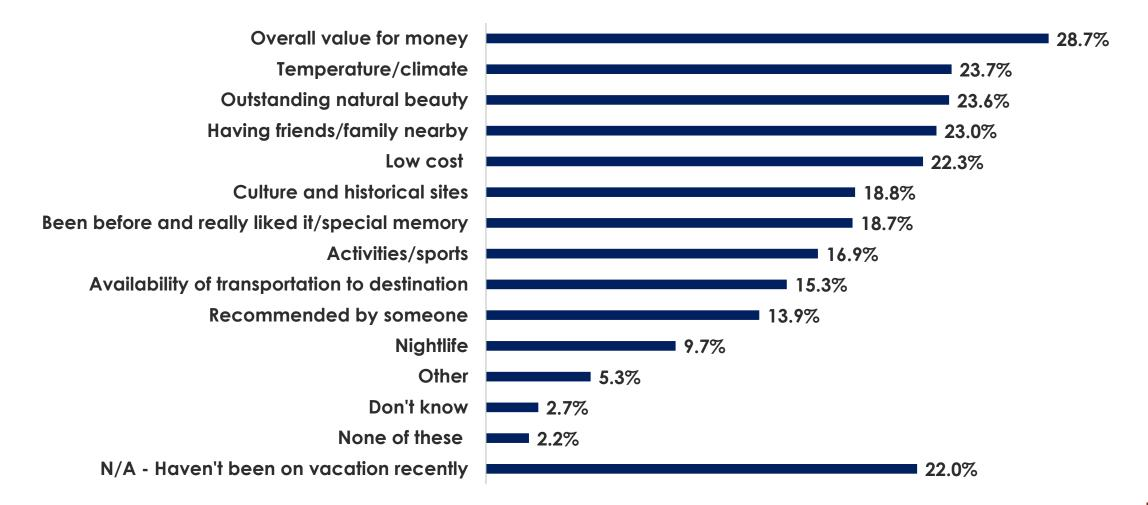




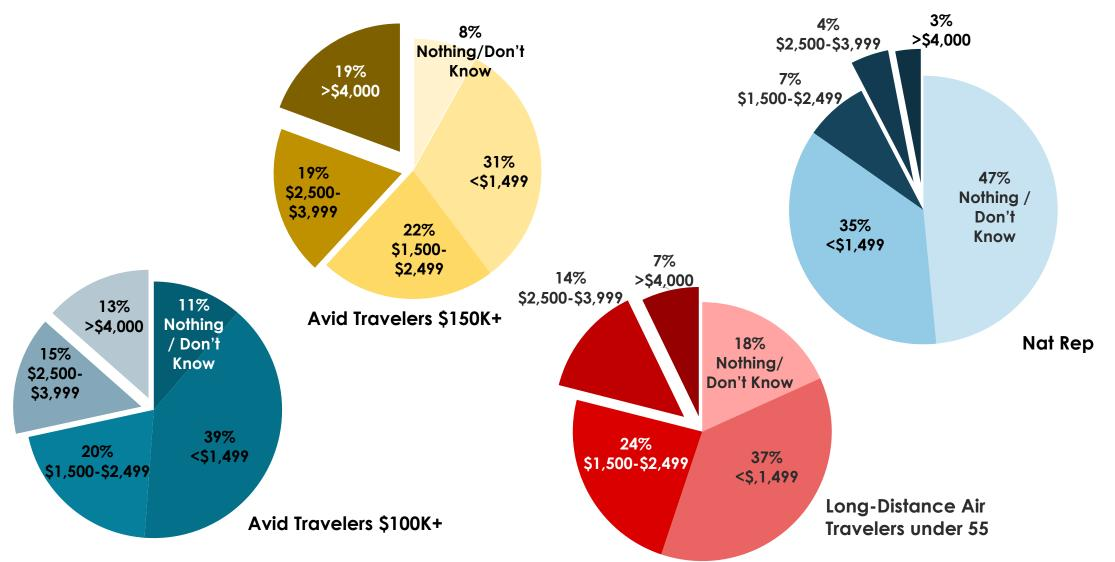




Nat Rep



Most recent leisure trip - total spend



Based on Hawai'i Tourism Authority data, the average U.S. per person per trip spend for 2019 was \$1,693.32.

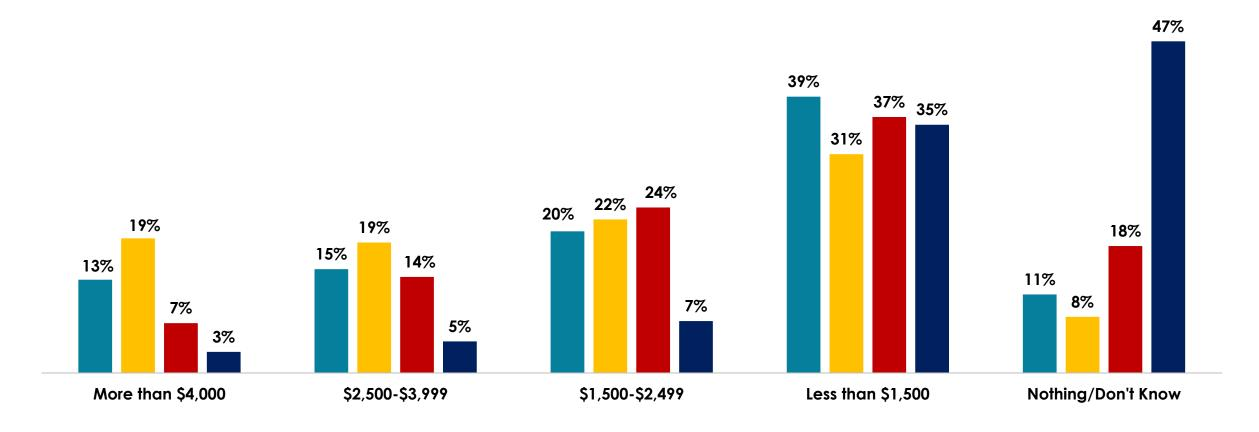


Most recent leisure trip - total spend

Avid Traveler \$100K+ Av

Avid Traveler \$150K+

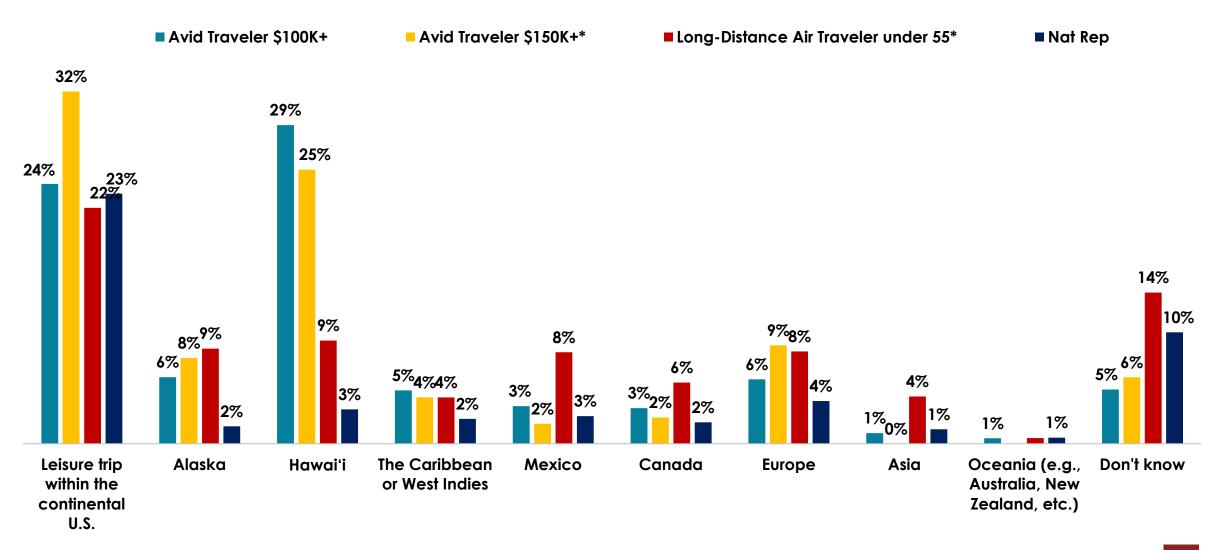
+ Long-Distance Air Traveler under 55



Nat Rep

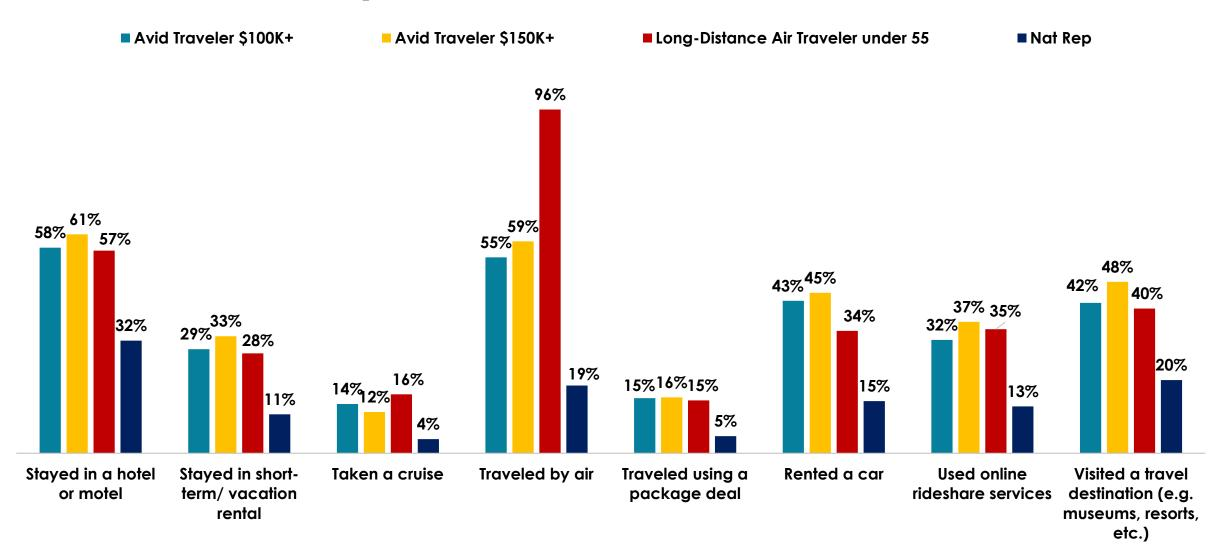


Leisure trip - next destination





Leisure trip - activities in last 12 months





Travel Mindset

Avid Traveler \$100K+

Avid Traveler \$150K+

■ Long-Distance Air Traveler under 55 ■ Nat Rep



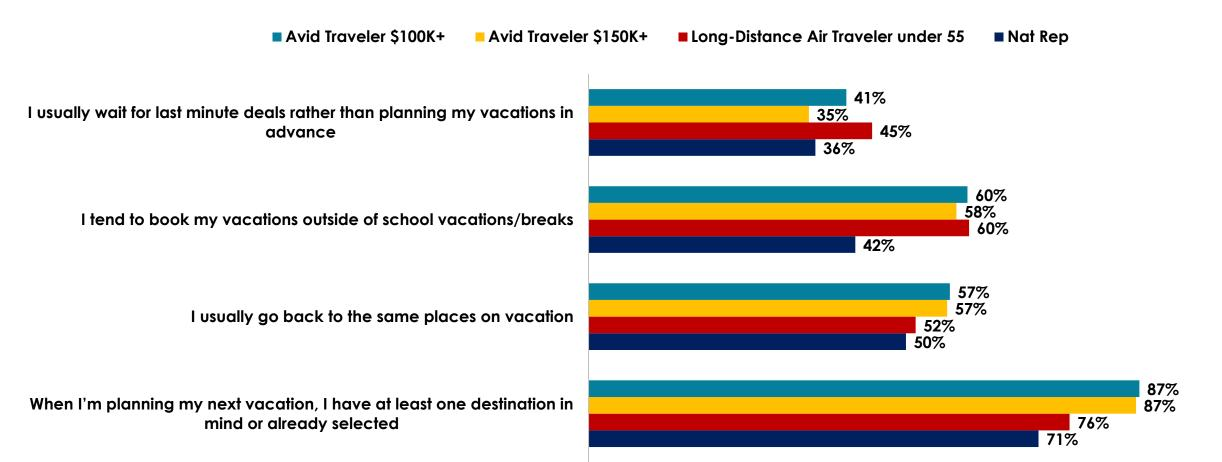


Travel Activities





Booking & Spending Attitudes





Booking & Spending Attitudes

