## TRAVEL AGENCY BOOKING TRENDS

FEBRUARY 14, 2022





### Global Agency Pro

- HTA subscribes to Global Agency Pro, an online travel distribution system consisting of Travel Agency data.
- Global Agency Pro provides access to over 90% of the world's Travel Agency airline transactions.
- The database consists of five years of historical ticketing data and one year of advance purchase data.
- The information is updated daily with a recency of two days prior to current date.





### Global Agency Pro Index

#### Bookings

 Net sum of the number of visitors (i.e., excluding Hawai'i residents and inter-island travelers) from Sales transactions counted, including Exchanges and Refunds.

#### Booking Date

 The date on which the ticket was purchased by the passenger. Also known as the Sales Date.

#### Travel Date

The date on which travel is expected to take place.

### Point of Origin Country

The country which contains the airport at which the ticket started.

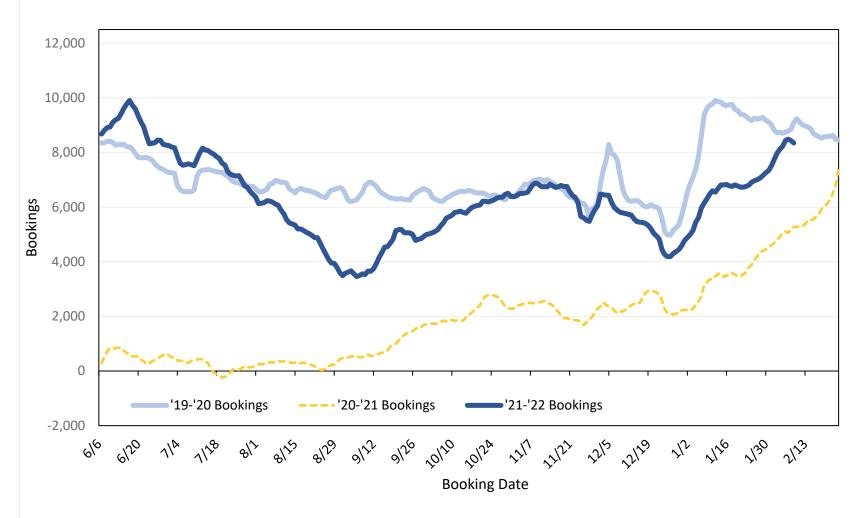
### Travel Agency

Travel Agency associated with the ticket is doing business (DBA).





# Travel Agency Bookings to Hawaii for Future Arrivals\* Based on a 7-day Moving Average as of February 12, 2022 U.S.



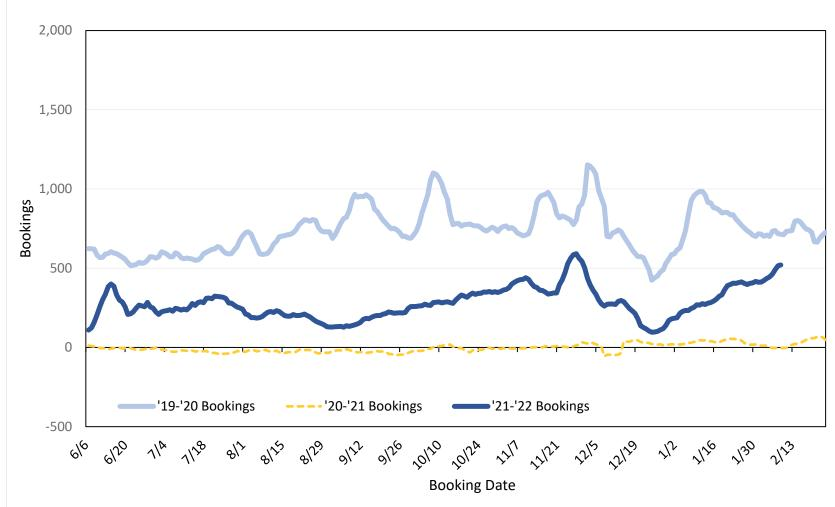
Update: Feb 12, 2022





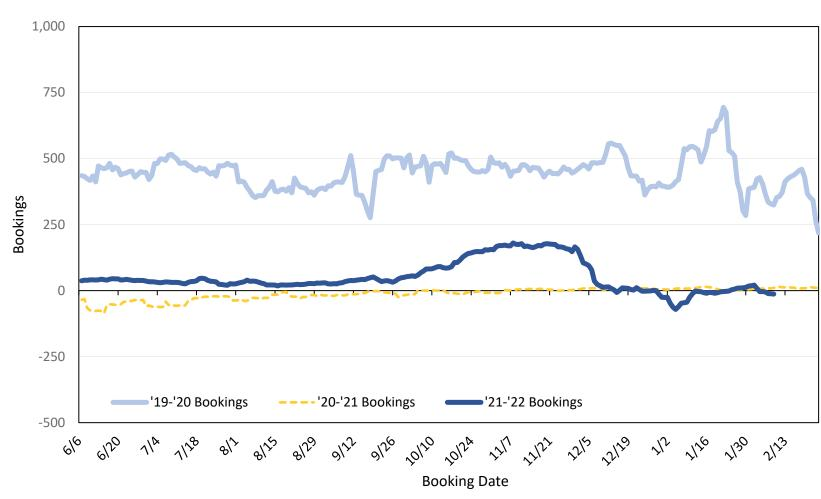
Update: Feb 12, 2022

# Travel Agency Bookings to Hawaii for Future Arrivals\* Based on a 7-day Moving Average as of February 12, 2022 Canada



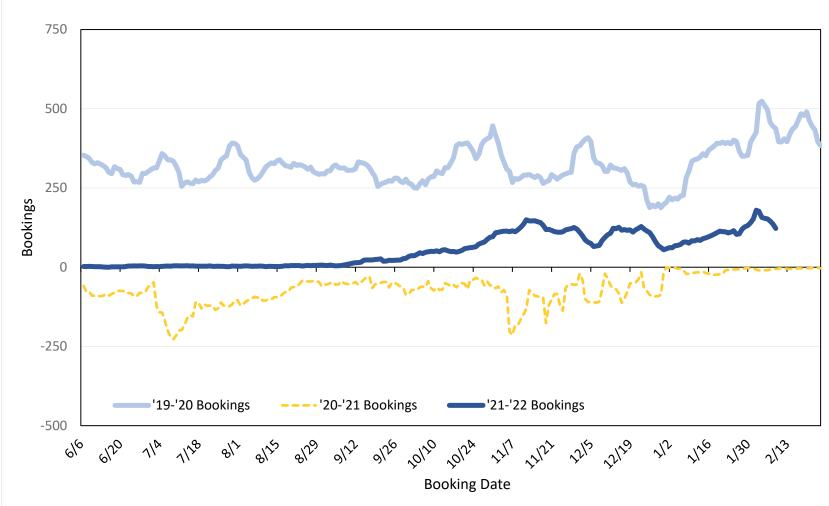
Update: Feb 12, 2022





Update: Feb 12, 2022

# Travel Agency Bookings to Hawaii for Future Arrivals\* Based on a 7-day Moving Average as of February 12, 2022 Australia



Update: Feb 12, 2022