YouGov Destination Index Trends Responsible Travelers Segment

April 11, 2022





YouGov Syndicated Survey

- HTA subscribes to YouGov's Brand Index and Profiles databases for the U.S., Japan, and Canada
- YouGov has a global consumer panel with over 11 million participants in 55 countries who take over 20 million surveys each year
- 10,000 consumers are surveyed each day
- HTA receives access to new data each week
- YouGov has daily brand tracking metrics media-focused, brand health, purchase/intent, consumer status
- Responsible Traveler Segment
 - Respondents who self-identify as responsible travelers (i.e., wellness focused, environmental impact, culturally minded)

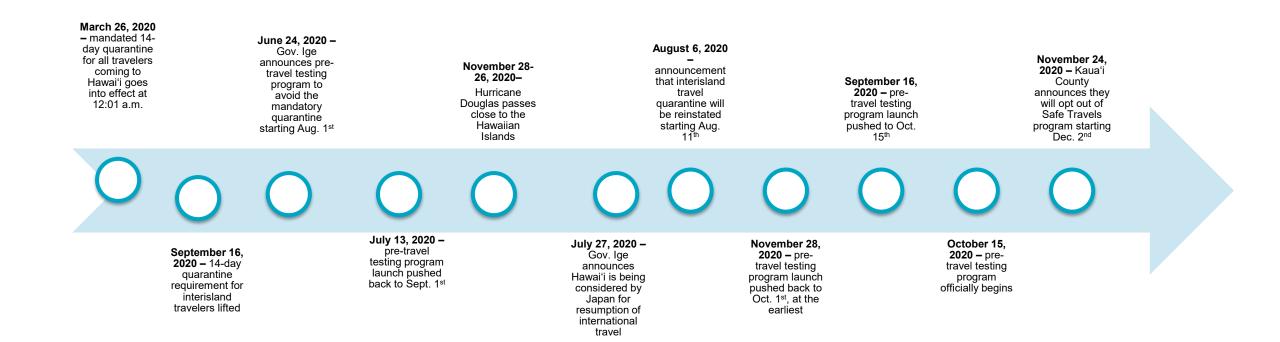


Destination Index

- Metrics
 - Buzz
 - Net % of people that heard something positive about the brand in past two weeks minus % of people heard something negative about brand in past two weeks
 - Recommend
 - Net % would recommend to others minus % would tell to avoid
 - Word of Mouth Exposure
 - Yes% talked with someone about the brand (in-person, online or through social media)
 - Consideration
 - Yes% would consider purchasing a brand when next in market
 - Purchase Intent
 - Yes % most likely to visit the brand in question, of all brands considered



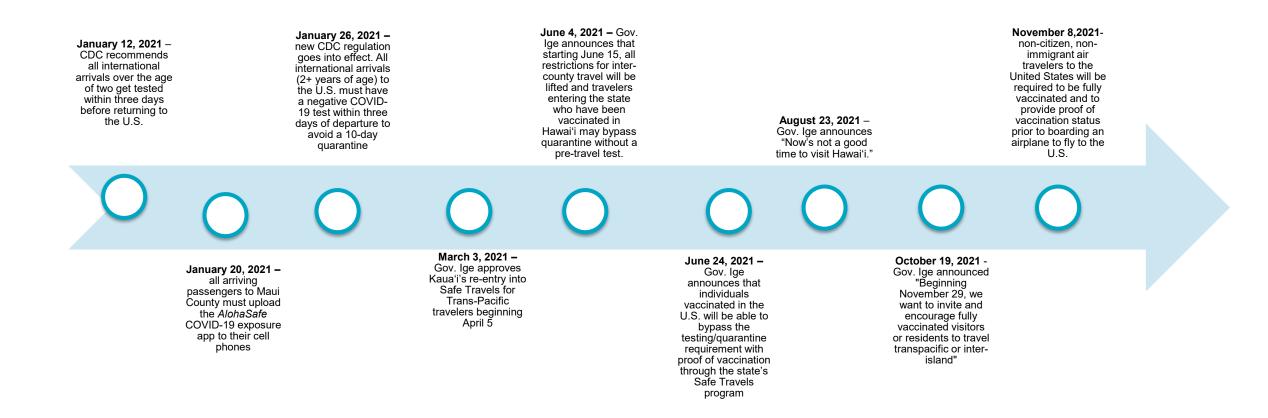
2020 Significant Dates







2021 Significant Dates







2022 Significant Dates

March 1, 2022 – Governor Ige announces Safe Travels Program ends on March 25, 2022

0





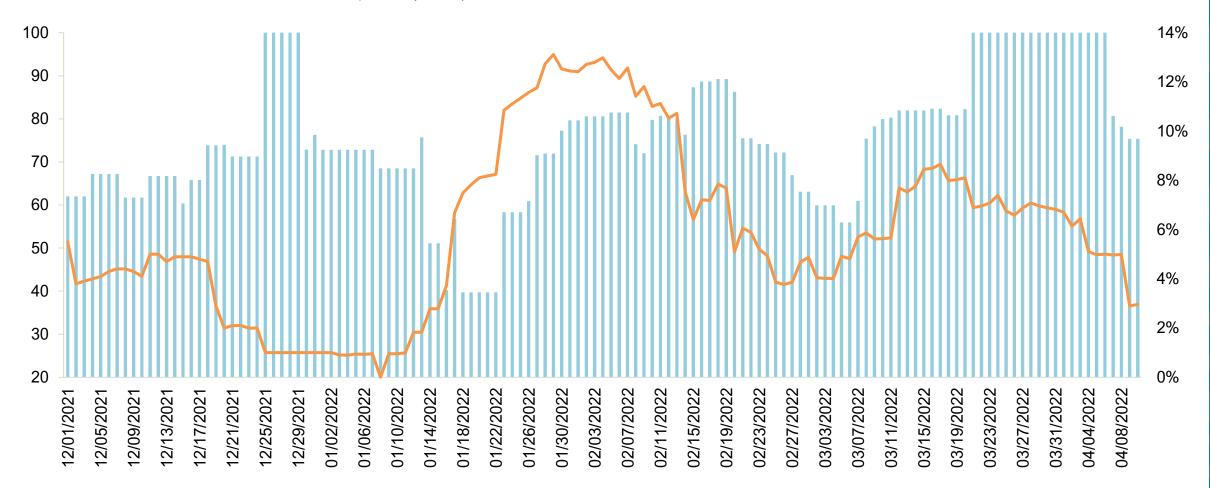
U.S. Destination Index Trends Responsible Travelers Segment O'ahu





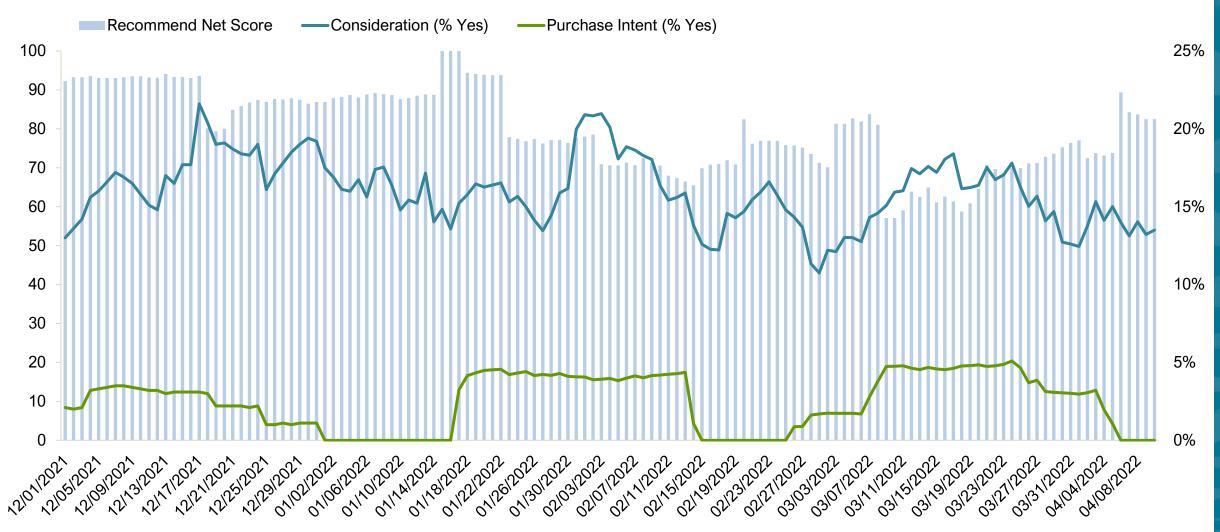
O'ahu – Buzz Net Score and Word of Mouth Exposure (% Yes) U.S. Four-Week Moving Average

Buzz Net Score — Word of Mouth Exposure (% Yes)



Buzz Question: (Net) Over the PAST TWO WEEKS, which of the following destinations have you heard something POSITIVE about (whether in the news, through advertising, or talking to friends and family)? / Now which of the following have you heard something NEGATIVE about over the PAST TWO WEEKS?

O'ahu – Recommend Net Score, Consideration (% Yes), Purchase Intent (% Yes) U.S. Four-Week Moving Average



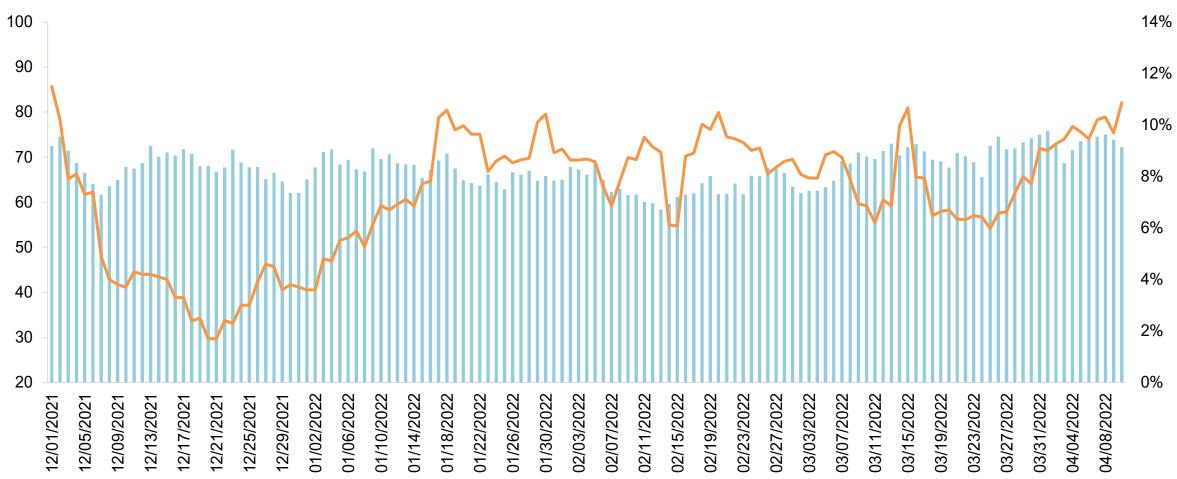
U.S. Destination Index Trends Responsible Travelers Segment Maui





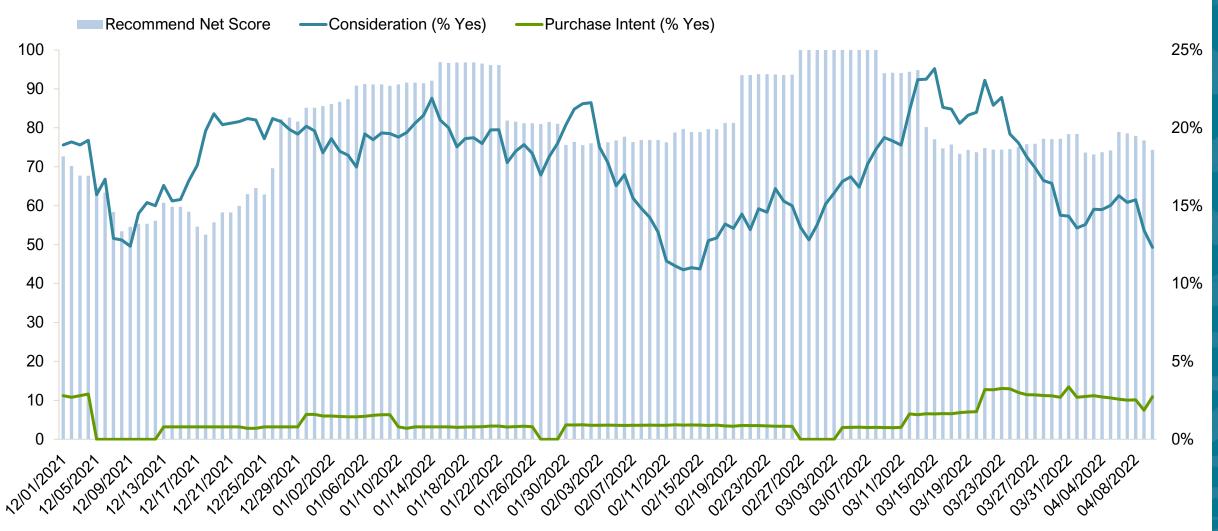
Maui – Buzz Net Score and Word of Mouth Exposure (% Yes) U.S. Four-Week Moving Average

Buzz Net Score — Word of Mouth Exposure (% Yes)



Buzz Question: (Net) Over the PAST TWO WEEKS, which of the following destinations have you heard something POSITIVE about (whether in the news, through advertising, or talking to friends and family)? / Now which of the following have you heard something NEGATIVE about over the PAST TWO WEEKS?

Maui – Recommend Net Score, Consideration (% Yes), Purchase Intent (% Yes) U.S. Four-Week Moving Average

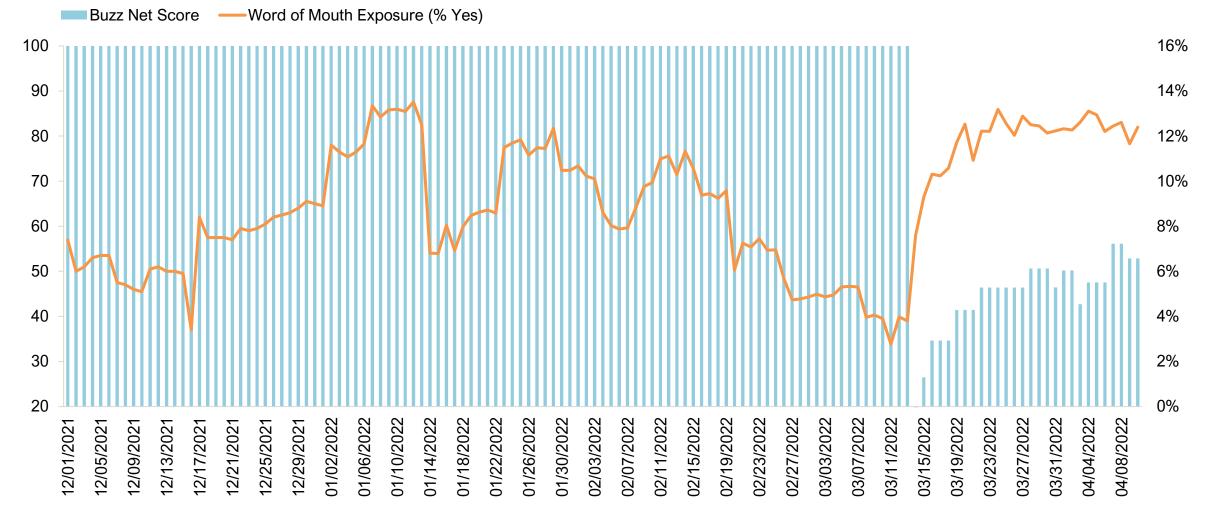


U.S. Destination Index Trends Responsible Travelers Segment Kaua'i



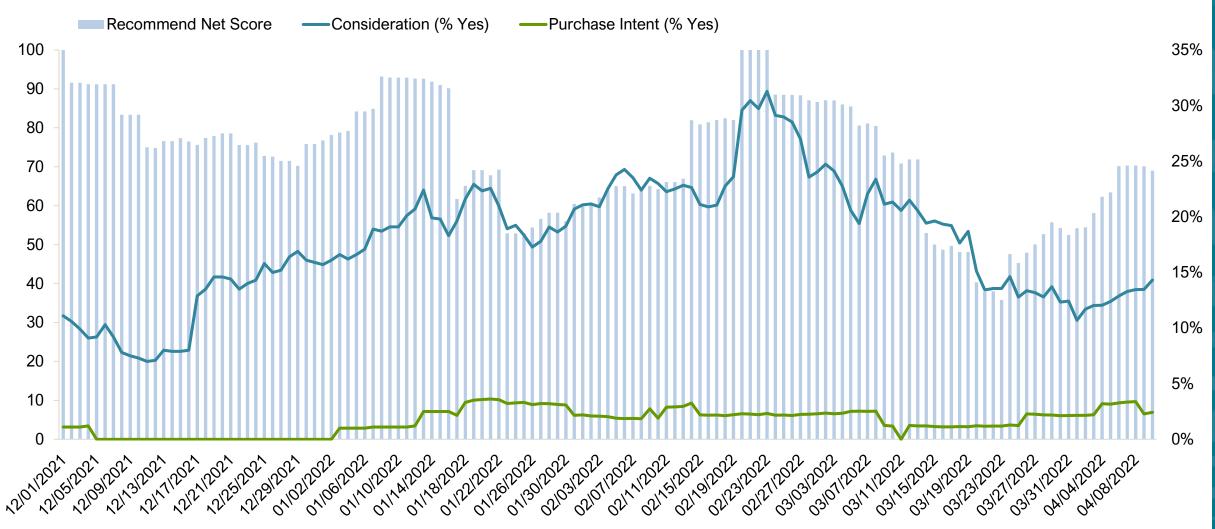


Kaua'i – Buzz Net Score and Word of Mouth Exposure (% Yes) U.S. Four-Week Moving Average



Buzz Question: (Net) Over the PAST TWO WEEKS, which of the following destinations have you heard something POSITIVE about (whether in the news, through advertising, or talking to friends and family)? / Now which of the following have you heard something NEGATIVE about over the PAST TWO WEEKS?

Kaua'i – Recommend Net Score, Consideration (% Yes), Purchase Intent (% Yes) U.S. Four-Week Moving Average

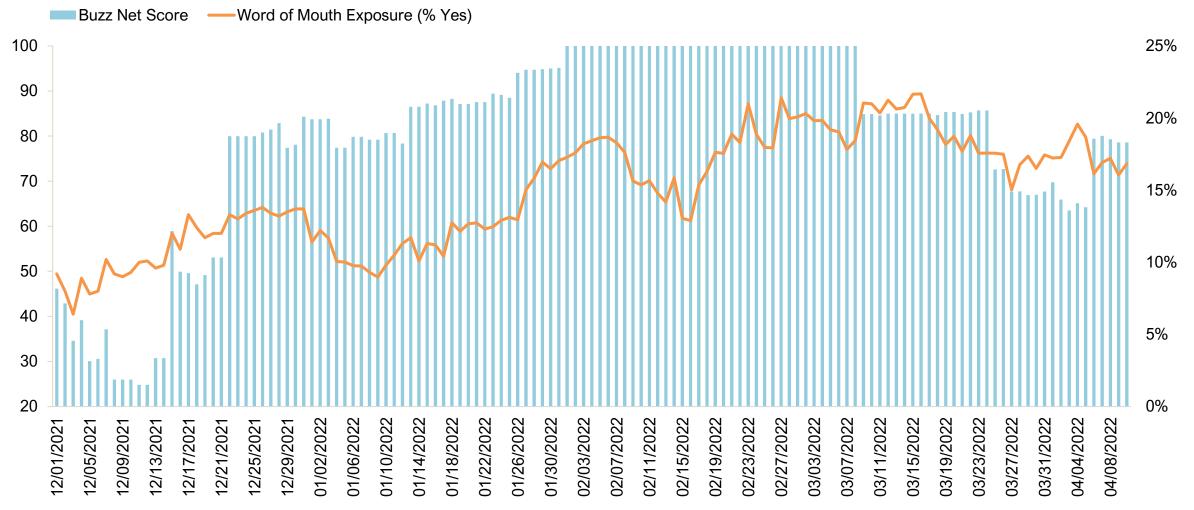


U.S. Destination Index Trends Responsible Travelers Segment Island of Hawai'i





Island of Hawai'i – Buzz Net Score and Word of Mouth Exposure (% Yes) U.S. Four-Week Moving Average



Buzz Question: (Net) Over the PAST TWO WEEKS, which of the following destinations have you heard something POSITIVE about (whether in the news, through advertising, or talking to friends and family)? / Now which of the following have you heard something NEGATIVE about over the PAST TWO WEEKS?

Island of Hawai'i – Recommend Net Score, Consideration (% Yes), Purchase Intent (% Yes) U.S. Four-Week Moving Average

